START 02-02-83 END 14-02-83

# SECRET

(Circulate under cover and notify REGISTRY of movement)





BUDGET BRIEFING 1983

D.D 25 years NAgig 15/7/94

CO

CLOSED

CONTINUED ON:-



(oin Strate

FROM: M E CORCORAN 2 FEBRUARY 1983

1

2. CHANCELLOR

## CABINET ON 3 FEBRUARY: BUDGET REPRESENTATIONS FROM COLLEAGUES

You might like to have by you for tomorrow's meeting of Cabinet the Budget representations which you have received from colleagues. I attach copies of these, with an index, as well as the letters you have received from the CBI and the Bank.

If any points arise on them you might like to say that you are considering all the 2. representations which colleagues have made.

M E CORCORAN

## BUDGET REPRESENTATIONS FROM COLLEAGUES

## INDEX

FLAG		letter of
А	Mr Jenkin Mr Jenkin Mr Jenkin Mr Jenkin	6 December 12 January 27 January ? January
В	Mr Lawson	10 January
С	Lord Cockfield Lord Cockfield	29 October 12 January
D	Mr Howell	? January
E	Mr Prior	17 January
F	Earl Ferrers	21 January
G	Mr Younger Lord Mansfield	26 January 12 January
Н	Mr Stanley Mr Heseltine Lord Bellwin	12 October 6 January 18 January
I	CBI Bank of England	25 January 13 January





cc:
PS/CST
PS/FST
Sir D Wass
Sir A Rawlinson
Mr Kemp
Mr Monger

Treasury Chambers, Parliament Street, SWIP 3AG 01-233 3000

2 February 1983

Mrs Carole Souter
Private Secretary to the
Secretary of State for Social Services

Dear Cerole,

#### DHSS BUDGET REPRESENTATIONS

I spoke to your office last week, enquiring when your Secretary of State intended to send the Chancellor his proposals for this year's Budget and explaining that we should need them early this week if they were to be taken into account before Treasury Ministers reached final decisions. We are now rapidly approaching our deadlines and we need your representations very urgently indeed. Could you let us have them as soon as possible, even if you need to come back to us again on some of the detail?

yes Lucies, Margarer O'horre

MISS M O'MARA
Private Secretary

Dopia

Let absume you're lappy to be the Me deather by hiday, you'll lave discussed all the Vindustrial packages on Along, you'll see that CST a MIST (R) Viconneed no quick decision

mom 14/2



FROM: MISS M O'MARA DATE: 11 February 1983

PS/Chief Secretary

cc PS/Chief Secretary
PS/Financial Secretary
Mr Middleton
Mr Kemp
Mr Lovell
Mr Moore
PS/IR

Mr Battishill - IR

MR BAILEY

## MEETING WITH SECRETARY OF STATE FOR INDUSTRY: BUDGET REPRESENTATIONS

The Secretary of State for Industry has asked to see the Chancellor to discuss his Budget representations and in the Chancellor's absence, we have fixed a meeting provisionally for Friday 18 February at 11.30 a.m.

- 2. The Department of Industry tell me that Mr Jenkin would like the discussion to cover the Government's general macro-economic stance, the NIS and measures to encourage innovation, enterprise and assistence to small firms. In addition, I understand that the Secretary of State would like an urgent word about the issues raised by Alvey and is concerned that the discussion we have arranged in the Health of Industry Group for I March would be too late. I understand that his officials will be contacting Mr Lovell about timing and should be grateful if he could let me know what is decided.
  - 3. Could briefing reach this office by 6.00 p.m. on Thursday 16 February please?

Mom MISS M O'MARA

From: B H POTTER

Date: 14 February 1983

MR BAILEY

cc Mr Lovell
Mr Chivers
Mr Gordon
Mr Halligan
Miss Young

## HEALTH OF INDUSTRY GROUP MEETING

We agreed last week that a meeting of the Health of Industry group should be arranged before the Budget to consider:

- (i) the Alvey report on advanced information technology;
- (ii) the car industry.
- 2. We have fixed the meeting for 5.45 pm on 1 March. This is the earliest date when all the necessary participants can be present. I have spoken to Mr Lovell who confirmed that this date was acceptable.
- 3. A paper by DOI officials, with a covering letter from Mr Jenkin, on the Alvey report is expected later this week. This had been intended to provide the basis for a bilateral discussion with the Chancellor. But providing IA2 are satisfied with its content, the paper can serve as the basis for the HIG discussion; there is, however, time to seek changes in the paper if necessary.
- 4. The paper on the car industry has of course already been prepared.
- 5. Perhaps Mr Halligan could let me have copies of the papers on both items when they are ready. I will arrange briefing in due course.

BARRY H POTTER
IA3 Division

W. Al

5.45 thru The car would the avery part + March Room Date Date Date 28) Date 3 Date 2 Date 2 Date Date Date 2 CONFIRMATION TEL. NO. Date and Time & EXTN. 2-45 X 4 tol 5.45 Andrew X 276p X 4-30 2590 11-31 2488 4 Lynn 5.18 430 1572 1460 2188 IST MUSIC 





pup

## NOTE OF A MEETING ON WEDNESDAY 16 FEBRUARY, 1983 AT 4.30PM IN THE CHANCELLOR'S ROOM HM TREASURY

Present:

Chancellor of the Exchequer (in the chair)

Chief Secretary

Financial Secretary

Minister of State (C)

Minister of State (R)

Sir Anthony Rawlinson

Mr Middleton

Mr Kemp

Mr Monger

Mr Moore

Ms Seammen

Mr Robson

Mr Kerr

Mr French

Mr O'Leary)

Mr Fawcett) Inland Revenue

Mr Spence )

## THE CARING PACKAGE

The meeting had before it the Chief Secretary's minute of 14 February 1983.

- 2. The following decisions were taken:
  - (i) It was agreed that the widow's bereavement allowance should be extended into the year after her husband's death. This would help with the problem that under the present 'system many widows got no benefit at all from the widow's bereavement allowance.
  - (ii) It was agreed that there should be a real increase in mobility allowance as proposed by the Chief Secretary.
  - (iii) It was agreed that there should be a real increase in the theraputic earnings limit as proposed in the Chief Secretary's minute.

/The Financial Secr



The <u>Financial Secretary</u> was concerned about the limit on earnings of wives of disabled pensioners. The <u>Chancellor</u> asked for a note on this.

- (iv) The abolition of the £25,000 ceiling for CTT exemption on gifts to charities had already been agreed at the meeting on the capital taxes.
- (v) It was agreed to increase the ceiling for higher rate relief from £3,000 to £5,000 on deeds of covenant for the grade.
- (vi) The new war pensioners mobility supplement
   was agreed.
- (vii) It was agreed to increase the supplementary benefit capital disregards as proposed in the Chief Secretary's minute.
- (viii) It was noted that the Inland Revenue saw objections in principle to tax relief for staff seconded by companies to voluntary bodies, but the Chief Secretary thought that the benefit of this move would be disproportionately high in relation to its cost. It was agreed.
  - (ix) Some concern was expressed about the number of additional staff required in allowing invalidity pensioners to receive the long term rate of supplementary benefit.

    Ms Seammen pointed out that the DHSS had agreed that the whole of the caring package as proposed would only have a net staff cost of 10.

    Mr Monger pointed out that the DHSS would /meet the cost of this



meet the cost of this item from savings from housing benefit. Mr Kemp thought there might be a problem vis a vis the long term unemployed but the Chief Secretary thought it would be perfectly defensible. This measure was agreed.

- (x) The Chancellor expressed concern about item 10, a real increase in housing benefit children's needs allowance. He thought this sort of measure tended to exacerbate the problem vis à vis child benefit. Mr Monger pointed out that this would be met out of housing benefit savings. The Chief Secretary proposed an alternative of offering items 11 and 12. The Chancellor did not favour item 12 the extension of war widow's pension to widows of all pensioners with 100% disablement. He thought it was over complicated. He would leave the final decisions on items 10 and 11 until his meeting with the Secretary of State for Social Services.
- 3. The <u>Chancellor</u> stressed that all the above decisions were conditional on the decision on the uprating adjustment.
- 4. The <u>Chancellor</u> agreed the strategy on announcements put forward in the Chief Secretary's minute. He thought there was a case for no DHSS announcement on upratings because any such announcement would be conditional on the passage of the Adjustment Bill. The <u>Minister of State (C)</u> pointed out that once the caring package had been announced it would be very difficult to withdraw it even if the Adjustment Bill ran into problems in the House of Commons, which is a not unlikely scenario. The FST agreed. The <u>Chancellor</u> said this was another point he would wish to discuss with Mr Fowler.



5. There was a brief discussion on the earnings rule. The <a href="Chancellor">Chancellor</a> thought it would be useful to have a note, which could be used with Mr Fowler. He noted that the proponents of the earnings rule tended to argue that its abolition would have no net cost.

JICR

JILL RUTTER 17 February 1983

Distribution
Those present
Sir Douglas Wass
Mr Wilding
Mr Cassell
Mr Mountfield

PRINCIPAL PRIVATE SECRETARY

FROM: E P KEMP 3 February 1983

cc PS/Chief Secretary

CABINET TODAY

One last note about Cabinet today.

- 2. By way of briefing we have let you have some notes on specific points that might come up (Mr Norgrove's minute of 1 February) and a speaking note which went forward with that; a note on suggestions that might arise about "more give away in the Budget" following publication of the Public Expenditure White Paper (my minute of yesterday); copies of representations etc from other colleagues (Mr Corcoran's minute of yesterday) and a note on the handling of individual proposals that might be put forward, suggested by the idea that Mr Tebbit might raise TSTWCS (my minute of yesterday evening).
- 3. I have not presumed to try to set out any kind of "line to take", as one might normally do, given the Chancellor's familiarity with the subject and the nature of this particular exercise - essentially consultative. The one point he will have in his mind, of course, is the need to steer the right course between on the one hand giving his colleagues a sufficiently satisfying discussion of the prospects for the Budget that they do not feel they should press for another collective discussion nearer the time; and on the other hand avoiding any firm decisions or even "guidance" of a relatively binding nature which might foreclose his freedom of action or become difficult to manage if things change substantially between now and the Budget (as of course they may - for instance oil prices). This sort of thought was set out in paragraph 10 of his minute to the Prime Minister of 26 January, which he may like to have by him - copy attached for convenience. The sort of conclusion we would like to get from the Cabinet would be an "invitation to the Chancellor in framing his Budget to take note of the points made in discussion".
- 4. I take this opportunity of attaching a copy of the CPRS Budget representation of 26 January which I fear may have been omitted from Mr Corcoran's

#### SECRET

bundle of yesterday. The Chancellor (and his colleagues) will also have seen the lead story in today's Times - copy attached - reporting what is described as an emerging consensus that the world should be on the brink of recovery. There has not been time to look into this in detail but the Chancellor might find reference to it helpful, especially if there is also reference to today's poor unemployment figures and the TUC Budget representations, also appearing today. (The Chancellor has notes on these).

Color

E P KEMP

effection of a continuous part and the first believes the first of the continuous section in

## **CENTRAL DIVISION**

C. Mr Green
Mr Isaac
Mr Gracey
Mr Rogers
Mr Hall (Slr)
Mr D Moore (Tsy)
Mr P Kemp (Tsy)
Miss O'Mara (Tsy)
Mr Mace
Mr Marshall
Mr Lewis (Press
Officer)
Mr Kuczys
Miss Dyall
Mr Ridley

Mr Sims Mr Willmer Miss Hay

UNDER SECRETARIES, ASSISTANT SECRETARIES AND CHIEF STATISTICIANS IN POLICY, CENTRAL AND STATISTICS DIVISION

MR MARTIN )
MR REED ) Tsy
MR CORCORAN )

#### BUDGET AND FINANCE BILL CO-ORDINATION

- 1. This note describes how work on co-ordinating Revenue aspects of the Budget and Finance Bill will be divided within Central Division.
- 2. The arrangements will broadly be the same as last year. CD 1 (Mr Kuczys and Mr Willmer) will be responsible for co-ordinating Revenue comments on drafts of the Budget Speech and in addition to their current work on the Budget Starters List will take miscellaneous items such as the Budget Snapshot and the usual Economic Progress Report article. CD 2 (myself and Mr Sims) will co-ordinate Revenue contributions to the Budget Brief and (in liaison with the Press Office) will handle Budget and Finance Bill Press Releases. We shall also be responsible for circulating drafts of the Budget Resolutions and pre-publication prints of the Finance Bill, and for co-ordinating the Revenue contributions to Lobby Notes. Some detailed points on particular aspects of the procedures are below.

## DRAFT BUDGET SPEECH

3. Drafts of the Budget Speech will be circulated by Private Office. (Comments on the drafts should, however, go direct to Mr Kuczys.) We should be grateful if, as in other years, Treasury Central Unit could arrange for us to get 4 copies of each draft, addressed 2 to PS IR, 1 to Mr Painter and 1 to Mr Kuczys. There is inevitably some delay in copies reaching us from the Treasury, and the extra copies help us to offset this to some extent.

## No 5 CR

## BUDGET DAY PRESS RELEASES

4. Mr Corcoran may like to note that I will act as the Revenue point of contact with the Treasury.

## BUDGET RESOLUTIONS

5. Although CD 2 will be responsible for distributing these, in view of the very tight deadlines any comments should be made direct to Parliamentary Counsel.

## NOTES ON CLAUSES

6. Questions about Notes on Clauses should go to Mr Ridley in the Private Office.

MRS C B HUBBARD 4 February 1983

John has the origin From: P E MIDDLETON 4 February 1983

Chancellor of the Exchequer

cc Chief Secretary Financial Secretary Economic Secretary Minister of State (R) Sir Douglas Wass Mr Burns Mr Littler Mr Byatt Mr Unwin Mr Cassell Mr Evans Mr Kemp Mr Lavelle Mr Odling-Smee Mr Barber Mr Bottrill Mr Peretz Mr Riley Mr Horton Mr Powell Mr Ridley Mr Hall

## ECONOMIC EFFECTS OF LOWER OIL PRICES

I attach a paper by MP2 and EF2 Divisions on the effects, both on the world and UK economies, of a fall in the nominal world oil price to \$25 a barrel by the second quarter of this year. The paper has an introduction setting out the immediate prospects for oil prices.

- 2. The effects of lower oil prices on the UK economy will depend on the stance of monetary and fiscal policies not only abroad, but also in the UK. It is impossible to give more than broad orders of magnitudes about the effects. But, on the assumption that monetary growth remains unchanged at the rate assumed in the January forecast, the paper estimates that the effect would be to:
  - a. raise the level of output in the UK by about 4 per cent after about a year and by as much as 4 per cent after two years, compared with the January forecast;
  - b. reduce the rate of inflation by about ½ a point initially; subsequently, with the exchange rate lower and output higher, inflation is higher than in the forecast but not markedly so. And the price level is always below what it would otherwise have been at least over the period examined.

- c. reduce North Sea revenues by about £1½ billion in 1983-84 and to raise the PSBR by about £1½ billion.
- 3. Uncertain as they are, these results are not significantly different from those which were contained in the papers sent to you last March and May.
- 4. This is by way of an interim report. We are doing more work in conjunction with the Department of Energy, including a look at the effects on the energy markets and on the energy nationalised industries. We intend to examine the consequences of a larger drop in prices to \$20 a barrel. Because this would be likely to have proportionately greater implications for the world financial system than a \$25 a barrel case, we shall be seeking the Bank's advice. We would hope to complete the work in about two weeks.
- 5. This is an analytical note. It does not answer the question you raised earlier today about whether our presentation of the implications of a fall in the oil price is getting over, though it does confirm that our briefing has been on the right lines. One possibility would be to find an occasion to make a short speech on the subject possibly supported by the publication of some of these results.

F. & Clarker P E MIDDLETON

Enc

## THE ECONOMIC EFFECTS OF LOWER OIL PRICES

## INTRODUCTION

1. This note examines the economic consequences of the world price of oil falling from its end 1982 level of \$32.50 per barrel by the second quarter of this year. The effects of this scenario are considered in relation to what would happen if oil prices follow the profile adopted in the January forecast which assumes that the world oil price falls to just over \$30 by the second quarter. However, because there is a possibility that we may have to adopt a lower oil price profile in the Budget update than in the January forecast, Annex 1 shows some of the results of this paper converted into the form of a ready reckoner for a 10 per cent change in the world oil price.

## THE PROSPECTS FOR OIL PRICES

2. Last March we also submitted a note which examined a fall in the world oil price to \$25 per barrel. That paper argued that it was always expected that the 1979-80 oil price hike would lead to a period of glut and downward pressure on prices. However, the onset of the inevitable reaction was delayed by the effects of the Iran-Iraq war and by the fact that the oil companies under estimated the speed at which the demand for oil products was falling. However, the delay mainly served to intensify the strength of the reaction when it came. By last March prices of non-OPEC crudes were already falling sharply and the structure of OPEC prices was beginning to A sharp fall in the world price of oil seemed imminent in the 1982 MTFS projections we assumed that the average price of OPEC oil would fall to \$29 per barrel by the middle of 1982.

- In the event prices did not fall as predicted. OPEC met in Vienna and agreed a set of quotas which would limit their production to 17.5 million barrels per day (mbpd). This was sufficient to prevent a fall in the official world price of oil (that of Saudi Arabian light crude, the 'marker' crude) and the price of North Sea Nevertheless, the oil market remained weak. Oil recovered. Demand for industrial countries continued to fall and oil companies and consumers continued to run down stocks. A number of OPEC countries have been offering discounts which have enabled them to increase their production above the agreed quotas. As a result the average nominal OPEC price (as opposed to the official marker) fell by around \$1 per barrel during the last three quarters of 1982. However, because of a sharp rise in the effective exchange rate of the dollar the effective price of oil to consumers outside the USA actually rose.
- 4. OPEC now appears to face a much more serious crisis than the one it staved off last March (once again the delaying of an adjustment in the oil market makes the required size of the adjustment greater). The maintenance of high oil prices during 1982 and delayed recovery of the world economy has depressed oil demand. Moreover, an unexpectedly mild winter has left oil companies with more oil on their hands than they need and there are reports that oil consumers are reducing stocks by more than is normal for the time of year. Fears of a sharp fall in the price is also providing a powerful incentive to reduce stocks to a minimum.
- 5. By contrast the cohesion of OPEC is under considerable strain. Bickering and cheating over prices and quotas and the political dispute between Iran and the Arabs is making it difficult for OPEC either to sustain the Vienna agreement or replace it with another set of quotas. The OPEC meeting in Geneva on 23-24 January failed to agree on a new set of quotas to limit production to 17.5 mbpd. This has created the widespread expectation that official OPEC

prices (including the marker which remains at the £34 per barrel to which it was raised on 1 October 1981) must now fall. Participants in the oil market are now said to be holding off waiting for something to happen.

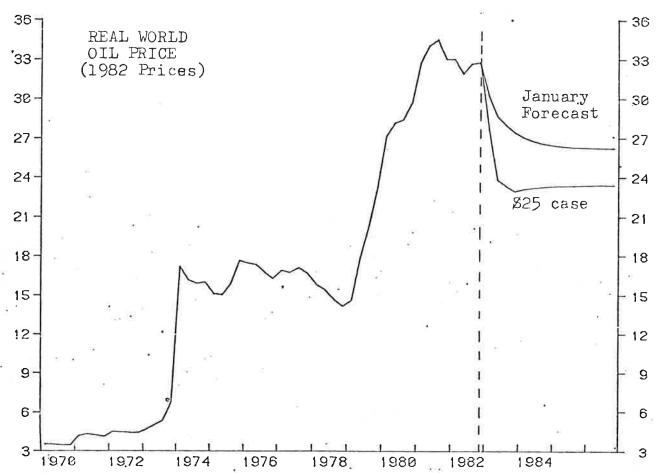
- 6. The problem facing OPEC is that in current market conditions if oil prices were allowed to find their own level they could fall a very long way indeed because supply and demand adjust only very slowly. Some commentators in the USA (where there has always been marked hostility to OPEC in certain quarters) have been quoting a world oil price as low as \$13 per barrel. Such a prediction must be seen in terms of the current very high value of the dollar; but, even allowing for this, it would still imply the reversal of the whole of the 1979-80 price hike in real terms. If the dollar fell, as we expect it will do, \$13 per barrel would leave real oil prices lower even than before 1973-74. In either case, we do not think that oil prices could remain as low as \$13 per barrel for very long though the possibility that the oil market may overshoot (as it did in 1979-80) cannot be discounted.
- In the last couple of days, there have been rumours that Saudi Arabia and its Gulf Allies would be prepared to defend a marker price of \$30 per barrel. If they attempted to do this by themselves without the assistance of the rest of OPEC they may have to restrict themselves to very low levels of output indeed. Saudi output will fall to very low levels anyway unless they reduce their prices relative to those of most other oil producers. If the Saudis cut their prices fear of a free fall may then drive most of the OPEC producers to co-operate in defending the oil price albeit at a lower level than However, defending a lower level of oil prices will be obtains now. One major oil company told us two days ago that no easy task. total OPEC oil production of not more than 16 mbpd (compared with willing production of 26 mbpd) may be required to stabilise the market in current circumstances.

- 8. On balance we think that OPEC, or a sufficient part of it, will succeed in stabilising the oil price at some lower level. In the January forecast we assumed that the marker bottomed out at \$31 per barrel and the average OPEC price at a little above \$30 per barrel—implying the persistence of some discounting. In this note we consider the case where both the marker price and the average price of OPEC oil falls to \$25 per barrel and discounting is eliminated.
- 9. Table 1 below shows both the January forecast of oil price and the \$25 oil price case in both current and 1982 prices:-

	World Oil Price in Current US Ø			World Oil Price in Constant 1982 US &		
	January Forecast	\$25 Veriant	% Change	January Forecast	\$25 Variant	% Change
1982	32.6	32.6		32.6	32.6	-
1983 Q1	31.4	28.7	-8.6	30.3	27.7	-8.4
Q2	30.2	25.0	-17.2	28.7	23.8	-16.9
· Q3	30.2	25.0	-17.2	28.0	23.3	-16.6
Q4	30.2	25.0	-17.2	27.5	22.9	-16.5
1984	31.8	27.3	-14.3	26.8	23.2	-13.4
1985	34.9	30.6	<del>-</del> 12.3	26.4	23.4	-11.4
1986	37.0	32.7	-11.7	26.2	23.4	-10.9

In both cases the nominal oil price remains unchanged throughout the last three quarters of 1982. In the \$25 case it is assumed that thereafter OPEC succeed in maintaining the oil price in real terms. In the January forecast OPEC was only assumed to achieve full indexation in 1985 when discounting had been eliminated. This difference in assumption explains why some of the difference in nominal prices between the two cases is eliminated during 1984. In real terms the two cases move even closer together because the general price level is lower in the \$25 per barrel case.

10. The graph below shows the course of real oil prices since 1970. In terms of 1982 values the price of oil rose from just over \$4 per barrel in 1972 to just over \$15 per barrel in 1974. In then remained at around this level until 1979 when it soared to reach over \$34 per barrel by 1981. The \$25 case examined in this note has it returning to \$23 $\frac{1}{2}$  per barrel by 1986, thus reversing over half of the 1979-80 price hike.



Although the reduction in the world oil price assumed in this note is fairly sharp, it results in an early return to stability in the world oil market. In practice a fall in world oil prices could be much more messy than this. The oil price could fall in fits and starts over an extended period with several bouts of turmoil in the world oil market. The latter could well spill over into financial For the world economy this could add to the adjustment costs of moving to a lower level of oil prices. For the UK it could mean that sterling would be subject to periods of uncertainty and It might also mean that for short periods, the fall in North Sea oil prices may overshoot the fall in the average world price of oil. We do not think that any overshoot could persist for very long, but while it lasted the effects of falling oil prices on the UK would be less favourable than set out in this note.

#### THE EFFECT ON THE WORLD ECONOMY

- 12. The two large oil price increases of the 70s, 1973 and 1979, were major causes of the ensuing recessions and may have helped to lower the long term growth trend in the OECD economies. It would be a mistake, however, to blame those recessions entirely on the oil price rises because previous rapid growth and rising inflation, particularly in 1973, would in any case have brought about a cyclical down turn, at least to the extent that growth would have slowed. An estimate of the impact of the oil price hikes provides some helpful indications of the likely consequences of a fall in oil prices, though it is by no means true that the latter would simply undo the effects of the former. However, making such estimates is a hazardous business requiring the use of imperfect tools of economic analysis to rewrite the last ten years of world economic history.
- When the oil price rises there are two main initial macro-World prices rise and income is transferred economic effects. to oil exporters from oil importing countries, both in OECD and The bulk of/impact falls on OECD countries. the developing world. Within ŒO the increase in oil prices stimulates inflation which reduces real income, erodes financial wealth, and reduces spending. At the same time, Governments take restrictive measures to contain the increase in inflation. The transfer of income shows up first as a current account imbalance - the OECD runs a deficit and OPEC a surplus - but these imbalances are gradually removed as the OECD begins to export more goods (mainly manufactures) and import less oil, while OPEC exports less oil and imports more manufactures. Resources in the OECD countries are shifted into the balance of payments to counteract the adverse effect on their terms of trade of the oil price rise.
- 14. So, in the short term, there are three effects on activity in OECD countries the downward impact from lower real income and wealth, deflationary policy by governments and a growing expansionary impact from higher foreign demand. In the longer term,

 $\times$ 

there may be some small permanent loss in OECD output to the extent that technical change and its embodiment in the capital stock is dependent on the rate of growth, which will have been slower in the intervening period. The net result is an initial fall in OECD activity, which is magnified by the normal operation of economic multipliers but then is gradually reduced over time. Total world activity will also be lower, partly because of the reduction in OECD and non-oil LDS activity and partly because OPEC oil production will itself have to be held down to maintain the World trade is likely to decline, particularly in higher price. the short term, but within the total, more manufactures and less oil will be traded and more goods will be bought by oil producers, a particularly important market for the United Kingdom. world trade as a whole may fall, therefore, the effect on UK weighted world trade in manufactures is unclear.

- 15. The rise in the price of oil between early 1979 and 1981, together with the consequent increase in inflation and the deflationary policy in response to that inflation is thought to have reduced OECD GNP by as much as 6 per cent.
- A fall in oil prices should therefore be beneficial to the OECD, and, indeed it is. Unfortunately, however, a price fall is not as beneficial as a price rise is harmful. This is because both involve adjustment costs arising from the dislocation they cause to the world economy. This is mainly because when a large shift in income occurs, those who are made worse off, tend to adjust their spending more quickly than those who are made better off. redistribution of income, together with the change in relative prices, drop in the demand for their products find themselves with excess capacity which may have to be scrapped before the end of what would otherwise have been its useful life. Those industries enjoying an increase in demand need to invest in additional capacity. of this kind when they happen gradually are the very stuff of economic growth. When they happen suddenly, because of a sharp rise or fall in oil prices, they involve a waste of resources

through unemployment of both labour and capital and through premature scrapping of capital capacity. Additional adjustment costs may arise because of the changes which sharp oil price rises or falls may require in financial markets. However, because these markets can adjust very rapidly the costs involved may not vary significantly providing always that a financial 'crisis' can be avoided.

- 17. However, apart from these adjustment costs, the effects of an oil price reduction will be more or less the exact opposite of an oil price rise. Income will be transferred to oil importers from oil exporters and world inflation will fall.
- In assessing the effect of an oil price rise on the world 18. economy, we have had to make a number of assumptions. we have assumed that other energy prices fall in response to the reduction in oil prices. Secondly, we assume that OECD governments adopt reflationary measures in response to a reduction in prices just as they adopted deflationary measures in response to an increase. This, together with income and wealth effects and multipliers, is assumed to keep the growth of nominal GDP virtually unchanged. However, more of the growth in nominal GDP is reflected in higher output and less in higher prices. Third, we assume that the initial fall in inflation causes a further fall in earnings growth. is some evidence that earnings growth has become less responsive to changes in inflation caused by oil price changes as the knowledge that these involve transfers of income between countries has spread. Thus, it is possible that this assumption also leads us to slightly overstate the benefits to inflation of an oil price reduction). Fourth, that the transfer of income does not cause any serious disrumption in international financial markets.
- 19. The Table over shows the impact of the oil price fall on the OECD economies. We think that GNP this year would be raised by a little less than half a per cent and, next year, by a bit more than three-quarters of a per cent. This would raise OECD growth this year to around 14 per cent and 1984 growth to 34 per cent.

No No

Inflation this year would be below 5 per cent, helped by the exaggerated effect of US interest rates on the consumer price index, and would only rise to 5½ per cent in 1984.

#### Percentage change from Winter Forecast

7.5	~	<del></del>	•
ייסר איי	Seven	LICOTIC	ami es
1100			

	GNP	Consumer Price Inflation	Total OECD Imports		
1983	+0.5	-0.4	+0.7		
1984	+0.75	-0.4	+1.8		
1985	+O.8	0	÷1.9		
1986	+0.7	+0.1	+1.8		

- 20. The OPEC countries are assumed to take sufficient action to eliminate within 3 years over three-quarters of the initial worsening of their current account balance. They achieve this mainly by a reduction in imports although, of course, there is some increase in the volume of their oil exports as oil consumption increases due to the fall in price. We have assumed sharp retrenchment by high absorbing countries such as Nigeria, Venezuela, Indonesia, Iraq and Algeria, as well as some downward revision of spending plans in the low absorbing countries. These adjustments are severe in individual cases Nigerian imports, for instance, would fall by over a third this year.
- 21. The term 'non-oil developing countries' rather confusingly includes several oil exporters which do not happen to belong to 'OPEC. The group as a whole is probably now self-sufficient in oil but this is because it includes a major oil exporter, Mexico, and some minor ones such as Malaysia, Tunisia, Eygpt and Congo. These countries will obviously be hit hard by an oil price fall, especially Mexico, while a large number of other countries, notably Brazil, will

be benefited to a smaller extent. We have assumed that the serious adjustments that will be called for in these countries outweigh the increase in imports that would be directly caused in other countries, so that the overall increase in developing country imports is less than the increase in their exports to the OECD. In later years we assume the increase in their imports is comparatively small, and that LDCs choose to build up their reserves slightly.

The Table below adds these various import changes together 22. (together with a slight fall in the imports of the centrally planned economies) to produce a rise in world trade of about 3 of a per cent next year and a little less than 1 per cent in 1985. is more important to the UK than to the world in general, world imports weighted by their significance as UK markets show a slight decline initially and a less than half per cent rise even in 1986. Since oil is now cheaper relative to manufactures more of what is traded is oil and less manufactures or, looked at another way, the OECD needs to export fewer manufactured goods while OPEC has to The demand for manufactures in UK markets, thereexport more oil. fore, is likely to contract, if anything, initially before returning The benefits to the UK are less than those to its previous level. for the OECD in general not only because it is an oil exporter but also because a relatively high proportion of UK exports consist of manufactures sold to OPEC countries.

# Percentage Change from Winter Forecast

	OECD Imports	OPEC Imports	LDC Imports	World Imports	World Imports ( <u>UK weights</u> )	UK weighted world trade in Manufactures
1983	0.7	-6.7	0.8	0.1	-0.4	-0.7
1984	1.8	-7.6	0.4	0.6	0	-0.4
1985	1.9	-6.0	0.2	0.9	0.5	0
1986	1.8	-5.5	0.2	0.8	0.5	0

23. A fall in oil prices will increase oil consumption and reduce the production of (Non-OPEC) oil and other fuels. However, these effects build up only over time. The effect of this build up on the demand for OPEC oil is shown in the following table:-

	Demand for mbpd		OPEC Willing Production				
	January Forecast	<u>\$25</u>	Variant	<u>C</u>	hange		
1981	23.4	10	23.4		_		26.0
1982	19.0		19.0		-		26.0
1983	19.8		20.0	+	0.2		26.5 - 28
1984	21.3		21.8	4-	0.5	12	27 - 30
1985	22.6	8	23.6	+	1.0		27 <del>1</del> - 32
1986	23.6	*	27:4	+	3.8		27 <del>1</del> - 33

24. The figures for OPEC willing production must be treated with considerable caution since they depend on factors such as when Iraq might return to full production and how the Saudis decide to use their large reserve of spare capacity. However, the table suggests there is a distinct possibility that a fall in the oil price to \$25 per barrel could well be reversed sometime in the second half of the 1980s.



#### EFFECTS ON THE UK ECONOMY

The UK will clearly be affected by the impact of lower world oil prices on the world economy. But, as a net oil exporter over the next few years, we will also be affected directly. It is helpful, therefore, to describe with some care the various ways in which a lower world oil price affects the UK economy. The next section looks briefly at the theoretical long-run equilibrium effects and then at what might be expected to happen in the short term. The final section presents some estimates of the effects based on simulations using the Treasury Model.

#### 26 Analytical Framework

## (i) Long-run Effects

For most developed countries a fall in the real oil price entails a long-run improvement in their terms of trade and thus, if sustained, a higher level of real national disposable income compared with what it would otherwise have been. As a net oil exporter, the UK will by contrast suffer a deterioration in its terms of trade. And as an oil producer the real value of our GDP will be lower because of loss of economic rent from the North Sea. Both these will reduce real national disposable income in the long run.

However, for reasons which are discussed below, we would expect the UK to benefit in the short run from lower oil prices. Both GDP and possibly real national disposable income could be expected to be higher. In current circumstances, it would be a very long time - at least 5 and possibly 10 years - before any long-run effects begin to predominate. Also, by then the UK may

be a net oil importer once again and our terms of trade would benefit from permanently lower oil prices. In these circumstances, it is sufficient to concentrate on the short-term effects of lower oil prices on the UK economy.

# (ii) Short-run Impact

The initial impact of a fall in oil prices is to reduce import prices and through them, consumer prices in the oil-importing industrial countries. Real incomes, wealth and profits will be higher, leading to higher consumption and investment. So the level of output should be higher in the short-term, and this is likely to be associated with a higher volume of world trade.

- The UK will be indirectly affected by the higher world demand, output and trade that could be expected to follow an oil price fall. But, as an oil exporter, we would also be affected directly by a lower oil price.
- If the exchange rate is assumed fixed (for analytical purposes only), a lower world and North Sea oil price and lower world prices of other goods could be expected to result in a lower level of domestic prices. This may in turn lead to still lower prices in the UK if earnings are lower in response to lower prices. Output would be higher than it would otherwise have been, as consumers and the non-North Sea company sector react to higher real incomes, wealth and profits, although there might be some offset from lower North Sea investment.
- If the exchange rate floats, the extent to which activity in the UK will be higher in the short-term in response to a lower oil price will depend on the behaviour of the exchange rate against those of other industrial countries. The ex ante effect of lower oil prices is to worsen the current account, both absolutely and relative to those of our main competitors. There may also be a short-term effect

on the capital account, for two reasons. Sterling may become a relatively unattractive currency to hold, as a result of our possession of North Sea oil. And there will tend to be a capital outflow as OPEC countries sell sterling assets. There is, therefore, likely to be an <u>ex ante</u> deterioration in both the current and capital accounts of the balance of payments.

- The foreign exchange markets are likely to anticipate the longer run implications of a lower oil price on competitiveness. If it is free to float, the nominal exchange rate will therefore tend to fall initially compared with what would otherwise have happened. The exact size of the change will, however, depend on the conduct of domestic monetary policy. Other things being equal, the smaller the change in monetary growth in response to a lower oil price, the smaller will be the change in the nominal exchange rate.
- A lower exchange rate will offset to a greater or lesser extent the fall in domestic prices as a result of lower oil prices and lower world prices of other goods. This will tend to reduce the expansionary effect on activity of lower prices. On the other hand, a lower exchange rate will tend to improve the UK's competitiveness and hence boost net exports and output. In the longer run, while the improvement in competitiveness could be expected to be sustained, output should be no higher than it would otherwise have been. The short term rise in output as a result of a lower exchange rate can be seen as a necessary part of the process by which resources are switched from producing non-traded to traded goods in order to make up for a permanently lower value of net oil exports.

- A lower oil price will obviously reduce Government revenues from the North Sea. However, the effect will be mitigated to the extent that the exchange rate falls (since the change in revenues is dependent on the size of the change in oil prices in sterling). And the effect on the PSBR will be reduced to the extent that non-oil taxes are higher (in response to higher output) and public expenditure is lower (in response to lower prices).
- To sum up, in the short run a lower oil price will have a direct 34 and adverse effect on the UK's terms of trade and hence real national disposable income. If the exchange rate did not change, domestic costs and prices would be lower, partly because world costs and prices are lower. This, and the impact of a higher level of world output and trade in the short term, should lead to a higher level of domestic output. If, as seems more likely, the exchange rate fell, this would offset to some extent the beneficial impact of a lower oil price on the domestic price level, but it would also improve competitiveness. The higher level of output in the short term would probably offset the direct effect on real national disposable income. A lower oil price will reduce North Sea revenues and raise the PSBR, although probably not to the same extent. The change in oil prices will also change the internal distribution of income.

# 35 Quantitative Estimates

In examining the effect on the UK economy of a fall to \$25 a barrel in the world oil price by the second quarter of this year, we made the following working assumptions about UK economic policy:

- (i) the PSBR and the exchange rate are free to vary;
- (ii) tax and benefit rates and allowances are unchanged in 1983-84; thereafter they are fully revalorised in line with the change in retail prices;

(iii) cash limits are held constant in 1983-84; in subsequent years half of any changes in pay and prices would be reflected in a lower or higher volume of public expenditure.

On monetary policy, we looked at two alternative assumptions:

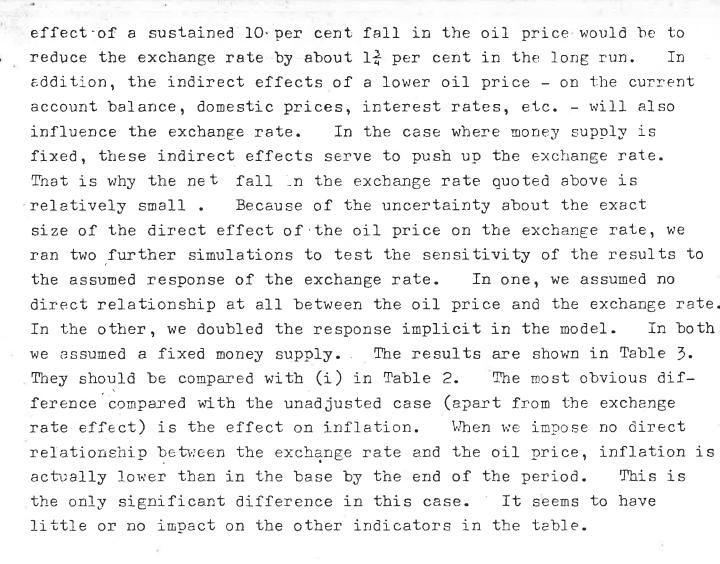
- (iv) the rate of growth of an average of narrow and broad money is unchanged from its value in the January forecast;
- (v) that interest rates are unchanged from their base levels.
- Table 2 summarises the effect on UK activity, inflation, the PSBR, etc. of the fall in the world oil price described earlier. For the purposes of the simulation it was assumed that the North Sea price (in dollars) falls in line with the world dollar oil price, maintaining a constant premium in proportionate terms. Thus we assume that the North Sea price falls from its forecast level of \$31.50 a barrel in the second quarter of 1983 to about \$26.
- The table sets out the results on both assumptions about monetary policy. The discussion which follows concentrates on the fixed monetary growth case, since this seems the closer representation of Government policy. In this case the main effects on the UK economy of a fall to \$25 a barrel in the oil price are:
  - (i) to reduce <u>inflation</u> initially by about ½ percentage point; in subsequent years, with the exchange rate lower and output higher, inflation is somewhat higher than in the base, but not markedly. The direct effects of lower oil product prices and world prices is sufficient almost to offset the inflationary implications of a lower exchange rate and higher output. The <u>price level</u> never regains its base level within the time period of the simulation;

- (ii) to reduce the nominal exchange rate by about 1 per cent over the whole period;
- (iii) to raise the level of GDP by about 4 per cent initially and by about 2 per cent subsequently.
- (iv) to reduce interest rates slightly in the first year and to raise them by about ½ point in subsequent years, as the level of activity increases;
- (v) to raise real personal disposable income by about \( \frac{1}{4} \) per cent initially and by about \( \frac{1}{2} \) per cent after 2 or 3 years;
- (vi) to raise the real disposable incomes of companies outside the North Sea by as much as  $2\frac{1}{2}$  per cent initially and by smaller amounts subsequently as costs, including interest rates, rise;
- (vii) to reduce Government revenues from the North Sea by £12-12 billion a year over the whole period;
- (viii) to raise the <u>PSBR</u> by similar amounts in the first two years but by increasingly smaller amounts subsequently, as other tax receipts rise in response to higher activity.

These results are obviously subject to wide margins of error. They are based on a number of simplifying yet arbitrary assumptions, for example about the conduct of economic policy, the impact on the energy nationalised industries' costs and prices, the extent to which a fall in crude oil prices will be reflected in oil product prices at a time when the oil companies are attempting to rebuild their profit margins on refining and marketing and so on.

#### 38 Exchange Rate Impact

They also reflect the relationships in the Treasury Model. Of particular uncertainty is the likely response of the exchange rate to a fall in the oil price. The model implies that the direct



When the exchange rate effect is doubled, inflation is higher by about 4 point by the end of the third year, compared with the unadjusted case. As one would expect, interest rates are also significantly higher by the end of the period. The PSBR, on the other hand, is lower - by about £4 bn a year after the first year, and GDP higher than in the unadjusted case - by about 4 per cent after the second year. In general, therefore, the larger the response of the exchange rate to a change in oil prices, the greater the effect on the economy, except that the PSBR effects are more muted.

#### 40 A Permanent Fall in the Oil Price

The discussion so far assumes that the fall in the oil price is permanent. From a macro-economic point of view it probably makes little difference, at least initially, whether the fall is thought to be permanent or temporary. But a permanent fall would have a very different impact on the domestic energy sector from a temporary fall. This would then have implications for energy investment, including investment in the North Sea. The results quoted above assume that energy investments are unaffected by the lower price.





A permanently lower oil price might also have implications for the North Sea tax regime. It is open to question whether tax rates in the North Sea could be left unchanged if oil prices were to fall to \$25 a barrel and permanently to remain significantly below previous expectations.

#### 41 Conclusions

The quantitative results presented in this note are generally consistent with our a priori expectations discussed earlier. A lower oil price has an immediate and adverse effect on the UK's terms of trade and real national disposable income. But domestic prices and the rate of inflation are both reduced. This, together with a lower exchange rate, provide some boost to activity in the short term. North Sea revenues are lower and the PSBR higher, although there is some offset from higher non-oil tax receipts.

This picture is broadly consistent with the analysis presented a year ago on the likely effects of a lower oil price.

MP2 DIVISION

## CONFIDENTIAL

TABLE: 2 ECONOMIC EFFECT ON UK OF WORLD OIL PRICES AT \$25/bbl : Differences from January Forecast

35.	North Sea \$\&\ \text{Oil Price}	Real GDP	Inflation*		Real Non- NS ICC's Disposable Income	£M3 <sup>+</sup>	M1≠	Exchange Rate*	North Sea Revenues	PSBR <sup>≠</sup>	Short- term interest rates
	(%)	(%)	(% pts)	(%)	(%)	(%)	(%)	(%)	(£bn)	(£bn)	(% pts)
(i) Fixed mone	ey supply					r-	ē			Ì	
1983 1984 1985 1986	-15.1 -14.3 -12.3 -11.7	+0.1 +0.3 +0.5 +0.5	-0.6 +0.0 +0.3 +0.1	+0.2 +0.3 +0.5 +0.5	+2.5 +1.9 +1.5 +1.0	+0.6	-0.0 -0.4 -0.9 -1.1	-1.0 -0.8 -0.8 -1.2	-1.5 -1.7 -1.5 -1.6	+1.3 +1.8 +1.3 +1.5	-0.2 +0.4 +0.6 +0.5
	2 000 0				Andreas and the same and the sa						
(ii) Fixed in	terest rate	<u>s</u>	-	* IX							4
1983 1984 1985 1986	-15.1 -14.3 -12.3 -11.7	+0.1 +0.4 +0.7 +0.7	-0.2 +0.2 +0.4 +0.3	+0.2 +0.3 +0.4 +0.6	+1.5 +2.8 +3.3 +2.4	+1.1	-0.1 +0.1 +0.5 +0.8	-2.6 -2.5 -2.2 -2.5	-1.3 -1.5 -1.3 -1.5	+1.1 +1.4 +0.9 +0.9	= *

\*in fourth quarter

financial years



## CONFIDENTIAL

# TABLE: 3 ECONOMIC EFFECTS OF \$25/bbl OIL PRICE: EXCHANGE RATE VARIANTS (differences from January forecast)

			······	·							
Change from base	North Sea \$ Oil Price	Real GDP	Inflation*	Real Personal Dispos- able Income (%)	Real non- NS ICC's Disposable Income (%)	£M3+	M1 <sup>≠</sup>	Exchange Rate*	North Sea Revenues	PSBR <sup>+</sup>	Short- * term interec. rates (% pts)
(i) Fixed mo	ney supply, n	o dire	ect oil pric	e effect o	on exchange	rate					
1983 1984 1985 1986	-15.1 -14.3 -12.3 -11.7	+0.0 +0.2 +0.4 +0.5	-0.7 +0.0 -0.2	+0.2 +0.3 +0.5 +0.5	+2.7 +1.6 +1.6 +1.0	+0.0 +0.7 +1.1 +1.2	+0.0 -0.5 -0.9 -1.1	-0.8 -0.2 -0.0 -0.1	-1.5 -1.7 -1.6 -1.7	+1.4 +1.9 +1.5 +1.6	-0.3 +0.4 +0.4 +0.3
(ii) Fixed mo	ney supply, d	oubled	l oil price	effect on	the exchan	ge rat	<u>:e</u>				
1983 1984 1985 1986	-15.1 -14.3 -12.3 -11.7	+0.1 +0.4 +0.7 +0.7	-0.4 +0.3 +0.6 +0.4	+0.2 +0.3 +0.5 +0.5	+1.9 +2.2 +1.7 +1.1	+0.1 +0.6 +1.0 +1.2		-2.2 -2.2 -2.5 -2.7	-1.4 -1.6 -1.4 -1.5	+1.2 +1.5 +1.1 +1.2	-0.1 +0.6 +0.9 +0.9

\*in fourth quarter

financial years

ANNEX

READY RECKONER OF EFFECTS OF OIL PRICE CHANGES ON THE UK ECONOMY

The attached table gives some estimate of the effect over the period 1983-86 of a lower world oil price (by 10 per cent) from the second quarter of 1983, compared with its base level. The January forecast was used as a base for the calculations. The following assumptions were made about economic policy:

- (i) the exchange rate and the PSBR are free to vary from their base levels;
- (ii) the rate of growth of an average of narrow and broad money is unchanged from its base level;
- (iii) tax and benefit rates are unchanged in 1983-84; thereafter they are fully revalorised;
- (iv) constant cash limits in 1983-84; in subsequent years half of any change in pay and prices are reflected in a lower or higher cash spend.
- The figures in the table are designed to be used as a ready 2. They should not, however, be used to estimate the reckoner. effects of very large (i.e. greater than 20 per cent) changes in This is because certain responses in the system. the oil price. For example, the effects on the world are unlikely to be linear. economy underlying these calculations assume no major impact on the world financial system. Large changes in oil prices (either way) might, however, be expected to have some impact. Similarly, a much larger change in oil prices is likely to result in a proportionately larger change in North Sea revenues as some fields start or stop paying Petroleum Revenue Tax.




## CONFIDENTIAL

## ECONOMIC EFFECT OF A 10% FALL IN WORLD OIL PRICES

Change from base		World Oil Price	Real Inflation* GDP		Real Personal Dispos- able		£M3 <sup>/</sup> n	Ml≠	Ml Exchange Rate*	North Sea Revenues	PSBR <sup>/</sup>	Short- term interprates
	(%)	(%)	(%)	(%) Income (%)	(%)	(%)	(%) (%)	(%)	(£bn)	(£bn)	(% pts)	
				. 0	-				A 8		, Ja	
ř	1983	-8.8	+0.1	-0.2	+0.1	+1.3	+0.0	-0.0	-0.9	-0.8	+0.7	-0.1
v	1984	-10.0	+0.2	+0.0	+0.2	+1.5	+0.3	-0.2	-0.8	-1.1	+1.1	10.2
	1985	-10.0	+0.3	+0.1	10.4	+1.3	+0.7	-0.5	-0.8	-1.2	+1.0	+0 • Vr
	1986	-10.0	+0.4	+0.0	40.4	+0.9	+0.8	-0.7	-1.0	-1.4	+1.2	+0.4

<sup>\*</sup> in fourth guarter

<sup>≠</sup> financial years







#### DEPARTMENT OF HEALTH & SOCIAL SECURITY

Alexander Fleming House, Elephant & Castle, London SEI 6BY
Telephone 01-407 5522

From the Secretary of State for Social Services

The Rt Hon Leon Brittan QC MP Chief Secretary to the Treasury Treasury Chambers Great George Street LONDON SW1

ear Lear.

MST(c) MST(R)
Sei A Rowlingo
Mr Wildingo
Mr Le Cahenina
Mr Mount Fala
Mr Kensp
Mr Moore
Mr Lelair
Mr Lidley
Mr Lidley
Mr Lidley
Mr Hassis

Ms Seammen

1983 BUDGET AND SOCIAL SECURITY UPRATING

I am writing to let you have my proposals for this year's Budget and social security uprating. I shall write to you separately about the duties on tobacco and alcohol.

My proposals can be conveniently divided into social security benefit improvements, tax concessions and NHS related expenditure affecting the construction industry.

### Social Security Benefit Improvements

It would be best at this stage to set out my proposals as briefly as possible. Accordingly, with this letter I attach a table summarising them together with a short note on each bid. I have simply included the main benefit costs at this stage; our officials could discuss any additional staffing and administrative cost implications. In costing the proposals, officials have assumed that the 1983 uprating would be three per cent - the five per cent public expenditure price assumption minus the two per cent adjustment. If the price forecast at the time of the uprating were different, the figures would need re-working.

The proposals fall into three main categories:

first, the uprating decisions we normally take at the Budget - items 1, 2, 3 and 10 plus (now I have policy responsibility for housing benefits) item 4

second, items of an uprating nature which we have previously considered at Budget time - items 5, 6, 7, 9 and 12. I have included here, as indicated, items which we are also considering in the MISC 88 context. I have written to you separately about the MISC 88 package; if you accept my proposals in that letter item 5 and 6 at least should be catered for separately

third, miscellaneous items which we should consider this year - items 8, 11 and 13. The first I include because I believe you are likely to



ER

be approached by Jeffrey Sterling and because the ex-service organisations expect us to proceed, the second because of the Parliamentary pressures in this area and the third because this year we should be seen to be concerned with war pensioners' dependents.

I have set out my proposals in order of priority. I attach the most importance to those that help working families (items 1-4) and those that relax the disregard rules for supplementary benefit and so make us less vulnerable to criticisms from our people that we are penalising thrift.

The most important proposal is that on child benefit. We agreed, during our public expenditure discussions, to defer the bid to restore the April 1979 value of the benefit until Budget time. We are vulnerable already to criticism that we have not done as well for families as we had hoped. We should be even more vulnerable if in this Budget we did much less for families through child benefit than for taxpayers generally through raising tax thresholds.

Another item in category 3, which I have not included in the list because we could meet the cost ourselves from our 'small bids fund', is disregarding the surrender value of a life assurance policy. The cost of this is minimal. While I appreciate you are concerned about discriminating between different forms of saving, I believe this can be clearly distinguished from other saving methods. There is considerable feeling on this - there is a motion on the order paper - and we would get a favourable response quite disproportionate to the cost. If you were content, we would include this in the uprating announcement.

There is one other issue which I think we can best discuss. This is how we deal with the retirement pensioners' earnings rule, which we promised in our Manifesto we would abolish. It does not look as if we will be able to make as much progress on this in the public expenditure/MISC 88 context as we had earlier hoped. It is very desirable that we should have some improvement to offer, if at all possible.

#### Self Employed

Turning to the self-employed, I should be grateful if you would look again at the idea, which I put to you before the last Budget, of allowing some measure of tax relief on the Class 2 and Class 4 national insurance contributions which self-employed people have to pay.

As you know, we published a discussion document on the position of self-employed people in national insurance in late 1980. This fulfilled our Manifesto commitment to review this subject, and we received representations from a number of individuals and organisations representing self-employed people, and held follow-up meetings with some of these. The major problem which has become apparent is that there is no clear agreement among self-employed people as a whole about present arrangements or possible changes to them. The most popular option - although even this was not supported by a majority of those who sent in views - would be to extend unemployment benefit to self-employed people. Unfortunately, this is open to a number of objections: self-employed people would have to pay much higher contributions, extra civil servants would be needed, and it would be virtually impossible to prevent abuse of the system. For this reason, I think we must rule it out as a realistic option.

The problem is that this leaves us with nothing to offer on the DHSS side as a positive outcome of the review. This has led me to raise with you again the question of some measure of tax relief on self-employed people's contributions. We are likely to come under increasing pressure from our own supporters to produce

E.R.

some positive outcome from the self-employed review. There have from time to time been questions in both Houses about when we expect to announce the conclusion of the review, and in the run-up to the election we are unlikely to be able to postpone an announcement indefinitely. I am in no doubt that making the relevant part of self-employed people's contributions tax-deductible would be the single change that would make most political impact, and the cost of £65 million does not seem excessive. Certainly a relief of this kind (or other tax concessions for the self-employed) would be an indication of our seriousness about helping small business; otherwise there is a real danger that the review will be seen only as fulfilling a hollow promise. One reason which, I think, swayed you last year was that a relief of this kind would not in itself create additional jobs: while this may be true, it is equally true that the move would be universally welcomed among self-employed people and would be seen as a genuine move to provide further stimulus for the small businessman. Both you and I are still pressed pretty constantly by the bodies which favour a measure of taxdeductibility. I do think that their argument has considerable force, so long as we continue to derive the rate of contributions from both the employer's and employee's shares of the Class 1 contribution and the employer's chare remains tax-deductible as a legitimate expense.

#### Tax concessions

Two of the tax concessions concern private health care and the third concerns the self-employed. Taking private health care first, my proposals arise from concern at the growing pressures on health services as the population over 65, and especially over 75, rises both in numbers and as a proportion of the total. The pressures are felt both in acute medical treatment and longer stay care.

To take actute treatment first. Over 40 per cent of all general acute beds in NHS hospitals are occupied by people over 65. Much of the treatment is emergency and will necessarily be given in the NHS but there is a good deal of elective work (such as hip replacement) of which the private sector could do much more. Evidence of this is in the very high rate of claims to be Provident Associations. Neither BUPA nor PPP take no subscribers over 65, both raise the premia very substantially for subscribers who continue over that age - this is in spite of some subsidy from younger age groups - and both report a decreasing percentage of these older subscribers. The present figure is, I understand around 10-121 per cent. A tax concession to the over 65s would persuade more people to continue to be insured, including those who lose the special rates of employmentbased schemes (with the existing concessions to those earning up to £8,500). Confining the concession to the over 65s would avoid a large deadweight effect of losing tax revenue from existing subscribers because there are relatively few older subscribers. The concession could be either by straighter tax relief up to some limit or by 'premium relief by deduction'. If we made such a concession, I would also look to the Providents to change their policy so as to recruit new subscribers who wished to cover private acute medical treatment in their old age.

Equally important in my view is to help the private sector increase its provision for nursing and residential care for the elderly. It is not just that NHS hospital beds which should be used for acute treatment are sometimes "blocked" by elderly patients who need constant nursing care but not the full facilities of the district hospital. It is the positive thought that we should be encouraging the individual (or his family) to pay fees and to provide for himself as much as possible. The most appropriate place to care for him will often be the small nursing home or residential care home - the sort of enterprise which now has to struggle to stay in business.

I suggest that a tangible and useful sign of Government support for these homes would be to grant them capital allowances on the lines we discussed last year for the whole range of private hospitals and nursing homes. I do not now press for this for hospitals but I would like to see capital allowances for both residential care homes and for nursing homes. Each provides part of the continuum of care for the elderly person as he becomes more dependent and each is the sort of small institution which helps the private sector to increase its contribution to total health care resources.

As you know we agreed last Summer as one of the studies to follow up our Alternative Finance exercise that Inland Revenue should lead an examination of the possibilities. The two proposals above are straightforward and you could proceed with them without waiting for the detailed study.

#### NHS-related expenditure to help the construction industry

You may be considering providing some extra money for investment expenditure which would also help the construction industry. If so I would urge you to make a substantial proportion available to the NHS. There is a very serious backlog of maintenance and minor capital works in hospitals, because this area has not been given sufficient priority over a long run of years. The report of an Enquiry which I set up on Under-used and Surplus Property in the NHS has quoted a figure of the order of £2 billion as the sum needed to bring properties in England up to a minimum acceptable standard. I have already told health authorities to give high priority to this area in 1983-84, but they will not be able to do as much as they could within the present cash plans. £50 to £70 million more could be spent in the financial year on necessary and worthwhile work. I am sure that health authorities could spend the money and spend it well. They have a good track record of spending all their investment money, and indeed have recently moved funds from revenue to capital.

NORMAN FOWLER

CONFIDENTIAL

Benefit

13.

## Proposal

	v		(gr)	*)
1.	Child benefit	real improvement aimed at restor	ring April 1	979 value
2.	One parent benefit	real improvements in line with	child benef	it improvement
3.	Family Income Supplement	modest real value improvement to ment trap and fuel costs	help with	the unemploy-
$l_{k_{\infty}}$	Housing benefits	real increase of £1 in the child	iren's needs	allowance
	8 #		e e	
50	*Supplementary benefits	increase the capital limit for s	single payme	nts from £300-
6.	*Supplementary benefits	increase the capital cut-off from	om £2,500 to	£3,000

7. \*Supplementary benefits increase the income disregard from £4 to £5 and the higher disregard for single parents from £20 to £26. Also associately with this is an increase in the housing benefits income disregard from £4 to £5

8. War Pensions provide a small amount of money (about £3 million a year) fund a new War Pensioners Mobility Supplement Scheme in order to enable us to withdraw from the vehicle provision business

9. Unemployment benefit Increase from £35 to £40 the limit on occupational pension above which unemployment benefit is reduced

10. Mobility allowance modest real increase (of 2%) to maintain priority already given to this benefit

11. Death Grant provide a small amount of money (£1.5m) to allow the £30 grant to be paid for the deaths of children and very old people. (Produces staff savings)

12. Incapacity benefits modest real improvement in the therapeutic earnings limit to £22.50

War pensions extend war widows pension to widows of pensioners with 100 per cent disablement.

<sup>\*</sup> Proposals 5, 6 and 7 were part of original public expenditure package.

<sup>/</sup> For uprating items, the extra cost on top of an assumed 3 per cent uprating (i e 5 per



Extra be	enefit cost #	Gnove - Co			
Part Year 1983/84	Full Year (1984/85 unless specified other- wise)	Group affected			
£m	£m	ä			
70	195	all families with children			
<u>د</u> 2	5	lone parents			
0.5	2	low paid working families			
5	£15m (but cost could be met from saving in the housing benefit package	low paid working families			
. 1	3	poor non-working families			
2.5	7	poor non-working families			
3	8	poorer families			
_saving of £0.1m_7	3(by 1985/ 86; £1m in 1984 85)	working families war pensioners			
1	2 <b>.</b> 5	older unemployed people			
2	6	disabled people			
0.5	1.5 (may drop in later years)	bereaved families			
0.1	0.3	sick people who can do some (approved) work 7			
2,5	7 ************************************	war widows			

public expenditure assumption less 2 per cent adjustment).

## NOTES ON SOCIAL SECURITY PROPOSALS

1. Proposal Real improvement in child benefit so as to restore the April 1979 value requiring a new rate of £6.40

Child benefit has lost ground since the Government came into Office. A rate of £6.40 in November 1983 would represent a 9 per cent increase over the current rate of £5.85, costing in a full year £195 million on top of the PES provision. A 3 per cent increase would only raise the level to £6.05, 35p below the £6.40 revalued figure. Child benefit is a major family benefit. It helps working families more than non-working families; real increases improve the unemployment trap.

2. Proposal Real increase in one-parent benefit in line with child benefit improvement

Current rate of one-parent benefit is £3.65. Whilst this is already ahead of the rate needed (£3.40) to maintain the value of the November 1978 rate (£2), a further improvement would continue the good record so far. An inexpensive way of helping lone parents in work. We have a manifesto commitment to maintain help for hard pressed one-parent families. A rate of £4 a week would represent an increase of 9.0 per cent, costing £5 million in a full year on top of the present PES provision. About 500,000 lone parents receive one-parent benefit.

Real improvement in Family Income Supplement worth £2 million

FIS goes to low paid working families. Improvements help with the unemployment trap problem. The proposal is to put an additional £2 million into FIS on top of the increase due under the uprating factor agreed for other benefits. This could be presented as providing extra help with fuel costs - a point pressed by the Social Security Advisory Committee. A modest price for helping

4. Proposal - real increase in housing benefits children's needs allowance

160,000 working families.

A real increase of £1 in the children's needs allowance would give a little extra help to working families offsetting some of the losses for many earners in the new housing benefits scheme. As a proportion of the couple's needs allowance the children's rate is well below the 1972 level when the rebate schemes were introduced. The full year cost of £15 million could be met in 1984/85 and subsequent years from unallocated savings in the housing benefits package.

5. Increase the supplementary benefit capital limit for single payments from £300 to £500

People receiving supplementary benefit may claim single payments to help them meet special needs. All capital above £300 - the level set in 1978 - is counted against a claim for a single payment. It is proposed to raise the amount to £500 from November 1983 to restore the 1978 value and uprate it in later years-of particular help to elderly people, especially those with money put by for funeral costs. In addition it is proposed to increase in the same way the £300 limit when calculating payments for interest on loans to pay for necessary minor property repairs etc.

6. Proposal Increase the supplementary benefit capital cut-off from £2,500 to £3,000

People with capital over £2,500 (limit from November 1982) are not entitled to supplementary benefit; this catches elderly people with savings and those recently unemployed who receive modest redundancy payments. The proposal is to increase the capital limit to £3,000 from November 1983 and uprate it in later years, to avoid both loss of value and discouragement of thrift.

7. Proposal Increase the supplementary benefit and housing benefits income disregative from £4 to £5 and, for single parents, the upper limit of £20 to £26.

It is proposed to restore to November 1980 values the levels at which weekly income is disregarded for supplementary benefit and housing benefit purposes. Generally the levels are £4 a week, with one-parent families having a special disregard applied to half of earnings between £4 and £20. The proposed new levels would be £5 and £26 benefitting over 100,000 people. These changes would encourage self-help and help to maintain or restore a link with work.

8. Proposal A new war pensioners mobility scheme

The proposal is to replace the existing staff-intensive vehicle scheme for war pensioners with a cash allowance preferentially higher than the existing mobility allowance for severely disabled people. This is a more equitable and efficient way of helping immobile war pensioners and is strongly advocated by the service organisations.

ü

9. <u>Proposal</u> <u>Increase from £35 to £40 the level of occupational pension above</u> which unemployment benefit is progressively reduced.

The Social Security (No 2) Act 1980 provided for unemployed men over 60 in receipt of an occupational pension to have their unemployment benefit abated (10p for 10p) if their occupational pension was £35 or more a week. This was designed to achieve public expenditure savings. No commitment was given to uprate the limit though it was indicated it would be reviewed from time to time. The proposal would raise the limit at the 1983 uprating from the £35 which has operated since the change was introduced in April 1981 to £40, less than the movement in inflation over that period.

## 10. Proposal Real increase in mobility allowance

The Secretary of State has to have regard to a range of factors when considering the uprating of mobility allowance, including travel costs. The transport and vehicle group index (TVGI) has risen by more than the RPI over the period December 1981 to December 1982 (latest figures). The proposal is to allow an uprating of 2 per cent above the uprating factor finally agreed for most social security benefits (ie the uprating forecast less any adjustment) to reflect increased costs, assist Motability and to maintain the Government's good record on help through this benefit for severely disabled people.

# ll. Proposal Pay death grant at standard rate (£30) to those currently entitled to reduced rate

The deaths of certain elderly people and children do not attract the full (£30) death grant - they receive a reduced rate. This modest proposal would allow under 100,000 families to benefit from the full rate - an earnest of intention (subject to H Committee' views) to make the grant available for all deaths on a non-contributory basis (which would require primary legislation).

# 12. Proposal Real increase for therapeutic earnings limit applied to incapacity benefits

The 'therapeutic earnings limit' allows disabled and chronically sick people to earn up to £20 before their benefit is reduced provided work does not prejudice their recovery. The limit is uprated annually but received a special boost last year; the proposal is to build on that and give a further real increase as an inexpensive way of encouraging self-help in this group.

13. Proposal

Extend war widows pension to widows of pensioners with 100 per cent disablement

War widows pension is available where the war pensioner dies as a result of his war injury or where he has been in receipt of Constant Attendance Allowance, but if the pensioner dies of other causes and did not receive constant attendance allowance in his lifetime only the (taxable) National Insurance pension is paid. The proposal is to extend the higher-rate non-taxable war widows pension to wives of war pensioners whose disablement has been assessed as 100 per cent, - whether or not the death resulted from service or CAA was payable - on the grounds that 100 per cent disability will have imposed a considerable strain on the wife.

d se of

E.R.

## FISCAL BENEFITS FOR CHARITABLE GIVING

Note by the Home Office

The impact of the current recession on charitable giving, both by individuals and ny companies, has been delayed; but it is now possible to see how damaging it has been. In real terms, charitable giving by companies has declined, and there seems to be a clear downward trend. The income of those voluntary bodies which rely heavily on investment income or giving by charitable trusts has been seriously diminished by the drop in interest rates. A further cut in the basic rate of income tax would be regarded as a serious blow by these charities because it would reduce the amounts they receive as repayment of tax on investment or covenanted income.

- 2. It has been suggested that some features of the American tax arrangements for charitable giving could, suitably adapted, be adopted here. Tax deductability for both individual and corporate non-covenanted giving provides an incentive of a kind lacking here. It is notable that company sponsorship of the arts (which can normally be regarded as a tax deductible expense) has increased at a time when corporate giving to other charities has declined in real terms. There is growing interest in the idea of/concession permitting firms (including close; companies) to make charitable gifts of up to (say) 5% of their pre-tax profits for the previous year a tax deductible expense, and, when computerisation may make it practicable, for some parallel concession for individual donors making single, as opposed to covenanted, gifts to charity.
- 3. In the shorter term, the following might be considered both desirable and practicable.
  - a) A year's cushioning of adverse effects from any change in tax rates or other fiscal measures which could reduce charitable income.
  - b) Tax deductability for all secondments of staff (or other help in kind) by companies (including close companies) to voluntary bodies.
  - c) Increases in the limits on tax relief for covenanted donations by individuals paying higher rate tax, and for exemption of bequests to charities from Capital Transfer Tax.

pwp for Caring meeting



-7 FEB1983 Q/2

Mr Morger

CST, FST, EST,

MSTC MSTR

QUEEN ANNE'S GATE LONDON SWIH 9AT

February 1983

Mr Middletor, Mr Willing, Mr Moore, Mr Goldman, Mr Kemp Mr Ridley, Why FISCAL BENEFITS FOR CHARITIES

I believe that at next month's meeting of the Family Policy Group it is intended that we should have a general discussion on the topic of "Meeting Social Needs Through Voluntary Action". I have been asked to prepare papers for that and one of them will be concerned with ways in which the Government might be able to encourage desirable voluntary action by stimulating charitable giving. My officials have already let yours see, on an informal basis, a draft of the sort of paper I might put forward on this subject. Much of what is said in this paper will necessarily be for the longer term and therefore not something for you to consider in terms of this year's budget; but there are some points in my paper which I think it would be very desirable if you could take on board now. My purpose in writing to you is to ask you to do this.

I enclose with this letter a short note prepared by my officials which very briefly makes the case for more generous fiscal assistance to voluntary activity with charitable objectives and then offers some suggestions for the form which these benefits might take. It is to some extent a condensed version of the paper which your officials have already seen, but it pays more attention to the shorter term.

My own view is that all these proposals would repay careful study, although, at this stage, I would not wish you to think that I am personally committed to all of them in detail. I am, however, in no doubt that the recession has caused serious difficulties for the voluntary sector, that those difficulties are increasing, and that it would be most valuable if you were able to offer some additional fiscal assistance to those voluntary bodies which have charitable objectives.

Ann UM

- d) Simplification of the arrangements for higher rate tax relief on covenants. An enabling provision allowing the Inland Revenue to introduce composite rates for tax relief on covenants might also be used to facilitate the spread of payroll giving schemes, in which there is much current interest.
- e) Announcement of a study of the cost and feasibility of introducing tax relief for single donations by individuals, on the American nodel, once the Inland Revenue is able to introduce computerisation.
- 4. The current tight control on local authority spending has increased pressure on the finances of voluntary bodies at a local level. It seems possible that this pressure might be eased if the Government were to encourage the setting up or reconstitution of local trusts designed to stimulate additional charitable giving to local bodies, service local payroll giving schemes and encourage local firms to involve themselves in other ways with local charitable bodies. A precedent for such a concession already appears in section 48 of the Finance Act 1982, in relation to local enterprise trusts. A similar concession to this other kind of trust might give the Inland Revenue an opportunity to study the effects of a tax deduction scheme for charitable giving on a limited scale and enable them to judge whether its wider extension might be desirable.

February 1983

From: Sir A Rawlinson Date: 7 February 1983

CHIEF SECRETARY

C. West a world his topic ?

Cc Chancellor of the
Exchequer
Financial Secretary
Economic Secretary
Minister of State(C)
Minister of State(R)

Sir Douglas Wass

Mr Burns
Mr Middleton
Mr Littler
Mr Wilding
Mr Bailey

Mr Mountfield Mr Moore

Mr Kemp Mr Monger Mr Ridley Mr Harris

# BUDGET: PUBLIC EXPENDITURE AND THE CONTINGENCY RESERVE FOR 1983-84

This note is to report our latest thinking about how much could be charged to the Contingency Reserve for 1983-84 for public expenditure measures announced in the Budget. This is difficult and I should like to keep judgment open as late as possible. On the facts and forecasts as we have them today my conclusion is this.

- 2. The arguments against <u>any</u> additional public expenditure in the Budget remain valid: we do not want to add to public expenditure; additions outside the Survey are bad for discipline, and today risk adverse reaction in the markets.
- 3. If nevertheless it is decided to include in the Budget some of the items in appendix 2 (which lists things currently under discussion), provided that the decision to recover £180m of the overshoot on national insurance benefits is not eroded, I believe that up to £350m could and should be charged to the Reserve, and thus not increase the planning total; BUT any excess over say £100m in the total of items so charged must be scored against the scope for fiscal adjustment, because it would reduce the prediction of shortfall taken into the forecasters' calculation of the scope for fiscal adjustment.
- 4. The idea of reducing the Reserve must I fear be abandoned. You were not attracted by this in any event.
- 5. The rest of this minute explains reasons for this conclusion.

- 6. We customarily split the Reserve into two parts, one for nationalised industries, the her for everything else. PE strive to keep any net increases in EFLs within their part, offsetting where necessary additions against emerging underspend. But the split is not announced. Manipulation of the two parts could in some circumstances give some useful flexibility.
- 7. Appendix I looks at prospective calls on the Reserve other than Budget measures and the nationalised industries.
- 8. The forecasters assumed the £1,500m Reserve split half and half, £750m for bids other than the nationalised industries, £750m for nationalised industries. The 'other' half is assumed fully spent, but the forecasters predicted that nationalised industries will not in the event take up any of their ration, so that the Reserve as a whole will be underspent by £750m. This is part of the calculated shortfall.
- 9. I have discussed with Mr Bailey and Mr Burgner. For purposes of managing the Reserve it is right to allow for things to go less favourably than the central view proper to the forecast. PE would prefer to retain a Reserve of £750m for the nationalised industries, and expect at least some to be used. For example, they guess that the NCB will overspend by £150m, BSC also by £150m, but £150m might be offset by reducing the provision for BT. Nevertheless PE accept that on present form it looks unlikely that the full amount will be needed, so that it would be reasonable to reduce the nationalised industries' ration to say £500m. This would not allow for financing a major and prolonged strike.
- 10. If we set the nationalised industries' ration at £500m, within an unchanged total of £1,500m this releases £250m for other purposes.
- 11. The residual shown in appendix I of £260-210m which can be regarded as provision for items at present unforeseen looks tight, even if some of the threats listed do not materialise. GE would prefer not to commit any of it now to budget measures. Nevertheless I think we could risk up to £100m, provided that the decision about recovering national insurance overshoot is not eroded.
- 12. Hence my conclusion that subject to this proviso we could take on the Reserve £350m of Budget measures, but anything over the £100m just mentioned would cut into the forecasters' predicted shortfall in respect of the nationalised industries, and hence cut into the fiscal adjustment.

rule and intertor

A K RAWLINSON

#### **INTINGENCY RESERVE 1983-84**

The Contingency Reserve for 1983-84 in the White Paper is set at £1500 million.

- 2. For obvious reasons, it is difficult to forecast accurately what items will need to be charged during the year, or their size. It is possible to identify some bids which are virtually inevitable (though their size may be uncertain). Others are more speculative or contingent. Still others cannot be anticipated at all. Experience shows that lists constructed at this time of the year often bear only a sketchy resemblance to the final list of items actually charged.
- 3. Apart from the nationalised industries the main threats foreseen at present, apart from Budget measures, are:

	million					
Industry (i) Finance for BL	100-150					
Currently under discussion. Pressure for up to £250m.						
(ii) Launch aid Various airframe and aero engine projects for which there is currently no PES provision.	50					
Defence  (iii) Armed Forces pay  To allow for possiblity of acceptance of AFPRB recommendations higher than 3½ per cent. But some underspending is possible on defence budget in 1983-84, so that an amount of this size could be absorbable unless something unexpected happens to the exchange rate or to inflation.	70					
<u>Health</u>						
(iv) Restoration of DDRB abatement	45					
Left on one side in PES discussion. Could be difficult to resist. Might be some offsetting savings.						
Home Office						
(v) Police pay	25					
(vi) Enhanced civil defence planning.	15					
Treasury						
(vii) Indemnities to Bank of England for support to Mexico and Brazil	135					
FCO						
(viii) UK contributions to peace-keeping force in Namibia.  Contingent on events. Probability may be small.	20					
(ix) Overseas students fees Now agreed	5					

### Public services pay

(x) If increases exceed 3½% but are less than say 4½%, they should be containable, but some small departments may be in difficulty: say

10

### Other

(xi) Including territoral consequentials

TOTAL 490-540
RESIDUAL 260-210
750

- 4. Some of these items may not materialise. But two further threats not included above must be mentioned:
  - a) If public services pay increases were more than say 4½%, containment would be difficult generally. Each 1% represents about £50m.
  - b) Failure to hold the decision to recover the overshoot on national insurance benefits would cost £180m if the sweeteners were not conceded, £250m if the sweeteners were conceded as well.

1



## PUBLIC EXPENDITURE BIDS FOR BUDGET

	£m in 1983-84
Child benefit	90
Industrial innovation	50
Loan guarantee	5
Construction: enveloping	50
improvement grants	50
Caring etc	18
Mr Fowler's bids	20(?)
Enterprise allowance	up to 50
Early retirement	25
Short time working	115
Petrochemicals	100
	-
	568

FROM: I R SPENCE 7 FEBRUARY 1983



INLAND REVENUE POLICY DIVISION **SOMERSET HOUSE** 

This is for rest weeks eveniend

3. CHANCELLOR

PERSONAL TAXATION: AN 828 PACKAGE OVER INDEXATION

It was agreed at your 2 February meeting that we would let you have a mock-up of the Budget Day press release on an 81/8 package chosen, for illustration, as the middle of the three options (6%, 85% and 10%) on which you focussed at your meeting.

This mock-up is attached at Annex A, with a commentary by Mr Calder, It is worth emphasising that this is a mock-up. have (for the most part) simply fitted the figures into the tables that appeared last year. We will be thinking further about what changes in the form and coverage of the tables might be necessary for this year (and Mr Calder gives a trailer on some of these points in his commentary). However, the attached tables do give a broad picture of how the personal tax changes would show up on Budget Day in comparison with 1982/83, and it should give an indication of the main credits that will emerge, and the points where the comparison will be most difficult.

cc Chief Secretary Financial Secretary Economic Secretary

Minister of State (R)

Minister of State (C)

Mr Ridley

Mr Harris

Mr French

Sir Douglas Wass

Mr Burns

Mr Middleton

Mr Kemp

Mr Monger

Mr Cassel

Mr Moore

Mr Hall

Mr Evans

Mr Robson

Mr Martin

Mr Aaronson

Chairman

Mr Green

Mr Isaac

Mr Gracey

Mr Blythe

Mr Painter

Mr Walton

Mr Houghton

Mr Spence

Mr Calder

Mr Haigh

Mrs Penneck

PS/IR

It is worth noting at the outset that the 8½% package assumes this increase would be given across the board. In particular it does not include the extra £10 on the married allowance (giving a £2 per week tax reduction) which is now an agreed component of an 8½% package. Mr Calder's commentary picks up the points where this extra £10 would make a significant difference to the figures.

The main points to come out of the tables are:

# Improvements over 1982/83

#### Income Tax:

Cash reductions in tax bills (on a static basis) of £1.27 per week for the single basic rate payer, and £1.96 for the married man on basic rate (£2.02 reduction if the married man gets 8½% plus £10).

Average rate reductions throughout the income range - biggest reductions for the lowest (and highest) paid.

# Tax and NIC

Cash reductions in tax and NIC (on a static basis) for

- all <u>contracted-in taxpayers</u> (except singles around 1½ average earnings)
- all contracted-out taxpayers (except singles and married around 1 average earnings).

- all contracted-in taxpayers
- single contracted out taxpayers up to ¾ average earnings (the majority of the group)
- married contracted out taxpayers, except those around 1½ average earnings.

# Real Net Incomes after tax and NIC (not covered by the tables) will be higher for

- all married men except contracted-out around ly times average earnings
- all single people and married women except those contracted-out and in the income range between just below average earnings and some way above 1½ average earnings.

# Unfavourable comparisons with 1982/83

The only difficult area is tax and NIC.

(a) On a static comparison: Contracted-in single people (and earning wives) lose in cash terms on earnings levels of £228 to £293 per week (£11,850 to £14,700pa). The maximum loss will be 63p per week. Contracted-out single people lose in cash terms over a slightly wider range of incomes. The maximum loss will be £1.04 per week.

Contracted-in married men do not lose in cash terms, though the gain is only 6p per week in the income range around £12,000-£14,700. But contracted-out married men over this range of incomes (and slightly wider) will lose up to 35p per week.

- (b) On a dynamic comparison no contracted-in taxpayer will lose ie the % of earnings going in tax and NIC will not increase in 1983/84. But the % of earnings going in tax and NIC will be higher than in 1982/83 for
  - contracted-out single and married women from around average earnings upwards
  - contracted-out married taxpayers around 1½ times average earnings.

On a preliminary estimate rather more than half of men are contracted-in, and around 60% of women. The number of 'losers' should be a relatively small proportion of the total population, the amount of the loss will be fairly small, and the group affected is (largely) once that does relatively well on international comparisons. For those with children, the November increase in CB should also help. Nevertheless, it is potentially a sensitive area, and you will want as much detail on it as possible before the Budget. None of the packages we are looking at will get us to a 'no-loser' position on this point of comparison, though a 10% package would of course reduce the amount of the loss, and would reduce the number of losers. only way of avoiding it - within the PSBR costs we are contemplating would be to spend money on a rate reduction instead of on threshold increases. A switch of resources to a rate reduction would, of course, have extensive repercussions and give a less favourable comparison at a number of important points (eg the tax, and tax/NIC, burden on the lower paid).

# Comparisons of 6%, 8½% and 10% packages

We will be providing a detailed comparison of the effects of these three packages by the weekend. This will cover the 'target point' comparisons with 1978/79, as well as with 1982/83.

#### Other points

We will be letting you have further notes on:

- Higher rates the agreed base-line at your meeting was that higher-rate thresholds should go up in line with the main allowances. But we volunteered a note on smaller increases which would, on some points of comparison,

show the lower paid as doing better from the Budget than the highest paid;

Age allowance - the questions here are whether age allowance is increased by the same as the main allowances, or by less, and the level of the income limit. We will cover this in the detailed submission on the three packages.

NB For the avoidance of doubt, the tables and commentary in the mock-up of the press release assume that higher rates and age allowance (and its income limit) are increased by the full 8½%.

(I R SPENCE)

#### BUDGET PRESS NOTICE - SPECIMEN INCOME TABLES

- 1. Attached are tables corresponding broadly to those we put out last year as part of the press notice to describe the Budget's effects. The tables are based on the 8½% package of main allowance and threshold increases. When published on Budget Day, they would be prefaced by about three pages of text describing the main proposals for income tax and specific duties with a short introduction to the tables themselves.
  - 2. Some of the tables include the effects of the NIC changes. In previous years, the increases in NIC have been similar for both contracted-in and contracted-out employees and we have produced tables only for the contracted-in. This year, given the steeper rise in contribution rates for the contracted-out, we think it may be necessary to include tables for both groups and these are included in the attached material.
  - 3. There may well be other developments which will need to be made to the tables either to provide support for positive points which Ministers will wish to make about the Budget proposals during debate or to avoid Opposition charges of concealing any embarrassing features. It may, for example, be useful to include some comparisons with 1978-79 (at present the tables show 1983-84 in comparison only with 1982-83); or to include a table showing changes in real net income. We shall be exploring these aspects during the coming days and shall, of course, be making a more detailed submission on the precise form of the press notice once the decision on the income tax package has been taken. The attached tables represent the minimum that commentators and the public will expect to see as supporting material on Budget Day.
  - 4. The tables fall into two groups. First come <u>static</u> comparisons (tables 1-7). These tables show comparisons between 1982-83 and 1983-84 at <u>fixed</u> levels of income. They can be looked upon as comparing the position immediately

immediately before with the position after the Budget measures come into effect. An alternative interpretation of the static tables is that they show the change in tax bills at a given level of income in 1983-84 compared to the tax that would have been payable in that year, if 1982-83 rates and allowances had remained in force.

- The second set (tables 8-10) show dynamic comparisons that is they allow for changing levels of income between 1982-83 and 1983-84. In deciding the final form of these tables, an important decision will have to be taken on the illustrative percentage increase in earnings between 1982-83 The attached tables have been compiled on the and 1983-84. assumption of an increase of 62%. This is the working assumption given to the Government Actuary last Autumn; and it is likely to be the only published official figure for earnings in 1983-84 at Budget time. It is however about l percentage point below the earnings growth, of about 7½%, forecast both in last Autumn's internal forecast and this The significance of the choice of earnings growth lies mainly in its effect on average rates of tax. higher the illustrative increase taken for gross earnings, the higher the average rate will be in 1983-84, affecting comparisons of "burden" or "level" of taxation. other hand, a higher earnings assumption leads to greater increases in real net income. Last year the tables were based on the Government Actuary's working assumption which was about 12 percentage points below the internal January forecast (and the outturn).
- 6. The tables in the press-notice are all "hypothetical". They assume, for example, that people are entitled only to the appropriate personal allowance, they ignore all social security benefits other than child benefit and the dynamic tables assume that everyone's earnings grow by the same percentage  $(6\frac{1}{2}\%)$  between this year and next year. Nor do they show how many taxpayers or families might be expected

to be found at the various levels of earnings. Elaboration of points such as these is normally left to supplementary briefing.

7. The main points emerging from the attached tables are below.

## Static Tables

- 8. Tables 1 and 2 show the <u>reduction in income tax</u> for single and married men in annual terms. The cash value of the increase in allowances is constant for all those currently paying at the basic rate £66 for single people and earning wives and £102 for married men. A further increase of £10 in the married allowance would give married men a saving in tax of £105 (just over £2 per week).
- 9. These tables bring out the large cash reductions in tax bills which go to higher-rate payers (up to £957 for the single and £1,029 for married men). These reductions do not, of course, appear so large when expressed as a percentage of the 1982-83 tax bill. A column of these percentages could be added to the tables; and it might be important to do so if, in the final package, increases in higher rate thresholds had been held below 8½%, precisely in order to avoid the impression of over-generosity to the rich. However, there would be no disguising the small percentage reduction in tax bills for those towards the upper end of the basic rate band (gross incomes from about £10,000 to £14,000) who will also be worst affected by the NIC increases. Examples of percentage reductions in tax bills are:

Income (£)	Single	Married
4,000	9.0	21.9
8,000	3.4	6.1
12,000	2.1	3.6
20,000	6.1	7.5
40,000	5.6	6.2

¥

- 10. Table 3 shows similar figures for the elderly. The reductions in the gain above £8,000 are the result of the tapering out of the age allowance above the income limit.
- 11. Tables 4 and 5 repeat the material of tables 1-3 in weekly terms. As mentioned above, a £10 increase in the married allowance would increase the gain to the married basic ratepayer from £1.96 to £2.02.
- 12. The effects of income tax and NIC combined are shown in weekly terms in table 6(a) (contracted-in) and table 6(b) (contracted-out). In table 6(a), for the single contracted-in employee, the gain of £1.27 per week from income tax reductions shown in table 4 is steadily eroded by the NIC increase as earnings rise. The range of earnings over which contracted-in single people lose is from £228 per week to £282.55 (around 1½ times the male average and £11,850 to £14,700 in annual terms). The maximum loss is 63p per week.
- 13. None of the married contracted-in lose in cash terms; but between earnings of £235 to £293.20 per week (£12,220 to £15,250 per year) the net gain is no more than 6p per week.
- 14. The position for the contracted-out (table 6(b)) is broadly similar. Single people lose a maximum of £1.04 over a similar range of earnings as in paragraph 12 above; and married men around  $1\frac{1}{2}$  times average earnings also lose a maximum of 35p per week.
- 15. The combined effect of income tax, NIC and child benefit changes are in tables 7(a) (contracted-in) and 7(b) (contracted-out) for a married man with 2 children. Each table splits 1983-84 into two parts to show the effect of the November 1983 uprating of child benefit (assumed for illustration to be £6.50 per week).
- 16. Again, the NIC increases reduce the cash gain from the income tax reductions almost to nothing for the contracted-in at around  $l_2^1$  times average earnings and lead to a net loss

for the contracted-out. However, an increase in child benefit to £6.50 from November 1983 would mean that contracted-in two child couples would be at least £1.36 per week better off (contracted-out at least 95p per week better off) with cash gains of over £3 for the low paid.

#### Dynamic Tables

- 17. Percentage increases in net income after tax between 1982-83 and 1983-84 are shown in table 8; while tables 9(a) and 9(b) show percentage changes in net income after tax and NIC (table 9(a) for the contracted-in and 9(b) for the contracted-out). These tables all assume that earnings grow by  $6\frac{1}{2}$  per cent between 1982-83 and 1983-84.
- 18. There are two important points of comparison in these tables. If the percentage increase in net income is <u>less</u> than the assumed increase in gross earnings ( $6\frac{1}{2}$ % ), then the average rate of tax (or tax and NIC) will <u>increase</u> between the two years. And if it is less than the forecast increase in retail prices ( $6\frac{1}{2}$ %), real income after tax (or after tax and NIC) will fall.
- 19. The main focus of interest for the 8½% package is in table 9(a). At a+1 levels of earnings, assuming that earnings increase by 6½% between 1982-83 and 1983-84, the average rate of tax and NIC for the contracted-in will be no greater in 1983-84 than in 1982-83. As in the static tables 5, 6 and 7, the crucial range of earnings is around 1½ times the average. For example, for the single, at £12,000 table 9(a) shows the average rate at 34.4% in both years and for the married at 32.1% in 1982-83 and 32.1% in 1983-84.
- 20. Paragraph Sabove pointed out that the assumption of a higher earnings growth would lead to an increase in average rates. We are currently investigating whether the claim, that average rates of tax and NIC had not increased at any level of earnings between 1982-83 and 1983-84, still stands if earnings are assumed to increase by 7½%.

- 21. Even with a 6½% earnings growth, table 9(b) shows earnings levels at which average rates of income tax and NIC for the contracted-out increase between 1982-83 and 1983-84.
- 22. Tables 10(a) and 10(b) show the dynamic effects of the income tax and NIC changes for two earner couples. The range of incomes which can be shown is limited. If both couples are contracted-in, table 10(a) shows increases in net income of about 7½% on joint incomes of £160 per week falling to just over 6½% where both spouses are close to 1½ times average male earnings. Table 10(b) shows some cases where both spouses are contracted-out of an increase in average rate of tax and NIC, again where both couples earn around 1½ times the average.



J R CALDER 7 February 1983

MARRIED COUPLES - HUSBAND AND WIFE BOTH WORKING - INCOME ALL EARNED COMPARISON OF INCOME AFTER TAX AND NATIONAL INSURANCE CONTRIBUTIONS IN 1981-83 AND 1983-84, WHERE EARNINGS INCREASE BY 6.5 PER CENT

NIC : CONTRACTED OUT

EARNINGS GROWTH 6.5%

WEEKLY I IN 1982-		CHARG IN 19	E 982-83	*	ADJ. WEEK IN 198		IME ,	PROP IN 1	08ED CH 983-84	IARGE	PERCENTAGE CHANGE IN
HUSBAND W	IFE JOINT	INC TAX	NIC	% OF INCOME TAKEN IN TAX & NIC	1E HUSBANI	) WIFE	TNIOL	INC TAX	NIC	% OF INCOME TAKEN IN TAX & NIC	INCOME TAX AFTER TAX AND NIC
<b>ተ.</b> ምШ	.PU _f.PU	4.PW	€.PH	<b>"</b> /	£ . 단네	<b>ቲ</b> ≁ Եጠ	ቴ.ዮШ	£.PW	£.PW	%	″
120.00 40 80 100 160	0.00 140.00 0.00 200.00 0.00 220.00 0.00 280.00	24.87 36.87 42.87 60.87	11.48 13.98 15.23 18.98 21.48	22.7 25.4 26.4 28.5 29.5	127.80	85.20 106.50 170.40	170.40 213.00 234.30 298.20 340.80	24.75 37.53 43.92 63.09 75.87	13.07 15.99 17.45 21.82 24.74	22.2 25.1 26.2 28.5 29.5	7 • 2 6 • 9 6 • 8 6 • 6 6 • 4
160.00 40 B0 100 160	0.00 200.00 0.00 240.00 0.00 260.00 0.00 320.00 0.00 360.00	36.87 48.87 54.87 72.87	13.98 16.48 17.73 21.48 23.98	25.4 27.2 27.9 29.5 31.3	170.40	85.20 106.50 170.40	213.00 255.60 276.90 340.80 383.40	37.53 50.31 56.70 75.87 90.13	15.99 18.91 20.37 24.74 27.66	25.1 27.1 27.8 29.5 30.7	6.9 6.7 6.6 6.4 7.3
80 100 160	0.00 240.00 0.00 280.00 0.00 300.00 0.00 360.00	60.87 66.87 88.54	16.48 18.98 20.23 23.98 26.48	27.2 28.5 29.0 31.3 32.1	213.00	85.20 106.50 170.40	255.60 298.20 319.50 383.40 426.00	63.09 69.48	18.91 21.82 23.28 27.66 30.58	27.1 28.5 29.0 30.7 32.3	6.7 6.6 6.5 7.3 6.1
8· 10 16	0.00 290.00 0.00 330.00 0.00 350.00 0.00 410.00 0.00 450.00	76.54 84.54 104.94*		29.3 30.3 31.7	266.25	85.20 106.50 170.40	308.85 351.45 372.75 436.65 479.25	79.07	20.41 23.33 24.79 29.17 32.09	28.1 29.1 29.7 32.0 32.4	6.6 6.8 7.4 6.2 6.1

## NOTES:

- (1) THE ADJUSTED INCOMES SHOWN FOR 1983-84 ARE FOR ILLUSTRATION THEY HAVE BEEN OBTAINED BY INCREASING THE CORRESPONDING INCOMES IN 1982-83 BY 6.5%
- (2) NATIONAL INSURANCE CONTRIBUTIONS ARE AT THECLASS 1 STANDARD RATE FOR EMPLOYMENT CONTRACTED OUT OF OF THE STATE ADDITIONAL (EARNINGS RELATED) PENSION SCHEME



TABLE 10 (G)

NIC : CONTRACTED IN EARNINGS GROWTH 6.5%

MARRIED COUPLES - HUSBAND AND WIFE BOTH WORKING - INCOME ALL EARNED COMPARISON OF INCOME AFTER TAX AND NATIONAL INSURANCE CONTRIBUTIONS IN 1982-83 AND 1983-84, WHERE EARNINGS INCREASE BY 6-5 PER CENT

	WEEKL	Y INCO	ME	CHAR	GE =	-4	ADJ. WEEK	(LY ÍNC	OME	: PROI	POSED CH	HARGE	
	IN 19	82-83		IN 1	982-83		IN 198	33-84		IN	1983-84		PERCENTAGE:
) 8							17						CHANGE IN
						% OF INCOM	E *					% OF INCOME	INCOME TAX
				INC		TAKEN IN		¥		INC		TAKEN IN	AFTER TAX
16	HUSBANI	) WIFE	THIOL	TAX	NIC	TAX & NIC	HUSBANI	) WIFE	THIOL	TAX	NIC	TAX & NIC	AND NIC
	£.FW	£.PW	£.FW	£.FW	£.FW	%	£.FW	£.PW	£.FW	£.FW_	£.FW	7.	%
	120.00	40.00	140.00	24.87	14.00	24.3	127.80	42.60	170.40	24.75	15.34	23.5	7.6
		80.00	200.00	36.87	17.50	27.2	-	85.20	213.00	37.53	19.17	26.6	7.3
		100.00	220.00	42.87	19.25	28.2		106.50	234.30	43.92	21.09	27.7	7+2
		160.00	280.00	60.87	24.50	30.5	ı	170.40	298.20	63.09	26.84	30.2	7.0
		200.00	320.00	72.87	28.00	31.5	ū	213.00	340.80	75.87	30.67	31.3	6.9
	160.00		200.00		17.50	27.2	170.40	42.60	213.00	37.53	19.17	26.6	7.3
		80.00	240.00	48.87	21.00	29.1		85.20	255.60	50.31	23.00	28.7	7.1
		100.00	260.00	54.87	22.75	29.9		106.50	276.90	56.70	24.92	29.5	7.1
			320.00		28.00			170.40	340.80	75.87	30.67	31.3	6.9
		200.00	360.00	88.54	31.50	33.3	1.9	213.00	383.40	90.13	34.51	32.5	7.8
	200.00		240.00		21.00	29.1	213.00	42.60	255.60	50.31	23.00	28.7	7.1
			280.00		24.50	30.5		85.20	298.20	63.09	26.84	30.2	7.0
			300.00		26.25	31.0		106.50	319.50	69.48	28.76	30.7	6 * 9
			360.00		31.50	33.3		170.40	383.40	90.13	34.51	32.5	7 • 8
		200.00	400.00	101.94*	35.00	34.2		213.00	426.00	107.20*	38.34	34.2	6.6
	250.00	40.00	290.00	63.87	22.75	29.9	266,25	42.60	308.85	66.29	24.98	29+6	7.0
			330.00		26.25	31.1		85.20	351.45	79.07	28.82	30.7	7.2
			350.00		28.00	32.2		106.50	372.75	85.87	30.74	31.3	7.9
		160.00	410.00	104.94*	33.25	33.7		170.40	436.65	110.40*	36.49.	33.6	6 • 6
		200.00	450.00	116.94*	36.75	34.2		213.00	479.25	123.18*	40.32	34.1	6 • 6

# NOTES:

- THE ADJUSTED INCOMES SHOWN FOR 1983-84 ARE FOR ILLUSTRATION THEY HAVE BEEN (1) OBTAINED BY INCREASING THE CORRESPONDING INCOMES IN 1982-83 BY 6,5%
- (2) NATIONAL INSURANCE CONTRIBUTIONS ARE AT THECLASS 1 STANDARD RATE FOR EMPLOYMENT NOT CONTRACTED OUT OF THE STATE ADDITIONAL (EARNINGS RELATED) PENSION SCHEME

TABLE 1

# SINGLE PERSONS - ALL EARNED INCOME - ANNUAL FIGURES

	Charse f	or 1982-83	Proposed charge for 1983-84				
Income	Income tax	Percentase of total income taken in tax	Income tax	Percentage of total income taken in tax	Reduction in tax after proposed changes		
£	£	per cent	£	per cent	£		
2000	130	6.5	64	7 7			
2500	280	11.2		3.2	66		
3000	430	14.4	214	8.4	66		
4000	730	18.3	364	12.2	66		
5000	1030	20.6	6648	16.6	66		
6000	1330	22.2	964	19.3	66		
7000	1630	23.3	1264	21.1	66		
8000	1930	24.1	1564	22.4	66		
9000	2230	24.8	1864	23.3	66		
10000	2530	25.3	2164	24.1	66		
12000	3130		2464	24.6	66		
14000	3730	26.1 26.6	3064	25.5	66		
16000	4494	28.1	3664	26.2	66		
18000	5361		4264	26.7	230		
20000	6261	29.8	5026	27.9	335		
25000	8727	31.3	5877	29.4	384		
30000		34.9	8197	32.8	530		
40000	11384	37.9	10697	35.7	687		
50000	17231	43.1	16274	40.7	•		
20000	23231	46.5	22274	44.5	957		
			j	* * *	957		

TABLE 2

MARRIED COUPLE - ALL EARNED INCOME - ANNUAL FIGURES

Charge for 1982-83 Proposed charge for 1983-84

Income Income tax Percentage of Income tax Percentage of Reduction

Income	Income tax	Percentage of total income	Income tax	total income	Reduction in tax after
		taken in tax	× .	taken in tax	proposed
			U 92		chanses
£	£	ser cent	£	ser cent	£
2500	17	0.7	. 0	0.0	17
3000	166	5.6	:64	2.2	102
4000	466	11.7	364	9.1	102
5000	766	15.3	664	13.3	102
6000	1066	17.8	964	16.1	102
7000	1366	19.5	1264	18.1	102
8000 _	1666	20.8	1564	19.6	102
9000	1966	21.9	1864	20.7	102
10000	2266	22.7	2164	21.6	102
12000	2866	23.9	2764	23.0	102
14000	3466	24.8	3364	24+0	102
16000	4142	25.9	3964	24.8	178
18000	4965	27.6	4626	25.7	339
20000	5865	29.3	5427	27.1	438
25000	8287	33.2	7697	30.8	590
30000	10900	36.3	10197	34.0	703
40000	16703	41.8	15674	39.2	1029
50000	22703	45.4	21674	43.3	1029

Calculations assume that only the husband has earned income.

TABLE 3
ELDERLY SINGLE AND. MARRIED COUPLES ALL EARNED INCOME - ANNUAL FIGURES

	Charse f	for 1982-83	Proposed cha	rse for 1983-84	
Income	Income tax	Percentage of total income taken in tax	Income tax	Percentage of total income taken in tax	Reduction in tax after proposed chanses
£	£	Per cent Single PERSONS	£	rer cent	£
2500	ELDERLY 129	5.2	42	1.7	87
				6.4	87
3000	279	9.3	192 342	9 • 8	87 87
3500	429	12.3	492	12.3	87
4000	579	14.5			87
5000	879	17.6	792 1092	15.8 18.2	87 87
6000	1179	19.7	1392	19.9	147
7000	1539	22.0			159
8000	1931	24.1	1772	22.2	99
10000 12000	2530 3130	25.3 26.1	2464 3064 -	24.6 25.5	66
1,2000		MARRIED COUPLE		ž. J. ♦ J	50
			200 11 2000		
3500	62	1.8	0	0.0	62
4000	211	5.3	73	1.8	138
5000	511	10.2	373	7.5	138
6000	811	13.5	673	11.2	138
7000	1171	16.7	973	13.9	198
8000	1666	20.8	1353	16.9	313
10000	2266	22.7	2164	21.6	102
12000	2866	23.9	2764	23.0×	102

For incomes above these levels, the figures are the same as those in Tables 1 and 2.

11. Calculations assume That only the husband has earned income.

TABLE 4

# SINCLE AND MARRIED COUPLES-ALL EARNED INCOME - WEEKLY FIGURES

	Charse f	or 1982-83	Proposed cha	rse for 1983-84	
Income	Income tax	Percentage of total income taken in tax	Income tax	Percentage of total income taken in tax	Reduction in tax after proposed changes
£	£	per cent	£	ser cent	£
	- 11/0 - 7 -	PERSONS	A 20	0.57	1.27
35.00	1.47	4.20	0.20	4.25	1.27
40.00	2.97	7.43		9.40	1.27
50.00	5.97	11.94	4.70 7.70	12.83	1.27
60.00	8.97	14.95	13.70	17.13	1.27
80.00	14.97	18.71	19.70	19.70	1.27
100.00	20.97	20.97 22.48	25.70	21.42	1.27
120.00	26.97	23.55	31.70	22.64	1.27
140.00	32.97	24.36	37.70	23.56	1.27
160.00	38.97 44.97	24.98	43.70	24.28	1.27
180.00	50.97	25.49	49.70	24.85	1.27
200.00	56.97	25.90	55.70	25.32	1.27
220.00 240.00	62.97	26.24	61.70	25.71	1.27
300.00	83.34	27.78	79.70	26.57	3.64
350.00	104.82	29.95	98.19	28.05	6.63
270.00		Couples			
			*****	19 9	0.00
50.00	0.89	1.78	0.00	0.00	0.89
60.00	3.89	6 + 48	1.93	.3.22	1.96
80.00	9,89	12.36	7.93	9.91	1.96
100.00	15.89	15.89	13.93	13.93	1.96
120.00	21.89	18.24	19.93	16.61	1.96.
140.00	27.89	19.92	25.93	18.52	1.96
160.00	33.89	21.18	31.93	19.96	1.96
180.00	39.89	22.16	37.93	21.07	1.96 1.96
200.00	45.89	22.95	43,93	21.97	1.96
220.00	51.89	23.59	49.93	22.70	
240.00	57.89	24.12	55.93	23.30	1.96
300.00	76.57	25.52	73.93	24+64	2.64
350.00	97.21	27.77	90.50	25.86	6.71

TABLE 5

ELDERLY SINGLE AND MARRIED COUPLES - INCOME ALL EARNED - WEEKLY FIGURES

Charse for 1982-83 Proposed charse for 1983-84

Income	Income tax	Percentage of total income taken in tax	Income tax	Percentage of total income taken in tax	Reduction in tax after, proposed chandes
f 50.00 60.00 80.00 100.00 120.00 140.00	£ ELOFRLY S 3.05 6.05 12.05 18.05 24.05 32.28 38.97	Per cent  1NGLE PERSONS  6.10  10.08  15.06  18.05  20.04  23.06  24.36	£ 1.38 4.38 10.38 16.38 22.38 28.38 37.15	2.76 7.30 12.98 16.38 18.65 20.27 23.22	£ 1.67 1.67 1.67 1.67 1.67 1.67 1.67 3.90 1.82 1.27
200.00	50.97 ELDERLY	25.49 MARRIED COUPL	49.70	24+85	
80.00	4.98	6.23	2.33	2.91	2.65
100.00	10.98	10.98	8.33		2.65
120.00	16.98	14.15	14.33		2.65
140.00	25.21	18.01	20.33		4.88
160.00	33,89	21.18	29.10	18.19	4.79
200.00	45.89		43.93	21.97	1.96

For incomes above these levels, the figures are the same as those in Table 4.

(1) Calculations assume That only the hus hand has earned income.



# SINGLE AND MARRIED COUPLES - INCOME ALL EARNED - WEEKLY FIGURES INCOME TAX AND NATIONAL INSURANCE CONTRIBUTIONS NIC - CONTRACTED - IN

			NIC - CON	TRACTED - I	<u>14</u>		
	Charge	e for 198 <b>1</b>		Proposed/0		r 1983/84	Change in Income After tax and NIC
Income	Income tax	NIC		Income tax	NIC	Net Income After Tax and NIC	cax and Nic
EP.W.	£P.W.	£P.W.	£P.W.	£P.W.	£P.W.	£P.W.	EP.W.
35.00 40.00 50.00 60.00 80.00 100.00 120.00 140.00 180.00	1.47 2.97 5.97 8.97 14.97 20.97 26.97 32.97 38.97	3.06 3.50 4.38 5.25 7.00 8.75 10.50 12.25 14.00 15.75	30.47 33.53 39.66 45.78 58.03 70.28 82.53 94.78 107.03 119.28	0.20 1.70 4.70 7.70 13.70 19.70 25.70 31.70 37.70 43.70	3.15 3.60 4.50 5.40 7.20 9.00 10.80 12.60 14.40 16.20 18.00	31.65 34.70 40.80 46.90 59.10 71.30 83.50 95.70 107.90 120.10 132.30	1.18 1.17 1.15 1.12 1.07 1.02 0.97 0.92 0.87 0.82 0.77
200.00 220.00 240.00 300.00 350.00	50.97 56.97 62.97 83.34 104.82 MARR	17.50 19.25 19.25 19.25 19.25 IED COUPLE	131.53 143.78 157.78 197.41 225.93	55.70 61.70 79.70 98.19	19.80 21.15 21.15 21.15 4.50	144.50 157.15 199.15 230.66	0.72 -0.63 1.74 4.73
50.00 60.00 80.00 100.00 120.00 140.00 180.00 220.00 240.00 350.00	3.89 9.89 15.89 21.89 27.89 33.89 39.89 45.89 51.89 57.89	4.38 5.25 7.00 8.75 10.50 12.25 14.00 15.75 17.50 19.25 19.25 19.25	50.86 63.11 75.36 87.61 99.86 112.11 124.36 136.61 148.86 162.86 204.18	1.93 7.93 13.93 19.93 25.93 31.93 37.93 43.93 49.93 55.93 73.93	5.40 7.20 9.00 10.80 12.60 14.40 16.20 18.00 19.80 21.15 21.15	52.67 64.87 77.07 89.27 101.47 113.67 125.87 138.07 150.27 162.92 204.92 238.35	1.81 1.76 1.71 1.66 1.61 1.56 1.51 1.46 1.41 0.06 0.74 4.81

Employees' National Insurance Contributions are at the Class 1 standard rate for employment not contracted out of the State additional (earnings related) pension scheme.

SINGLE AND MARRIED COUPLES - INCOME ALL EARNED - WEEKLY FIGURES - INCOME TAX AND NATIONAL INSURANCE CONTRIBUTIONS

CONTRACTED OUT NIC Change in Proposed charge for 1983/84 Incomé After Charge for 1981/83 tax and NIC Net Income Income NIC Income tax Net Income NIC Income tax After Tax After Tax and NIC and NIC EP.W. EP.W. EP.W. EP.W. EP.W. EP.W. EP.W. EP.W. SINGLE PERSONS 1.09 31.70 3.10 0.20 30.61 2.92 1.47 1.07 34-86 35.00 1.70 3.44 33.79 2.97 3.24 1.01 40.00 4-1-18 4.12 4.70 40.17 3.86 5.97 0.95 47.49 50.00 4.81 7.70 4.49 46.54 0.83 8.97 60.12 60.00 6.18 13.70 5.74 59.29 14.97 0.71 72.75 80.00 7,55 19.70 6.99 72.04 0.59 85.38 20.97 8.42 100.00 84.79 25.70 8.24 0.4.7 98.01 26.97 120.00 10.29 97.54 31.70 9.49 0.35 32.97 110.64 110.29 140.00 11.66 37.70 i0.74 0.23 38.97 123.27 123.04 160.00 13.03 43.70 11.99 0.11 135.90 44.97 135.79 180.00 14.40 49.70 1324 -0.01 50.97 148.53 148.54 15.77 200.00 55.70 14.49 -1.04 161.50 56.97 220.00 16.80 16254 61.70 1.33 14.49 62.97 20217 203.50 240.00 16.80 79.70 14:49 4.32 83.34 230.69 16.80 235.01 300.00 14.49 98.19 104.82 350.00 MARRIED COUPLES (1) 0.63 45.88 0.00 4.12 45.25 0.89 386 50.00 164 53.26 51.62 1.93 4.81 3.89 4.49 60.00 1.52 65.89 7.93 64.37 6.18 5.74 9.89 80.00 1.40 78.52 77.12 13.93 7.55 69.3 15.89 100.00 1.28 91.15 89.87 3.24 19.93 9 92 21.89 1.16 120.00 103.78 102.62 25.93 10.29 9.49 27.89 1.04 140.00 115.37 186.41 10.74 31.93 11.66 0.92 33.89 160.00 128.12 11.99 129.04 37.93 13.03 08.0 39.89 180.00 140.87 141.67 13,24 14.40 0.68 43.93 45.89 200.00 153.62 154.30 15.77 14.49 49.93 -0.35 51.89 220.00 167.62 167.27 16.80 14 49 55.93 0.33 57.89 240.00 208.94 16.80 73.93 209.27 14.49 76.57 4.40 300.00 238.30 90.50 16.80 242.70 14.49 97.21 350.00

Employees' National Insurance Contributions are at the Class 1 standard rate for employment contracted out of the State additional (earnings related) pension scheme.

*		y income cost Nove		'83	Weekly income in 1983/84 up to November 1983					Weekly income in 1983/84 post November 1983		
Weekly earnings	Child benefit	Income tax	NIC	Net income	Child benefit	Income tax	NIC	Net income	Change compared to 1982/83 post November, in income after child benefit, tax and NIC	Child benefit	Net income	Change compared to 1982/83 post November, in income after child benefit, tax and NIC
£ 50.00 60.00 80.00 100.00 120.00 140.00 180.00 220.00 240.00 350.00	11.70 11.70 11.70 11.70 11.70 11.70 11.70 11.70 11.70	£ 0.89 3.89 9.89 15.89 21.89 27.89 33.89 39.89 45.89 51.89 57.89 76.57	£ 4.38 5.25 7.00 8.75 10.50 12.25 14.00 15.75 17.50 19.25 19.25 19.25	£ 56.43 62.56 74.81 87.06 99.31 111.56 123.81 136.06 148.31 160.56 174.56 215.88	11.70 11.70 11.70 11.70 11.70 11.70 11.70 11.70 11.70 11.70	£ 0.00 1.93 7.93 13.93 19.93 25.93 31.93 49.93 49.93 55.93 73.93	£ 4.50 5.40 7.20 9.00 10.80 12.60 14.40 16.20 18.00 19.80 21.15 21.15	£ 57.20 64.37 76.57 88.77 100.97 113.17 125.37 137.57 149.77 161.97 174.62 216.62 250.05	£ 0.77 1.81 1.76 1.71 1.66 1.61 1.56 1.51 1.46 1.41 0.06 0.74 4.81	£ 13.00 13.00 13.00 13.00 13.00 13.00 13.00 13.00 13.00 13.00	£ 58.50 65.67 77.87 90.07 102.27 114.47 126.67 138.87 151.07 163.27 175.92 217.92 251.35	£ 2.07 3.11 3.06 3.01 2.96 2.91 2.86 2.81 2.76 2.71 1.36 2.04 6.11

#### Notes

Net income is earnings, less tax and national insurance contributions, plus child benefit. It does not include any means tested benefit. It is assumed that only the husband is earning.

National insurance contributions are at the standard Class 1 rate for employment <u>not</u> contracted out of the state additional (earnings related) pension scheme.

Single parent families have the same net weekly income as married couples on the same weekly earnings except that a single parent families have the same net weekly income as married couples on the same weekly earnings except that a single parent families have the same net weekly income as married couples on the same weekly earnings except that a single parent families have the same net weekly income as married couples on the same weekly earnings except that a single parent families have the same net weekly income as married couples on the same weekly earnings except that a single parent received for extra benefit per week from November 1982 and will receive for extra per week from November 1983.

Ch 1 Benefit The rate up to November 1983 is £11.70 per week (£5.85 per child) and will then be increased by £1.30 per week (£5.85 per child). to £13.00 (6.50 per child)

# NIC! CONTRACTED OUT

												<del></del>
		ly income post Nover		83			y income o Novembe	Weekly income in 1983/84 post November 1983				
Weekly earnings	Child benefit	Income tax	NIC	Net income	Child benefit	Income tax	NIC	Net income	Change compared to 1982/83 post November, in income after child benefit, tax and NIC	Child benefit	Net income	Change compared to 1982/83 post November, in income after child benefit, tax and NIC
£ 50.00 60.00 80.00 100.00 120.00 140.00 160.00 200.00 220.00 240.00 300.00	11.70 11.70 11.70 11.70 11.70 11.70 11.70 11.70 11.70	£ 0.89 3.89 9.89 15.89 21.89 27.89 33.89 39.89 45.89 51.89 57.89 76.57	£ 3.49 5.74 8.24 9.01 13.44 14.49 14.49 14.49 14.49	£ 56.95 63.32 76.07 88.82 101.57 114.32 127.07 139.82 152.57 165.32 179.32 220.64	£ 11.70 11.70 11.70 11.70 11.70 11.70 11.70 11.70 11.70 11.70	£ 0.00 1.93 7.93 13.93 19.93 25.93 31.93 37.93 49.93 55.93 73.93	£ 4.12 4.81 6.18 7.55 8.42 10.29 11.66 13.03 14.40 15.77 16.80 16.80	£ 57.58 64.96 77.59 90.22 102.85 115.48 128.11 140.74 153.37 166.00 178.97 220.97 254.40	f 0.63 1.64 1.52 1.40 1.28 1.16 1.04 0.92 0.80 0.68 -0.35 0.33 4.40	£ 13.00 13.00 13.00 13.00 13.00 13.00 13.00 13.00 13.00 13.00 13.00	£ 58.88 66.26 78.89 91.52 104.15 116.78 129.41 142.41 154.67 167.30 180.27 222.27 255.70	£ 1.93 2.94 2.82 2.70 2.58 2.46 2.34 2.59 2.10 1.98 0.95 1.63 5.70

#### Notes

Net income is earnings, less tax and national insurance contributions, plus child benefit. It does not include any means tested benefit. It is assumed that only the husband is earning.

National insurance contributions are at the standard Class 1 rate for employment contracted out of the state additional (earnings related) pension scheme.

Single parent families have the same net weekly income as married couples on the same weekly earnings except that a single parent families have the same net weekly income as married couples on the same weekly earnings except that a single parent families have the same net weekly income as married couples on the same weekly earnings except that a single parent families have the same net weekly income as married couples on the same weekly earnings except that a single parent families have the same net weekly income as married couples on the same weekly earnings except that a single parent families have the same net weekly income as married couples on the same weekly earnings except that a single parent families have the same net weekly income as married couples on the same weekly earnings except that a single parent families have the same net weekly income as married couples on the same weekly earnings except that a single parent families have been find the same of the same of the same of the same of the same net weekly income as married couples on the same weekly earnings except that a single parent families have been find the same of the same of the same of the same of the same net weekly income as married couples on the same weekly earnings except that a single parent families have been for the same of t

Child Benefit The rate up to November 1983 is £11.70 per week (£6.50 per child) and will then be increased by £1.30 per week (£6.50 per child) to £3.00 (£6.50 per child)

THE RESERVE NAME OF	Charse	for 1982-83	Proposed charge for 1983-84						
Income in 1982-83	Income tax	Percentase of total income taken in tax	Adjusted () income in 1983-84	Income tax	Percentage of total income taken in tax	Percentase chanse in income after tax			
£	£	er cent	<b>€</b>	£	ser cent	ser cent			
- 3-	SINGLE	PERSONS	+1						
2000	130	6.5	2130	103	4.9	8 • 4			
2500	280	11.2	2663	263	9.9	8 . 1			
3000	430	14.4	3195	423	13.2	7.9			
3500	580	16.6	3728	583	15.6	7.7			
4000	730	18.3	4260	742	17.4	7.6			
6000	1330	22.2	6390	1381	21.6	73			
8000	1930	24.1	(8520	2020	23.7	7 • 1			
10000	2530	25.3	10650	2659	25.0	7.0			
15000	4094	27,3	15975	4257	26+6	7 + 4			
20000	6261	31.3	21300	6462	30.3	8.0			
25000	8727	34.9	26625	9010	33.8	8.3			
40000	17231	43.1	42600	17834	41.9	8.8			
50000	23231	46.5	53250	24224	45.5	8 • 4			
	MARRIED	Couples (2)	0						
3000	166	5.6	3195	123	3.8	8.4			
3500	316	9.0	3728	283	7+6	8.2			
4000	466	11.7	4260	442	10.4	8.0			
6000	1066	17.8	6390	1081	16.9	7.6			
8000	1666	20.8	8520	1720	20.2	7.4			
10000	2266	22.7	10650	2359	22.2	7.2			
15000	3766	25.1	15975	3957	24.8	7.0			
20000	5865	29.3	21300	6012	28:2	8.2			
25000	8287	33.2	26625	8510	32.0	8 + 4			
40000	16703	41.8	42600	17234	40.5	8.9			
50000	22703	45.4	53250	23624	44.4	8.5			

<sup>(1)</sup> The adjusted incomes shown for 1983/84 are for illustration. They have been obtained by increasing the corresponding incomes in 1982/83 by 6.5 PER CENT.

<sup>(1)</sup> ASSUMING THAT ONLY THE HUSBAND HAS EARNED INCOME

SINGLE AND MARRIED COUPLES- ALL EARNED INCOME - COMPARISON.WITH 1982-83 WHERE EARNINGS INCREASE BY 6.5 PER CENT BETWEEN 1981/83 AND 1983/84

22703 -

47.4

TABLE


46.4

# INCOME TAX AND NATIONAL INSURANCE CONTRIBUTIONS (NIC ! CONTRACTED IN)

Proposed charge for 1983-84 Charge for 1982-83 Percentage Percentage of NIC : Income tax Adjusted Percentage of Income tax Freeme CHARGE IN N I C total income income in total income INCOME AFTER 1.0 taken in tax 1983-84 1832 -83 taken in tax JIN AHP KIC and MIC E and Mic PER CENT PER CENT Ë PER CENT SINGLE PERSONS 8 3 13.8 7.9 18.9 22:3 7.6 23.1 25.3 24.6 7 5 27.0 26.4 7.4 7.0 P.06 32 7 32.9 34.0 34.0 34.4 34.4 7.2 4:257 34.0 35.5 7.9 36.3 38.9 44.4 8.7 45.6 47.6 84-48.5 MARRIED COUPLES. (3) 8.2 14.3 16.6 17.8 19.4 20 4 7.9 25.9 26.5 29.6 31.1 31.4 32:1 32-2 6.7 31.7 31.8 33 4 34.3 36.1 37.2 8 8 44.3 8 5

adjusted incomes shown for 1983/84 are for illustration. They have been obtained by increasing corresponding incomes in 1982/83 by \* per cent.

ational Insurance Contributions are at the Class 1 standard rate for employment not contracted out (T)of the State additional (earnings related) pension scheme.




# INCOME TAX AND NATIONAL INSURANCE CONTRIBUTIONS (NIC: CONTRACTED OUT)

			· ·	Proposed charge for 1983-84					
(0)	C	harge for	1982-83 *	(i)	*	N11.7	Percentage of	PERCENTAGE	
ьсове эн 832-83	Income tax	K I C	Fercentage of total income taken in tax	Adjusted fr income in 1983-84	icome tax	NIC.	total income taken in tak and Nic Per cent	CHANGE IN INCOME AFTER THX AND NIC YES CENT	
P	$\mathcal L$	P. a	PEK CENT	. L	<u>L</u>	<i>i</i> —	TER CENT		
£ 2000 2500 3000 3500 4000 6000 1200 1500 2500 4000	\$ 130 280 430 580 730 1330 1930 2530 5 3130 6 4094 0 4261 0 8727 0 17231	1NG LE PERS 163 195 226 257 288 413 538 663 753 753 753 753		2130 2662 3195 3727 4260 6390 8520 10650 12780 15975 21300 26625 42600 53250	103 425 583 742 1381 2020 2659 3298 4257 6462 9010 17834 24224	182 219 255 292 328 474 620 766 873 873 873 873	13.4 18.1 21.2 23.5 25.1 29.0 31.0 32.2 32.6 32.1 34.4 37.1 43.9 47.1	8.7 7.4 7.0 6.3 6.1 6.5 7.9 8.2 8.2	
3,000		MARRIED COL	رع) عادد د	• •					
3000 3500 4000 8000 10000 1200 20000 25000 50000	166 316 466 1066 1666 2266 286 3766 5865 0 8287	226 257 288 413 538 663 753 753 753 753	13.1 16.4 18.8 24.6 27.5 29.3 30.2 30.1 33.1 36.2 43.6 46.9	3195 3727 H260 6390 8520 10650 12780 15975 21300 26625 H2600 53250	123 283 442 1081 1720 2359 2998 3957 6012 8510 17234 23624	255 292 328 474 626 873 873 873 873 873	11.8 15.4 18.1 24.3 27.3 30.2 30.2 32.3 42.5 46.0	80 77 75 964 83 706 83	

adjusted incomes shown for 1983/84 are for illustration. They have been obtained by increasing the corresponding incomes in 1982/83 by per cent.

<sup>(2)</sup> ational Insurance Contributions are at the Class 1 standard rate for employment not contracted out of the State additional (earnings related) pension scheme.





FROM: JOHN GIEVE

DATE: 7 February 1983

PRINCIPAL PRIVATE SECRETARY

cc Financial Secretary Economic Secretary Minister of State (R)
Minister of State (C) PCC Mr Burns Mr Cassell Mrs Lomax Mr Odling-Smee Mr Monck Mr Evans Me Sedgwick Mr Shields Mr Riley Mr Ridley Mr French Mr Harris

THE MEDIUM TERM FINANCIAL STRATEGY

The Chief Secretary has read Mr Burns' minute of 3 February and the paper attached to it. He has the following comments.

Objectives - He is content with the revised formulation in para.5 of the paper.

Monetary ranges - Like Mr Burns, he would go for Variant A of Table 2 of the paper.

PSBR - Rather than either of the Variants in Table 5 of the paper, he would favour a path of £8 billion in 1983-84, £7 billion in 1984-85, and £6 billion in 1985-86. This would maintain the downward pressure more convincingly than Variant A but less harshly than Variant B.

Economic assumptions - He favours Variant A in Table 9. He thinks this is better for public expenditure presentation. Variant B may look more ambitious on inflation, but would, in his view, strain credibility excessively.

JG

JOHN GIEVE







FROM: ECONOMIC SECRETARY DATE: 7 FEBRUARY 1983

CHANCELLOR

cc Chief Secretary
Financial Secretary
Minister of State (R)
Minister of State (C)
PCC
Mr Burns
Mr Cassell
Mrs Lomax
Mr Odling-Smee
Mr Monck
Mr Evans
Mr Sedgwick
Mr Shields
Mr Riley
Mr French

Mr Harris

## THE MEDIUM TERM FINANCIAL STRATEGY

After reading Mr Burns' submission of 3 February and the attached paper by MP, it seems to me that this has got to be split into what we want and what we <u>say</u>.

- 2. Firstly, what we want. I am inclined to take issue with the statement in paragraph 4 of the MP paper, which refers to 'the low level of inflation from which we start'. All things are relative, and by the standards of the 1970s that is fair enough. But at any other time that I can recall, a prospect of about 6% a year (if we're lucky) would have been regarded with horror. So I would prefer to be a bit more ambitious if we can.
- This instinct is reinforced by the immediate outlook. It seems to me that there is a relatively high risk of a substantial fall in the oil price. I very much agree with Sir D Wass' comment (at our meeting with the Governor on Friday) that the logical response to such an eventuality, and its possible impact on the exchange rate, is to adjust the <u>fiscal</u> stance. Moreover the latest evidence from the domestic economy, where I feel that the MP paper possibly overstates the impact of dissaving, and understates the impact of lower inflation on (eg) mortgage costs and hence disposable incomes, points the same way. Yet at the same time the low level

- discretionary savings, emphasised by Alan Walters at our most recent funding meeting, also points or so it seems to me to the advisability of a cautious PSBR for 1983-84.
- 4. So I think the case for a somewhat lower PSBR than the £8 billion that we took as our benchmark at Chevening is made out.
- 5. Secondly, what we <u>say</u>. The PSBR path in Table 4 looks distinctly bumpy. If we went for £7½ billion in 1983-84 we would eliminate the upward blip from what we expect to be the outturn in 1982-83. Paragraph 21 suggests that this would be consistent with a small positive fiscal adjustment in 1984-85. For my part, bearing in mind that we are talking about figures a long way inside the margins of error, I would be rather less worried about a marginally higher figure say £7 billion for 1984-85 if that gave us room to offer a slightly more appetising-looking fiscal adjustment for that year: that would also, incidentally, give us a somewhat smoother path on into 1985-86.
- Moving on to the monetary aggregates, we face an awkward quandary over what to do about M1. The forecast suggests that it is likely to move beyond the 7-11% range suggested in the 1982 MTFS. I do not think anybody is seriously suggesting we should go therefore to a higher range for all aggregates: that would give the markets a very undesirable signal. But I thought it was striking how our assembled outside pundits last week sounded pretty unanimous (it was about the only thing they did sound unanimous about) in discounting M1 and homing back on £M3 - even those like Gordon Pepper who last year went overboard on MI's significance. Hence I feel rather more optimistic about our ability to get away with something like a repetition of the 1982 Red Book formula for M1, as suggested in paragraph 18 (a) of Mr Monck's submission of January 26. But given the fragility of the exchange rate, the desirability of giving the right signals to the market about our inflation ambitions, and perhaps most of all the grounds for concern about the possibility of a turn-round in velocity, I would far prefer to see us go for the 6%-10% range in a context which made it clear that we were thinking primarily of £MJ.

- 7. Finally, there are the stated inflation forecasts. as I can see from the 1982 Red Book and its predecessors, precedent requires us to offer RPI forecasts for Q4 1983 on Q4 1982, and Q2 1984 on Q2 1983 (why, I am not entirely clear, but there it is). Given the hazards and worries about later periods, that is obviously quite enough. If I understand it right the MP paper, which talks in terms of GDP deflators, advises us to go for 6% for Q4 1983 on Q4 1982, and I think one has reluctantly to agree that anything better would be unlikely to carry conviction. While the AS had a figure of 5% for the RPI, it would be difficult not to make any allowance for the fall in sterling. Moreover the lower we go for Q4 1983 on Q4 1982, the further we would have to depart from the Treasury internal forecast in order to claim to carry on the good work into the forecast for Q2 1984 on Q2 1983: that, to my mind, is of crucial importance. So I would settle for 6% on the RPI in 1983 and - at worst - 5½%, for Q2 1984 on Q2 1983 (I would far rather go for 5% if we could defend it). we have to give the GDP deflator 'assumptions' for 1984-85 and 1985-86. I would infinitely prefer Assumption B, since Assumption A leaves us in 2 years' time pretty well where we start. it is starkly at variance with the internal forecast, and would lack all credibility unless we go for the lower PSBR option and lower monetary range. Even then it might be wiser to go for  $4\frac{1}{2}\%$  in 1985-86 rather than 4%.
- 8. There is also the phraseology. I am not overwhelmed by MP's suggestion in paragraph 5. The reference to sustainable growth & employment is becoming a little reminiscent of the Brazilian cavalry in 'Road to Rio'; and the reference to inflation has a bit too much of a nuance of saying we have won. I would prefer something more on the lines of:-

"Government policies have already achieved the lowest rate of inflation for more than ten years, and are designed to make possible further progress to stable prices, thereby creating the environment for the restoration of the long-term competitiveness of British industry and commerce, upon which alone a sustainable recovery in employment must depend. The Medium Term Financial Strategy describes the financial framework required for the fulfilment of this objective".

9. As to the exchange rate, I think we should stick with 'no major changes'. It has at least the virtue of consistency.

JOCK BRUCE-GARDYNE

M<sup>2</sup>



FROM: NICHOLAS RIDLEY DATE: 7 February 1983

CHIEF SECRETARY

cc Chancellor
 Economic Secretary
 Minister of State (R)
 Sir D Wass
 Mr Middleton
 Mr Moore
 Mr Robson
 Mr Chivers
 Mr Gordon
 Mr Godber
 Mr French
 Mr Graham - Parly Counsel
 PS/IR

#### CAPITAL ALLOWANCE FOR SELF-CATERING ACCOMMODATION

I have seen Mr Corlett's note to you of 3 February. I think this is going to throw up a lot of anomalies. Apart from those in the Mr Corlett's note (particularly Caravans), there will/fury from the many individuals who own one, two or three cottages which they let out to self catering holiday families. These people have already been protesting strongly to us about their tax treatment - the IIS is their main complaint - so for them to be excluded because they have less than 10 units will infuriate them further. We would probably have to find some concession to placate them, say by treating the rents they receive as earned income.

NICHOLAS RIDLEY



From: P E MIDDLETON 7 February 1983

Chancellor of the Exchequer

#### MTFS

- You might like a short note to provide a guide for tomorrow's The key issue as Mr Burns says in his covering note is the Government's objective on inflation, the numbers that go with this, their credibility in terms of consistency with the inflation objective and the short term implications for output.
- The decisions which are sought are set out on p18 of the MTFS They are: paper.

# MONETARY RANGES (see Table 2)

Retain last year's monetary ranges and extend by a year i. Reduce the centre points by 1% point. or ii.

These are discussed in paras 6-14 of the note. No one argues for Mr Walters favours (ii) above. Mr Burns (i).

outsiders were broadly content with (i) but some inclined to (ii). The Bank incline to (i).

The question is closely related to those in Mr Monck's minute. 3. One of the main arguments for the status quo is that the ranges can, with very little strain encompass all the target aggregates. this may be the point to decide whether or not we want separate targets for different aggregates. Note: if we reduce the MTFS ranges by 1% it will be difficult not to apply the same principle to 1983-84.

#### THE PSBR (see Table 5) В

- Stick to the present MTFS path
- Have a slightly steeper downward progression. Est. 4. on in CST's 8/7/6 (really a wildle outron)
  The tougher option tends to go with the more determined looking counter-inflationary stance shown in lower monetary ranges. it does not have to. Mr Walters inclines to the lower PSBRs - so do I. But the outsiders certainly did not, Mr Burns does not and neither does the Bank. A lower PSBR carries implications for this year's package and the size of the fiscal adjustment in 1984-85.
- C ACCOMPANYING NUMBERS (Table 9)
- We have to put a lot of other numbers with the money and PSBR 5.

See He cord a back d file

The same of the sa and the second contract of the second the same of the sa the second section of the second section is the second section of the second section of the second section is

figures. These are discussed in paras 7-9 of Mr Burns' cover note and 24-39 of the main note. You do not of course have to stick to forecast numbers - either ours or outsiders - they have proved sufficiently wrong to give you a considerable amount of discretion. But you will wish to select a credible set to defend before the Select Committee and others. The danger is that we start talking about precise substitution between lower prices and higher output. The key question in Table 9 is does inflation performance with A look good enough, or credible enough when set alongside the alternative money and PSBR ranges. With B the question is does output performance look credible when set against the policies thought to be necessary to achieve these inflation numbers.

### D OTHER POINTS

- 6. There are two lesser but important issues:
  - i. What we say about objectives (paras 2-5)
  - ii. What we say about the exchange rate (paras 15-17). There are some changes here now that "no major changes" is taken to mean 10% down from now which is not the assumption. "Broadly unchanged" might be better.

#### E GENERAL

7. We want a firm steer on the substantive points so that we can have a go at a draft. You do not have to take final decisions until you see how it looks when set out with an accompanying text.

to be ready by next weekend

P E MIDDLETON

## Note of a Meeting on 7 February 1983

Present:

Chief Secretary

Minister of State (Revenue)

Mr Godber

Mr Reed

Mr Brazier

Mr Battishill - Inland Revenue

Mr Corlett - Inland Revenue

#### CAPITAL ALLOWANCES FOR SELF-CATERING ACCOMMODATION

The Chief Secretary noted that a decision would be taken at the Chancellor's meeting the following week, on whether any tourism measure should be included in the Construction Package. If the Chancellor decided that it should, allowances for self-catering accommodation would seem to be the best option. Mr Corlett's minute of 3 February had raised the general questions that would need to be settled if Ministers decided to go down this route. Taking these points in turn, the Chief Secretary made the following provisional decisions and comments on the scope of the allowance.

# Broad Approach to Self-Catering

The Chief Secretary endorsed the broad scope of the new allowance suggested in paragraph 6 of Mr Corlett's minute. But he noted that there would be particular definitional problems, for instance in including flats within the scope of the scheme. treatment of mixed accommodation blocks (for which there is no direct precedent under existing capital allowance schemes) would raise difficult questions of property law. There was also the question of whether the scheme should provide for balancing adjustments following the sale of units on which an allowance had already been given, or as a consequence of change of use. He noted that all these problems were soluble but would mean substantial legislation - if leisure facilities were included as qualifying expenditure the legislation could exceed 11 pages. This would point to the scope of the scheme being limited by some arbitrary cut-offs, for instance that multi-occupational blocks of flats should not qualify.

# Type of Units which would qualify

- 3. The Chief Secretary envisaged that, in general, a unit -
  - (i) need not include bathroom and cooking facilities;
  - (ii) should be available for letting for a minimum of 4 months during the season (on the same basis as hotels). Although alternative use of the unit outside the season should not, in principle, disqualify the owner from receiving the allowance;

- (iii) that accommodation occupied privately by the owner should not qualify for the allowance;
  - (iv) There should normally be a 4-week limit to the length of time the unit could be let to the same holiday-maker;

# Alterations and Improvements to Existing Buildings, and Purchase of Secondhand Buildings

4. The Chief Secretary thought that allowance should be available for conversions, alterations and purchase of secondhand units. The latter being defined as a unit already in use as holiday accommodation. An allowance for alteration and conversions may give rise to the criticism that it would increase the shortage of residential accommodation in some rural areas. This was however unlikely to be a problem in practice. The intention that the allowance would be available only on complexes of ten or more units defined to a site (perhaps by using the curtilage definition used for DLT purposes) would be a limiting factor of the number of dwellings that could qualify. Another possibility would be to exclude from the scheme accommodation in use as permanent residential accommodation within a defined preceding period.

### Leisure Complexes

5. The Chief Secretary thought that there should be a monetary limit on the total of qualifying leisure facilities. This could reasonably be set at 1/3 or 1/2 the value of the accommodation units on the site in question.

#### Implications for the Hotel Allowance

6. The Chief Secretary thought that the 10 letting bedroom requirement for qualifying hotels should be retained. But the breakfast evening meal and room servicing requirements would all have to go. It would be desirable to avoid extending the hotel allowance to bed and breakfast hotels, hostels and similar establishments.

#### Caravans

7. The Chief Secretary said that, if the self-catering scheme was introduced, the opportunity should be taken in the legislation to reduce or withdraw the 100% first year allowance available on static holiday caravans, perhaps replacing it with an allowance similar to that envisaged for self-catering accommodation, ie. a 20 per cent initial allowance for sites of 10 static caravans. But he noted that withdrawal of the 100% allowance could be a controversial move.

# The Assured Tenancy Allowance

8. The Chief Secretary said that the anomalies that could be created between accommodation receiving the new allowance and accommodation used for controlled full-time lettings which would not qualify and the consequent danger of reopening the assured tenancy debate was a point to be borne in mind in deciding to go ahead with the new scheme at all.

#### Distribution:-

Chancellor of the Exchequer
Financial Secretary
Economic Secretary
Minister of State (R)
Sir Douglas Wass
Mr Middleton
Mr Moore
Mr Robson
Mr Chivers
Mr Gordon
Mr Godber
Mr Brazier
Mr Reed
Mr French
Mr Graham (Parliamentary Counsel)
PS/IR
Mr Battishill - I/R
Mr Corlett - I/R

From: DOUGLAS FRENCH
7th February 1983

CHANCELLOR OF THE EXCHEQUER 1212

cc Mr Kemp Mr Mackellar Mr Corcoran Miss Young Mr Ridley Mr Harris

CPC CITY FORUM ON THE BUDGET

You spoke with David Knapp about this regular post-Budget fixture. You will remember that last year you were unable to go at the last minute and the Financial Secretary spoke in your place. I also attended and the function was well supported, as it normally is.

- 2. The most suitable date in the diary would be Monday, 11th April, at 5.30 pm. The venue, as usual, would be the Chartered Accountants' Hall, Moorgate Place, EC2.
- 3. Subject to your final confirmation I have indicated to David Knapp that this is likely to be acceptable to you.

John Me we have been and with the work way

DOUGLAS FRENCH

FROM: E P KEMP 8 February 1983



MR KERR

#### BUDGETS ETC

One small point of refinement on one remark you made after the Chancellor's meeting this morning.

- 2. You said that following the discussion of the MTFS and the PSBRs to be shown therein, we had effectively ruled out my Budget C as attached to my minute of yesterday.
- 3. This is true if the FSBR options are £8 billion for 1983-84 and £7 billion for 1984-85. But as it happens if the fudge option of £7½ billion for 1984-85 was adopted, then on the very simple arithmetic we now have a small positive fiscal adjustment would still be shown for 1984-85, so from this rather mechanical point of view Budget C is not totally ruled out. However given the risks that exist, and given also the fact that the positive fiscal adjustment that would be shown for 1984-85 would be so small, I think in practical terms C is dead. But I thought I should just draw attention to the arithmetic.
- 4. The figures are set out below.

		1983-84	1984-85
A.	Cost of Budget C	2040	2635
		-	
в.	PSBR	8000	7500 <u>or</u> 7000
C.	Fiscal Adjustments becomes	2000	3000 or 2500
D.	Difference between line A and Line C	all square	+ 365 or -135

With a £7 $\frac{1}{2}$  billion PSBR for 1984-85 there is (just) a positive fiscal adjustment: with a £7 million PSBR this is (just) a negative figure. But in practical terms both are neither here nor there; therefore Budget C is out.

EOK

01-211 6402

The Rt Hon Sir Geoffrey Howe QC MP Chancellor of the Exchequer HM Treasury Parliament Street London SW1 CST, FST, EST, MST(R)MST(c) SirD. Wass, Sir A. Rawlinson Mr. Byatt, Mr. Middleton Mr. Keny, Mr. Burns Mr. Burgnan Mr. Moore Mr. Wicker, PS/IR

& February 1983

ACTION

1983 BUDGET

This letter concerns energy points you may wish to take into account in your Budget deliberations. It does not deal with the North Sea fiscal regime, which we have discussed separately.

I know you will be considering revalorisation of petrol duty and other excise duties. I would have no difficulty with a straight revalorisation of avgas and lpg, as road fuel. But I am sure you will have it in mind, in deciding how far to go on revalorisation of the petrol duty, that the offset for our counter inflation programme to the devaluation of sterling triggered by the weakening oil price is the benefit to our price level of the fall in the oil price. We have referred publicly to the benefit of this offset. But the most immediate RPI effect of the lower oil price comes through the petrol price. Moreover, increases in the petrol duty consistently arouse greater opposition, both in and out of Parliament, than all the other tax increases put together.

For these reasons I see no merit whatever in ideas I have heard canvassed for reducing the car tax - which should surely have a low priority this year - and making good the most revenue via the petrol tax. I would also resist David Howell's proposal to increase petrol duty over and above revalorisation to compensate for maintaining VED on cars at its present level, and to make room for a differential in favour of derv. On energy efficiency grounds and in particular in order to help industry's costs I favour an increased differential in favour of derv, but this should be achieved by the total non-revalorisation of the derv duty. As you know, whereas UK petrol prices are in line with those on the Continent, our derv prices are the highest in the European Community.

\*

My conclusion therefore is that any increase in petrol duty ought not, at most, to go beyond revalorisation and that derv should not be revalorised at all this year.

Heavy fuel oil duty at £8/tonne continues to attract criticism, but no new solution to the British Gas problem has emerged. I conclude that we can offer no more to industry than a further erosion of the duty in real terms. I would not propose any change in the duties on gas oil, avtur and lubricating oils which in the main carry the same rebated rate of duty as heavy fuel oil. I would, once again, urge you to consider, as a 'compassionate lollipop', abolishing the 1p a gallon (total revenue at stake: £5m) duty on domestic paraffin, which is now used largely by the elderly poor to heat their homes.

\*

You may find it useful to refer in your Budget speech to the further assistance which has been extended recently both to industrial energy users and to domestic consumers: the zero average increase in electricity prices in 1983/84; BGC's extension of the gas price freeze to October 1983; and the action taken on standing charges to domestic consumers. These developments, although in no sense 'news', will contribute to lowering inflationary expectations and could be mentioned in that context, or (as appropriate) in the context of help to industrial costs.

If (as I hope) you are constructing a series of small "sweetners" for industry at no great cost there are two possibilities in my field which might qualify and are of considerable interest to the CBI. One, which I regard as essential, is an extension of the application period for the Coal Firing Scheme to 31 March 1984. Another, which I regard as highly desirable, is a loan guarantee scheme to firms for energy efficiency. These are still under consideration at official level and I am not quite ready to make proposals. I mention them however since in my judgment the reception of your Budget by industry would be seriously jeopardised if it fails to contain any new move on the highly senitive issue of industry's energy costs. There is also, of course, the possibility of Industry Act assistance to those sectors or companies under the greatest pressure; but this is in the first instance a matter for Patrick.

水

I am copying this letter to Patrick Jenkin, David Howell and Arthur Cockfield.

NIGEL LAWSON

From: DOUGLAS FRENCH

9th February 1983

CHANCELLOR OF THE EXCHEQUER

cc Chief Secretary
Financial Secretary
Economic Secretary
Minister of State (C)
Minister of State (R)
Mr Middleton
Mr Monck
Mr Pirie
Mr Harris

Mr Bridgeman - RFS

#### IMPROVEMENT GRANTS


I have recently come across several cases in South London where people have declined to buy houses which would otherwise have suited them because the rateable value has exceeded \$400 and therefore made them ineligible for improvement grants.

- 2. One consequence is that certain roads are left largely unimproved because the houses are rated just above the limit. Another consequence is that people who are able to finance the purchase of such houses seek to divide them into two and get the two parts re-rated so that one qualifies for an improvement grant and the other is then sold in an unimproved state. The purchaser of the unimproved part can then apply for an improvement grant in his own right and more money is ultimately advanced on one property than would have been necessary if only one grant had applied to it.
- 3. However, some building societies will only lend on an unimproved property where the borrower agrees that the whole house will be owner-occupied and no part, not even, for example, a basement flat, will be either let or sold off.
- 4. The following anomalous situation therefore arises: the purchaser could get an improvement grant by dividing the property, having it re-rated, selling off part and applying for a grant in respect of the owner-occupied remainder. However this puts the cart before the horse because the grant is dependent upon the re-rating which is dependent upon the division, but the division would normally be undertaken as part of the improvement. Since most building societies will not lend where they know a division is going to take place, the purchaser is left with a situation in which if he takes out a mortgage he

reffectively precludes himself from getting an improvement grant.

- 5. One variation, which is becoming increasingly prevalent, is to knock down as much of the house as is necessary in order to get a re-rating which is just below £400. At its most absurd, this has been known to be done by asking the rating valuation office what the extra rateable value would be for building an extension to a particular specification and, having established the value, then announcing that such an "extension" has just been demolished and the amount should therefore be subtracted rather than added.
- 6. The simplest way around all these problems would be to raise the rateable value ceiling for eligibility for grants in London to a figure higher than \$400. Obviously, if there is a ceiling, there are always going to be some problems at the margin. But an increase to \$500 or \$550 would take care of a very significant number of the London houses currently excluded. It would also give a significant and politically valuable boost to the building industry without, I suspect, costing very much.
- 7. I have not discussed this subject with officials and no doubt there were sound reasons for the ceiling originally. I merely wonder whether it is absolutely essential to maintain it now.
- 8. A related problem arises even when a building society does agree to advance on anwimproved property and the property is within the rateable value limits. Their advance can frequently (and understandably) be subject to a retention until the work of improvement has been completed so that the borrower is obliged to have short-term finance to pay for the work in progress whilst at the same time he is paying for longer-term mortgage finance which he may not in fact have received. Bridging finance of this type may also be necessary whilst waiting for a grant to be paid. This combination is another positive discouragement to people to embark upon house improvements. You might therefore be interested in the attached article from today's Times which gives details of an interesting initiative by Midshires and Tarmac which in my opinion deserves any encouragement we or the DoE can give it.

DOUGLAS FRENCH



# Super Secretaries

## **EDITOR'S OFFICE**

stic and efficient secretary needed for editor's office of busy national We are looking for someone able to take responsibility and deal kinds of people, as well as having good education and excellent a skills. Job involves working as part of happy small team and will omeone with a sense of humour, who can be accurate when the s on, and is able to use commonsense at all times. Please send full age, education and any experience to:-

Box 0620H The Times

LONDON SCHOOL OF ECONOMICS

## Secretary in Anthropology Department

etent and experienced secretary for a group of academic staff in sching department. The work is varied and interesting and includes the correspondence and typing lecture notes, articles and academic with students is an important aspect of the job.

nould have a good standard of education, good shorthand skills and e typing. Starting salary will be on a scale starting from £6,004 and inditions include generous holidays and a wide range of catering and

applicants should ring Miss Nell Ryden on 404 4769 for an interview.

## Houghton Street, London WC2A 2AE

#### **ECTED APPOINTMENTS** OR YOUNG S/H SECRETARIES

the fort for two young ate Managers who travel yely in the USA. Client ment and real PA admin. Sty Merchant Bankers, 100/60 free lunches.

£7,250 and leal, young, considerate s well and seeks someone revious experience of Fromeering Co. t/Engineering Co. 100/60. Two sal. re-

ung Mayfair executives exclusive Investment Co. find someone who will ne fun of involvement.

£6,000 ase ing lively Executives in the PR of feature

APPOINTMENTS Bond St., W1 908 0444

## LAW SECS!

Sound experience + good references! ASA LAW SECS, London's top Law Secs Agency, offers you perm vacancies, temp to perm trials, temp bookings with firms of solicitors in the City, Holborn and West End.

Tel 01 623 2281, or call at 202 Bishops-ASA | gate EC2

(alongside Liverpool St SECS station and over Birty Dicks' on the corner of

A Traditional Mayfair Hotel

## Residential property/Baron Phillips

# Renovation: now everybody's happy

Unless you happen to be a builder, renovation package. The third scheme is helped by the availability around £10,000, a fair proportion of most people are deterred from buying a ruin and renovating it. For either physical or financial reasons. and sometimes both, house buyers believe it is a backbreaking exercise better left to masochists.

One of the main problems of renovation is finding reliable advice from an expert: few people could put their hand on their heart and swear to know a reputable builder with whom they would be prepared to stake their life savings.

A further problem is the usual frosty reception from building societies. While they might be prepared to lend you the cash to buy the property, financing the building work is another matter.

Come back when the work is finished and we will review the mortgage, is a common response from a less than helpful building society manager. At best a society may say it will consider lending some of the cash for the renovation, providing you submit detailed estimates from a host of builders along with kitchen and bathroom specialists. Even then there is no guarantee of getting the financial help you need and you may miss the opportunity of buying a house you could not afford in its modernized state.

Fortunately an experiment now under way in the Midlands may well change the renovation scene dramatically over the next few years. Tarmac, the construction giant, has teamed up with the fast expanding Midlands building so- and financing (the latter through

Wolverhampton council.

Primarily designed as a positive response to the Government's inner urban renewal campaign, the scheme has widespread appeal to every sector of the national market. The pilot scheme is centred upon a part of Wolverhampton which the local council is committed and keen to revitalize and has declared a special housing action area.

Apart from the cash which the council is spending on improving the environment and its own housing stock, it is anxious that owner-occupiers should take up the special repair and improvement grants announced by the Government last year.

To help encourage house owners, Tarmac's contract housing division, under Mr Peter Tonkinson, has developed a "show-house" on the fringe of Wolverhampton's housing action area.

Taking a typical small Edwardian terraced house, Tarmac, with its 15 vears' public sector renovation experience, has completely refurbished the property to a high standard. As Mr Tonkinson says, the house has been done up to show owners what can be done while keeping costs within reasonable

The company can offer a complete, yet flexible, package of consultation, design, construction

element in the partnership is of improvement grants of up to 90 which can be retrieved in grants, per cent of the cost, with a £8.500

> For costs over the limit, the Midshires is on hand to top up with additional mortgages. The society and Tarmac both have experts to help with filling in the grant application forms to ensure that every penny available is claimed.

Although the package has been aimed initially at owner-occupiers, both Tarmac and Midshires will talk to prospective buyers for whom taking on a run down property is the only way of getting on to the housing ladder.

It is this part of the scheme which could have interesting ramifications, for you can discuss the purchase and renovation of a house with a building society in tune with your needs, almost under one roof.

The buyer is happy because he or she can buy the house and have all the work undertaken within the one simple financing package. The big renovation. building society is happy because the work is being undertaken by a builders may muscle in on the reputable company and the builder traditional area of the small is happy because he has more work, contracting firm. But as Mr

visited the show house since it Trades Employers, said this week: opened a fortnight ago, and Mr "Combined building and financial Tonkinson says they have been packages of this kind are an ideal from a very wide area.

ciety, the Midshires, to produce a the Midshires). At the moment the lines of the show house would cost home."

depending on the area.

Mr George Taylor, of the Midshires, said this week that people were being encouraged to spend the maximum amount of money to ensure the job was done properly. The society has earmarked about £5m for the pilot scheme and is confident of spending every penny.

Mr Taylor said the average renovation cost was about £10,000, although, because of grants, houseowners are having to increase their mortgages by only as little as

Both the Mid-shires and Tarmac would like to see the package extended to other areas, either by them or other building firms and societies. There has always been a need for this type of service, although it will probably be some time before you walk into your local building society and receive all the guidance you need to start a

There is always the fear that large Malcolm Fordy, president of the More than 250 people have National Federation of Building way for builders, small and large, to help householders make the most of Renovating a house along the the investment value of their

> On sale in the Cotswolds

Co

South Salisbury 10 n

A picturesou with detache 2 reception ro 2 garages. Ga Spacious self-Offers in the Details: 49 C

Bedfo

Kensworth. D A detached p 3 receptions r of outbuilding: In all about 2 For sale by a

Details: 4 Ro

6 Lincoln's Inc Telephone: 01

Modern 5 Detache

North Manchester de sac in quiet suburi Centre end 5mins 1 hall, 34ft, chandelie oar, Italian tiled logic ch, 20ft marning rm patie doors leading tiled terrace. Fully fit downstairs, w/c dos lee walkround lands with custom made

NR. BEAC High on a white sea views and the plus extra stud

Sea.£120.000

#### RESTRICTED

FROM: MISS M O'MARA

DATE:9 February 1983





Mr Kerr	
Miss O'Mara	Mr Kemp
Miss Rutter	Mr Allen
Miss Young	Mr Norgrove
Mr Brazier	Mr Corcoran
Mr Lawrence	Mr Collins
Mr Visconti	Mr Hall
Mrs Willis	Mr Monaghan
Miss Taylor	Mr Page
Mr Gieve	Mr Macrae
Miss Swift	Miss Edwards
Mr Donnelly	Mr Haydon
Mr Kwiecinski	Mr T A A Hart
Mr Harrison	Mr Moore
Miss Pollock	Mr Martin
Mr J Williams	Mr Lavelle
Mr Bush	Mr Graham
Mrs Dunn	Mr Salveson
Mr Hudson	Mr Stubbington
Mr Milner	Mr Collinson
Mr Ridley	Mr Hunter
Mr French	

Mr Harris

Mr Chambers Mr Batchelor Mr Bobsin Mr Carpenter Mr Renton

PS/Inland Revenue

PS/Customs & Excise

#### **BUDGET AIDE MEMOIRE**

#### CHANCELLOR'S OFFICE TIMETABLE

I attach a second draft of this year's Budget Aide Memoire.

2. I should be grateful if copy recipients would check through this and let me know of any further errors or omissions by close of play on Friday 11 February. The Annex will be circulated separately.

Mism

MISS M O'MARA

## **BUDGET 1983: CHANCELLOR'S OFFICE TIMETABLE**

Total number of papers distributed under these arrangements (See Annex)

	.2		
	Private Office	CRU	Parliamentary Section
Speech	219	360	Mr Salveson will make his own arrangements
Snapshot	94	460	<b>3</b> - ·
Resolutions	41	÷ .	
FSBR	123	310	
Command Papers	124	290	
Press Notices	73	475 (Tsy) 355 (Non Tsy)	
Brief	8	235	
Code	JK John Kerr	(5728)	
	MOM Margaret O'Mar		
	JR Jill Rutter	(5457)	
	KB Ken Brazier	(5597)	
	NL Nigel Lawrence	(5512)	
	MV Marco Visconti	(3910)	
	DY Donna Young	(5487)	
	LW Lesley Willis	(4262)	
	PT Pat Taylor	(3836)	
	RCRon Carpenter	(3327)	
	AB Tony Batchelor	(7278)	
0.20	PK Peter Kemp	(3016)	
	MH Martin Hall	(3443)	
	JP John Page	(7616)	
#X	FM Frank Martin	(7393)	
	BC Barry Collins	(5514)	
**	AJS John Salveson	(4749)	
	TS Tim Stubbington	(5532)	
	JG John Graham	(6160)	
	CU Central Unit	(3942)	
	GHGeorge Haydon	(7565)	

Distribution: (Further copies are available from Ken Brazier

Chancellor's Office	Other Private Offices, &c.	Central Unit/EB
Mr J Kerr Miss M O'Mara Miss J Rutter Mr K Brazier Mr N Lawrence Mr M Visconti Miss D Young Mrs L Willis Miss P Taylor	Mr J Gieve Miss J Swift Mr M Donnelly Mr E Kwiecinski Mr C D Harrison Miss T Pollock Mr H Bush Mrs R Dunn Mr Hudson Mr J Milner Mr Williams Mr A Ridley Mr D French Mr R Harris PS/Customs & Excise PS/Inland Revenue Mr T Renton MP (HOC)	Mr Kemp Mr Allen Mr Norgrove Mr Corcoran Mr Collins

IDT Parliamentary Section FPMr Moore Mr Salveson Mr Hall Mr Martin Mr Stubbington Mr Monaghan EO Mr Page OF Mr Macrae Mr Lavelle (Item 26) Mr Chambers Miss Edwards Mr Graham (Items 15 & 67) Mr Batchelor Mr Haydon  $\frac{GE}{Mr} \\ Mount field$ Mr Bobsin Accounts Mr Collinson Mr Hunter

## CHANCELLOR'S OFFICE February 1983

## PRELIMINARY

## Preparation in weeks before the Budget

(2) Arrange for sufficient 5600 machines, stocks of paper and a mechanic on call to be available from Sunday.  (3) Arrange for TV Broadcast, in conjunction with Chief Whip's Office.  (4) Arrange for members of FP Division (and other Private Offices as necessary) to be available to collate papers on 14 March and on Budget Day. (For Private Office and IDT as well)  (5) Submit publicity arrangements to Chancellor  (6) Make arrangements for providing Press Gallery, P.A., P.A. Newsroom and Reuters with Speech section by section.  (7) Send off letters establishing arrangements for release of Resolutions, FSBR and Command papers to MPs at end of speech. (Drafts provided by AJS.)  (8) CU in consultation with AJS circulate note commissioning press notices from Treasury and Revenue Departments. JR writes to Private Offices in other Departments asking whether they intend to issue any press notices on Budget Day. (EB to get advance copies of PNs) Confirm all numbers with AB.  (9) Arrange for laying of White Papers, etc.  (10) Seek Chancellor's wishes as to speakers in Debate; inform them and the Whips. Take into account Ministers' TV and Radio engagements.  (11) Circulate roster of Ministers covering Treasury Bench and officials covering official box (or available on the 'phone) for Budget Statement and Debate. (Note that Ministers are required on T.V. Broadcasts.)  (12) Two weeks before Budget Day, KB writes to Vote Office about Resolutions and FSBR arrangements and GEP 1 write to Departments about detailed arrangements for production of Press Notices. CU send similar note to Treasury Divisions and Revenue Departments. KB to arrange for Cabinet Office to collect Snapshot. Inter alia, these notes will specify that the numbers of Press Notices required will be as follows:	JR
(4) Arrange for members of FP Division (and other Private Offices as necessary) to be available to collate papers on 14 March and on Budget Day. (For Private Office and IDT as well)  (5) Submit publicity arrangements to Chancellor  (6) Make arrangements for providing Press Gallery, P.A., P.A. Newsroom and Reuters with Speech section by section.  (7) Send off letters establishing arrangements for release of Resolutions, FSBR and Command papers to MPs at end of speech. (Drafts provided by AJS.)  (8) CU in consultation with AJS circulate note commissioning press notices from Treasury and Revenue Departments. JR writes to Private Offices in other Departments asking whether they intend to issue any press notices on Budget Day. (EB to get advance copies of PNs) Confirm all numbers with AB.  (9) Arrange for laying of White Papers, etc.  (10) Seek Chancellor's wishes as to speakers in Debate; inform them and the Whips. Take into account Ministers' TV and Radio engagements.  (11) Circulate roster of Ministers covering Treasury Bench and officials covering official box (or available on the 'phone) for Budget Statement and Debate. (Note that Ministers are required on T.V. Broadcasts.)  (12) Two weeks before Budget Day, KB writes to Vote Office about Resolutions and FSBR arrangements and GEP 1 write to Departments about detailed arrangements for production of Press Notices. CU send similar note to Treasury Divisions and Revenue Departments. KB to arrange for Cabinet Office to collect Snapshot. Inter alia, these notes will specify	KB/AB
necessary) to be available to collate papers on 14 March and on Budget Day. (For Private Office and IDT as well)  (5) Submit publicity arrangements to Chancellor  (6) Make arrangements for providing Press Gallery, P.A., P.A. Newsroom and Reuters with Speech section by section.  (7) Send off letters establishing arrangements for release of Resolutions, FSBR and Command papers to MPs at end of speech. (Drafts provided by AJS.)  (8) CU in consultation with AJS circulate note commissioning press notices from Treasury and Revenue Departments. JR writes to Private Offices in other Departments asking whether they intend to issue any press notices on Budget Day. (EB to get advance copies of PNs) Confirm all numbers with AB.  (9) Arrange for laying of White Papers, etc.  (10) Seek Chancellor's wishes as to speakers in Debate; inform them and the Whips. Take into account Ministers' TV and Radio engagements.  (11) Circulate roster of Ministers covering Treasury Bench and officials covering official box (or available on the 'phone) for Budget Statement and Debate. (Note that Ministers are required on T.V. Broadcasts.)  (12) Two weeks before Budget Day, KB writes to Vote Office about Resolutions and FSBR arrangements and GEP 1 write to Departments about detailed arrangements for production of Press Notices. CU send similar note to Treasury Divisions and Revenue Departments. KB to arrange for Cabinet Office to collect Snapshot. Inter alia, these notes will specify	МН
<ul> <li>(6) Make arrangements for providing Press Gallery, P.A., P.A. Newsroom and Reuters with Speech section by section.</li> <li>(7) Send off letters establishing arrangements for release of Resolutions, FSBR and Command papers to MPs at end of speech. (Drafts provided by AJS.)</li> <li>(8) CU in consultation with AJS circulate note commissioning press notices from Treasury and Revenue Departments. JR writes to Private Offices in other Departments asking whether they intend to issue any press notices on Budget Day. (EB to get advance copies of PNs) Confirm all numbers with AB.</li> <li>(9) Arrange for laying of White Papers, etc.</li> <li>(10) Seek Chancellor's wishes as to speakers in Debate; inform them and the Whips. Take into account Ministers' TV and Radio engagements.</li> <li>(11) Circulate roster of Ministers covering Treasury Bench and officials covering official box (or available on the 'phone) for Budget Statement and Debate. (Note that Ministers are required on T.V. Broadcasts.)</li> <li>(12) Two weeks before Budget Day, KB writes to Vote Office about Resolutions and FSBR arrangements and GEP 1 write to Departments about detailed arrangements for production of Press Notices. CU send similar note to Treasury Divisions and Revenue Departments. KB to arrange for Cabinet Office to collect Snapshot. Inter alia, these notes will specify</li> </ul>	JR/FM
and Reuters with Speech section by section.  (7) Send off letters establishing arrangements for release of Resolutions, FSBR and Command papers to MPs at end of speech. (Drafts provided by AJS.)  (8) CU in consultation with AJS circulate note commissioning press notices from Treasury and Revenue Departments. JR writes to Private Offices in other Departments asking whether they intend to issue any press notices on Budget Day. (EB to get advance copies of PNs) Confirm all numbers with AB.  (9) Arrange for laying of White Papers, etc.  (10) Seek Chancellor's wishes as to speakers in Debate; inform them and the Whips. Take into account Ministers' TV and Radio engagements.  (11) Circulate roster of Ministers covering Treasury Bench and officials covering official box (or available on the 'phone) for Budget Statement and Debate. (Note that Ministers are required on T.V. Broadcasts.)  (12) Two weeks before Budget Day, KB writes to Vote Office about Resolutions and FSBR arrangements and GEP 1 write to Departments about detailed arrangements for production of Press Notices. CU send similar note to Treasury Divisions and Revenue Departments. KB to arrange for Cabinet Office to collect Snapshot. Inter alia, these notes will specify	МН
FSBR and Command papers to MPs at end of speech. (Drafts provided by AJS.)  (8) CU in consultation with AJS circulate note commissioning press notices from Treasury and Revenue Departments. JR writes to Private Offices in other Departments asking whether they intend to issue any press notices on Budget Day. (EB to get advance copies of PNs) Confirm all numbers with AB.  (9) Arrange for laying of White Papers, etc.  (10) Seek Chancellor's wishes as to speakers in Debate; inform them and the Whips. Take into account Ministers' TV and Radio engagements.  (11) Circulate roster of Ministers covering Treasury Bench and officials covering official box (or available on the 'phone) for Budget Statement and Debate. (Note that Ministers are required on T.V. Broadcasts.)  (12) Two weeks before Budget Day, KB writes to Vote Office about Resolutions and FSBR arrangements and GEP 1 write to Departments about detailed arrangements for production of Press Notices. CU send similar note to Treasury Divisions and Revenue Departments. KB to arrange for Cabinet Office to collect Snapshot. Inter alia, these notes will specify	JP
from Treasury and Revenue Departments. JR writes to Private Offices in other Departments asking whether they intend to issue any press notices on Budget Day. (EB to get advance copies of PNs) Confirm all numbers with AB.  (9) Arrange for laying of White Papers, etc.  (10) Seek Chancellor's wishes as to speakers in Debate; inform them and the Whips. Take into account Ministers' TV and Radio engagements.  (11) Circulate roster of Ministers covering Treasury Bench and officials covering official box (or available on the 'phone) for Budget Statement and Debate. (Note that Ministers are required on T.V. Broadcasts.)  (12) Two weeks before Budget Day, KB writes to Vote Office about Resolutions and FSBR arrangements and GEP 1 write to Departments about detailed arrangements for production of Press Notices. CU send similar note to Treasury Divisions and Revenue Departments. KB to arrange for Cabinet Office to collect Snapshot. Inter alia, these notes will specify	AJS/KB
<ul> <li>(10) Seek Chancellor's wishes as to speakers in Debate; inform them and the Whips. Take into account Ministers' TV and Radio engagements.</li> <li>(11) Circulate roster of Ministers covering Treasury Bench and officials covering official box (or available on the 'phone) for Budget Statement and Debate. (Note that Ministers are required on T.V. Broadcasts.)</li> <li>(12) Two weeks before Budget Day, KB writes to Vote Office about Resolutions and FSBR arrangements and GEP 1 write to Departments about detailed arrangements for production of Press Notices. CU send similar note to Treasury Divisions and Revenue Departments. KB to arrange for Cabinet Office to collect Snapshot. Inter alia, these notes will specify</li> </ul>	CU/JR/AJS/ AB
the Whips. Take into account Ministers' TV and Radio engagements.  (11) Circulate roster of Ministers covering Treasury Bench and officials covering official box (or available on the 'phone) for Budget Statement and Debate. (Note that Ministers are required on T.V. Broadcasts.)  (12) Two weeks before Budget Day, KB writes to Vote Office about Resolutions and FSBR arrangements and GEP 1 write to Departments about detailed arrangements for production of Press Notices. CU send similar note to Treasury Divisions and Revenue Departments. KB to arrange for Cabinet Office to collect Snapshot. Inter alia, these notes will specify	AJS
covering official box (or available on the 'phone) for Budget Statement and Debate. (Note that Ministers are required on T.V. Broadcasts.)  (12) Two weeks before Budget Day, KB writes to Vote Office about Resolutions and FSBR arrangements and GEP 1 write to Departments about detailed arrangements for production of Press Notices. CU send similar note to Treasury Divisions and Revenue Departments. KB to arrange for Cabinet Office to collect Snapshot. Inter alia, these notes will specify	JK/MH
and FSBR arrangements and GEP 1 write to Departments about detailed arrangements for production of Press Notices. CU send similar note to Treasury Divisions and Revenue Departments. KB to arrange for Cabinet Office to collect Snapshot. Inter alia, these notes will specify	JR
•	KB/CU

	Snapshot	Total requivote Offic Printed Pachancello IDT Cabinet O	ce aper Office r's Office	1,000 150 775 185		
2	Treasury PNs	Total requ Vote Office	nired ce aper Office r's reasury	1,810 1,000 150 73	(AB will check)	
	Other Departments PNs					
		Total requ Printed Pa Chancello Vote Offic IDT Ch's Offic	aper Office r's Office ce	150 1,000 360 73		
	On 7 March reserve cars of the night before the Budg that extra cars are availa JR and DY with Speech so Day.	et, groupin ble if nece	g staff by ar ssary; also ca	eas but e ar to take	nsuring MOM,	RC
	Prepare addressed envelopes or labels for those listed below under Items 15,47,50,53,57 and 71					LW
	Make arrangements for those entitled to collect copies of Speech, Snapshot, FSBR, Resolution and other Command papers from Enquiry Room after the Chancellor has sat down, viz:-					MV
(a) NEDO (211 3000)						
(b) MV to arrange with AT in EF2 Division (M.H.) to collect for issue to Australian and New Zealand High Commissions, EEC Diplomatic Missions, and Mr Newman, US Embassy, Canadian High Commission and Japanese Embassy set of 1 copy of each of the above documents (14 sets in all)						
(c) MV to arrange with Mr Corcoran for him to pick up I copy each of Speech, Snapshot, FSBR, other Command Papers and Press Notices for Mr Limon, Clerk to the Treasury and Civil Service Committee						
Arrange with Parliamentary Counsel's Office, IR, C&E, Treasury Divisions and other Departments for correct number of copies of						

Divisions and other Departments for correct number of copies of Resolutions, Command Papers and any Press Notices to be delivered

to KB and AB in CRU as appropriate (see Annex) by close of play on Friday 11 March at the latest. Also arrange with Central Unit for correct number of copies of FSBR to be delivered by 10.00 a.m.

(13)

(14)

(15)

(16)

on Tuesday 15 March.

KB/AB

	(17)	Thursday 10 March Inform IDT of likely length of Speech.	JK/JP
	(18)	Friday 11 March Send copy of latest draft of Speech to PM if Chancellor wishes.	JK
	(19)	Submit draft Snapshot to Chancellor's Office	EB/IDT
	(20)	EB to receive Chancellor's comments on first draft of Brief. Chancellor's Office to receive 2 copies of latest version for weekend box.	BC/JR
	(21)	Prepare summary for The Queen (may also be used at Budget Cabinet). Submit to Chancellor's Office.	PK/CU
9	(22)	Submit final draft of TV speech if available.	Mr French/ MH
	(23)	Check with JK whether any other Ministers or Officials are to receive advance copies of Budget documents other than those at Annex.	КВ
		SATURDAY-MONDA	AY
	Saturda	y 12 March	
	(24)	Second book proofs of FSBR received by Treasury Accountant,	mir
	(25)	10.00 a.m. Work as necessary to produce final version of Speech.	TH JK
	(26)	Chancellor: photo-call in Surrey.	JP
	(27)	Type Snapshot on A4 paper.	EB
=	(28)	by beetion	Chancellor's Office
	(29)	Roll off and collate 37 copies of speech for:	PT
		<ul> <li>Private Secretaries (3)</li> <li>EB (3 copies) - to check Brief, Snapshot and Guidance telegrams</li> <li>Mr Lavelle - to prepare a telegram to selected overseas Finance Ministers etc. for issue later in the week.</li> </ul>	
		<ul> <li>Governor, Treasury Ministers (6)</li> <li>Permanent Secretaries (4), Deputy Secretaries (6), Mr Kemp,</li> <li>Mr Moore, Mr Hall, Mr Salveson, Mr Ridley, Mr French, Mr Harris,</li> <li>Mr Norgrove, Mr Mountfield, Mr Monger, PS/IR, PS/C&amp;E.</li> </ul>	
		Arrange with BC for EB's copies to be delivered on Saturday	KB/BC
	(30)	Send speaking copy and spare to Chancellor.	JK
	Monday	14 March	
	(31)	9.00 a.m. Ensure that copies circulated by hand as in item 28	KB
	(32)	Chancellor's Office to receive from EB 2 copies of near-final draft of Brief and Snapshot during course of day.	вс
	(33)	Confirm likely length of speech with IDT to guide radio/TV.	JK/MH



(34) By 2 p.m. start amending speech as	necessary.	LW
(35) Check any corrections section by se	ection.	Chancellor's Office
(36) Chancellor due at Buckingham Pala	.ce, 6.00 p.m.	
(37) Receive Snapshot from EB(BC) for	checking.	MOM/BC
(38) Evening - either obtain confirmatio can be regarded as final or amend s his instructions. Text must be final	peaking copy in accordance with	JK/LW
(39) Final check of Snapshot before coll	ating	МОМ
(40) Photocopy 33 copies of final text, s  - Chancellor - Prime Minister - Other Treasury Ministers (5) - Officials and Advisers (21 - listed - Private Secretaries (4)		PT
(41) Roll off 219 copies of speaking copy copies of snapshot (White Paper)	y, section by section and 2026	PT/CRU
BUDGET DAY:	8	
(42) Ensure Chancellor stays away from "walkabout" in park with Lady Howe	Treasury (Photocall at No.ll or evening papers)	JP
(43) 10 a.m.: Budget Cabinet.		
for 420 copies to be rolled off for disconnected for 420 copies to be rolled off for disconnected for 420 copies to be rolled off for disconnected for 420 copies to be rolled off for disconnected for 420 copies to be rolled off for disconnected for 420 copies f	istribution to the Lobby and Press of IDT (see Items 50 and 62). From (219) copies) send 2 copies by as possible to be marked up for copy of "marked up" fice, 9 copies to be made for	AB/BC/MV
(45) Check arrival of press notices again 12). Issue required numbers to LW a in Annex.	st numbers expected (see item and AB in accordance with list	КВ
(46) Prepare packages as follows:		NL/LW
(a) Press Gallery via DY (see also	o item 65)	
- 30 copies of sectioned vers each marked with number of	ion of Speech, in separate envelopes of section.	

- 1 copy of Snapshot, with each final section (ie 30 snapshots)

#### (b) ITN, Wells Street

- 15 copies of sectioned version of Speech, in separate envelopes each marked with number of section.
- 1 unstapled Speech with sidelines and headlines for pageby-page distribution\*
- 2 envelopes, each containing 1 copy of Speech, Snapshot, FSBR, Command papers and all press notices addressed to:-
  - 1. Sue Tinson, ITN Budget Programme
  - 2. Peter Hall, Editor 'Oracle' News services
  - to be handed over at end of speech.

### (c) BBC, TV White City

- 10 copies of sectioned version of Speech, in separate envelopes each marked with number of section
- 2 unstapled Speech with sidelines and headlines for pageby-page distribution\*
- 2 separate envelopes, containing 1 copy of Speech, snapshot,
   FSBR, Command Papers and Press Notices, addressed to:-
  - 1. Producer, BBC Budget Programme
  - 2. James Long: BBC Economics Editor. and to be handed over at end of Speech.

## (d) BBC Radio, Broadcasting House

- 10 copies of sectioned version of Speech, in separate envelopes each marked with number of section
- 1 unstapled copy of speech with sidelines and headlines for page-by-page distribution\*
- 2 envelopes each containing a copy of the Speech, snapshot, FSBR, Command Papers and all press notices addressed to:-
  - 1. Dominick Harrod

BBC Economics Correspondent

2. Producer, PM Budget Special

NB: These envelopes to be handed over at end of Chancellor's speech

#### (e) Independent Radio News

- 4 copies of sectioned version of speech, in separate envelopes and marked with number of section
- 1 unstapled speech with sidelines and headlines for pageby-page distribution\*
- 1 envelope enclosing a copy of the Speech, Snapshot, FSBR,
   Command papers and all press notices, addressed to:-

Mr Douglas Moffit, Economic Editor, LBC

NB: This envelope to be handed over at end of Chancellor's speech

## (f) Channel 4

- 1 unstapled Speech with sidelines and headlines for pageby-page distribution.
- 1 envelope enclosing a copy of the speech snapshot, FSBR, Command Papers and all press notices addressed to: Miss Sarah Hogg, Economics Editor.
- \* 7 'marked-up' copies of Speech (unstapled) are to be provided by Mr Lawrence to Mrs L Willis by 2.30 p.m. (Mr Lawrence will also supply 2 copies to MH for P.A. and Reuters)

NL/KB/MH

(47) Check arrival in Chancellor's Office of 41 copies of Resolutions from Parliamentary Counsel's Office, 123 copies of FSBR from Treasury Accountant, 124 copies of Command papers and 8 Briefs (From EB - first 3 to JK, JR and MOM)

KB/NL/MV/ BC

(48) Issue 123 copies of FSBR, 124 copies of Command papers, 41 copies of Resolutions and 5 (as soon as available) copies of Brief to LW for distribution as in Annex. (Other 3 Briefs to JK, MOM and JR)

KB/LW

(49) CRU pack up documents indicated in parcels addressed as below.

(Speeches, etc. should be packed separately in bulk. Copies of Speech are not provided by Chancellor's Office):-

RC/MH

- 50 copies of Speech and 60 copies of Snapshot to Home Press Gallery, House of Commons
- 45 copies of Speech, 60 copies of FSBR and Command Papers and 60 copies of snapshot and Press Notices to MH (for Lobby Conference)
- 10 copies of speech and 10 copies of snapshot in separate envelope to "the Secretary, Press Gallery", marked "for OVERSEAS CORRESPONDENTS".

The above parcels should then be packed for transmission to the House (see item 63)

(50) Start collation of full text of Speech with index and checklist

Clerks and Typists

(51) Before 12.00: Copy of speech to AJS who will let Speaker's Private Secretary know roughly how long Speech will last.

AJS

(52) By 12.30 p.m.: Make up and despatch SECRET envelopes containing

LW 1 copy each of Speech, FSBR, Resolutions, Command Papers to:-Prime Minister Chief Secretary RC to provide extr Financial Secretary Economic Secretary messenger Ministers of State Officials, etc. (See Annex for list) Speaker (via Mr Salveson) 1 Set of above to Mr Corcoran (for Northern Ireland Office) Plus any other Ministers or officials to whom the issue of advance copies may be authorised by JK (N.B. This would mean a commensur ate increase in the number of copies needed) At 12.30 p.m.: SECRET envelopes containing Speech, Snapshot and FSBR, to be given to messengers from:-Customs & Excise (6 copies of each) - including 1 to Isle of Man Inland Revenue (6 copies of each) (6 copies of each plus 6 copies of press notices) Bank of England (KB to arrange that these messengers come to the Chancellor's messenger KB s' lobby) At 12.30 p.m.: 18 copies of Speech, Snapshot, FSBR, Command Papers and Press Notices to be issued to MH for allocation to members of IDT NL/BC (Copies of Brief will be send direct to MH by EB and monitoring teams.) 1 set each of Speech, Snapshot, FSBR, Resolutions, Command Papers and Press Notices to be given to JK, MOM and JR, and of speech LW only to DY 1 set each of Speech, FSBR, and Command Papers in sealed envelopes LW addressed to: Leader of the House of Commons Mr Biffen Leader of the House of Lords Lady Young Leader of the Opposition (Mr Foot)

(53)

(54)

(55)

\_ (56)

Leader of the Opposition (Mr Foot)
Shadow Chancellor (Mr Shore)
Chancellor's PPS (Mr Renton)
Mr Christopher (IRSF) - plus Press Notices
Sir William Clark (Chairman of Conservative Finance Committee)
Mr Joel Barnett, Chairman PAC
Mr Edward Du Cann, Chairman TCSC
Mr A Goodlad (Treasury Whip)

to be given to DY to take to Mr Renton's room, House of Commons (to be given out after Speech) (JR to collect after Chancellor has sat down).

(57) Make up Budget Box using Gladstone Box for Chancellor with speaking copy of Speech, and copies of FSBR, Resolutions, Snapshot, Command Papers and Press Notices.

JK

## Budget Day: After lunch

(58) Envelope copies of Speeches for distribution to Members of the Cabinet (other than PM, Chancellor of the Duchy, Chief Secretary and Lord President) to be despatched after the Chancellor has sat down. (For named Ministers etc. see Item 54)

Chancellor's Office

(59) DY takes 30 copies of sectioned versions of Speech and snapshot to Chancellor's room at the House for IDT (for release during Speech). (See also item 46(a))

DY

(60) Arrange with Cabinet Office collection of 185 copies of the Snapshot.

AJS/AB

(61) AJS arranges for copy of Speech to be taken to Speaker's Office JR to arrange for copy to reach official reporters.

AJS/JR

After Speech has started Security Guard and Messengers take labelled parcels containing copies of full text of Speech and other documents as listed in Item 47 to Mr Renton's Room at House. They will guard them until end of Speech and then take them under IDT guidance to Press Gallery, Lobby and Overseas Press Conferences.

RC

- (63) After Speech has started allow access to Committee Section to represent atives of IDT who will pack:
  - 320 copies of Speech (supplied by CRU)
  - 300 copies of FSBR and 270 of other Command Papers.
  - 290 copies of other Depts'. Budget Press Notices
  - 460 copies of Snapshot
  - 440 copies of Tsy Press Notices

RC

in envelopes for Press and other callers to collect

(64) Ensure all officials covering the Official Box have copies of the brief.

DY/BC

- (65) During the Budget Speech: The sections will be released to the Press Gallery, TV, radio and IDT monitoring teams by the following drill:
  - (a) In the Press Gallery, Mr Hall will release on a page-by-page basis to the Press Association and Reuters the specially sidelined copies of the Speech (provided direct by Mr Lawrence). Mr Hall will also authorise the release of the 30 sectioned copies of the Speech by the member of IDT on duty outside the Press Gallery.
  - (b) In the 5 broadcasting studios (ITN, BBC-TV, BBC radio, PA Newsroom and IRN) the page-by-page unstapled copy of the Speech and the sectioned copies of the Speech will be released when the Treasury official hears (from the Radio 4 live speech broadcast) that the page/section has been completed.
- (66) During Speech: Note changes from typed version.

JR

## At end of Speech

(67) Give 7 sets of Speech, etc. to Mr Renton from official box and arrange for set to go to Leader or Deputy Leader of the House of Lords (see Item 56)

JR

(68)	Despatch by hand Item 58)	copies of Spee	ch to other membe	ers of Ca	binet (see		KB
(69)	On instructions fro over complete cop	om DY, Securi ies of Speech,	ty Guard (in PPS's etc. to IDT (see It	Room) w tems 48 a	ill hand nd 61)		DY
(70)	Release copies of NEDO, CBI, TUC to take to Enquiry Zealand High Com	and Conservat Room; also re	ive Research Depa clease copies for A	ertment t ustralian	o Messenge and New	rs	MV/JG
(71)	Send copies as foll	lows:-					MV
(M		Speech and Brief	Snapshot Resolution, Press Notices	FSBR	Cmd Pape	ers	
	Mr J Anson British Embassy Washington	1	3	3	3		
	Mr R Butt UKREP Brussels	1	3	4	4		
	Send 1 copy of eac Director of British						
	Mr M C S Weston, British Embassy, Paris. BY 6.00 p.m. Bag						V#S
	(Copies obtained f	rom LW: See	Item 44)				20
- (72)	Give 8 copies of S and the House of I		or the Libraries of	the Hous	e of Comm	ons	TS

CHANCELLOR'S OFFICE



INLAND REVENUE POLICY DIVISION SOMERSET HOUSE

FROM: R G LUSK

Date: 10 February 1983

PS/CHIEF SECRETARY

DHSS BUDGET PROPOSALS

We attach a note on Mr Fowler's proposal (his letter of 4 February) for tax relief to the self-employed on their national insurance contributions.

Z

R G LUSK

cc PS/Chancellor PS/Financial Secretary PS/Economic Secretary PS/Minister of State (R)

Sir Douglas Wass

Mr Middleton

Mr Moore

Ms Seammen

Mr Robson

Mr Martin

Mr Green

Mr Isaac

Mr Battishill

Mr Blythe

Mr Spence

Mr Lusk

Miss Rhodes

Mr Kuczys

PS/IR

DHSS (MR FOWLER) BUDGET PROPOSAL: TAX RELIEF FOR THE SELF-EMPLOYED IN RESPECT OF PART OF THEIR CLASS 2 AND CLASS 4 NATIONAL INSURANCE CONTRIBUTIONS

## 1. PROPOSAL

The proposal is that the self-employed should have tax relief on a part of their contributions equivalent to the employer's share of Class 1 contributions.

## 2. PRESENT TAX POSITION

The self-employed pay a flat-rate national insurance contribution (Class 2) and an earnings-related contribution (Class 4). Neither of these contributions is deductible for tax purposes. The Class 1 contribution for employed persons is split between employee (primary part) and employer (secondary part). The employer's part is an allowable expense for tax; the employee gets no relief for his contribution.

## CASE AGAINST GIVING RELIEF

## 3. Tax Principle

Comparison with the tax treatment of the employer's share is not apt. The employer gets relief for the share he pays on behalf of his employees because it is a legitimate business expense which meets the "wholly and exclusively" business purpose tax test. It is as much a cost of earning his profits as are, the costs of, for example, wages and rents. The contribution secures an insurance benefit for the employee not the employer. By contrast the contributions of the self-employed are not an expense of the business but are a personal expense. The self-employed man is contributing to the cost of the benefits to which he himself will be entitled. The appropriate comparison is with the employee who does not get tax relief on the part of the Class 1 contribution he meets out of his own pocket.

#### 4. Cost

The cost would be of the order of £m100 in a full year, (about £m200 if relief was given on the whole of the self-employed contribution). Once the principle is yielded it would be difficult to resist extending the relief to employees for their contributions. The cost then becomes very substantial - in excess of £2 $\frac{1}{2}$  billion in a full year.

A case can be argued for giving tax relief on NI contributions both to the self-employed and employees alike. Indeed that was the position some years ago when both did have a deduction for NIC - from 1961 to 1965 it was a flat-rate allowance. This was withdrawn in 1965 partly in the interests of simplification at which time personal allowances were increased explicitly to compensate for the loss of the tax deduction.

v . m1

## 5. Administration

Class 4 contributions are assessed and collected along with income tax on business profits and to allow part of the contribution as tax deductible would complicate the system. If Ministers wished to reduce the burden of NIC on the self-employed an alternative way would be simply to reduce the rate of contribution for them.

- 6. The proposal is a hardy annual. Much of the pressure for tax relief comes from the National Federation of the Self-Employed and Small Businesses Ltd which makes no secret of its dislike of the earnings related contribution which does not give entitlement to any benefits. Mr Fowler wants a tax relief as a sweetener to the self-employed largely because the DHSS review has failed to come up with anything.
- 7. We advise against the proposal. Also relevant to NICIT on which the Financial Secretary has sent officials a paper for discussion after the Budget.

Official responsible : Mr Lusk

PRIME MINISTER

n.S.

## UPRATING OF PENSIONS AND OTHER BENEFITS

Following up our discussion yesterday, I attach a note setting out the position. It summarises the present arrangements for uprating, the case for changing back to the historic method, and what the practical and financial implications of this would be.

The main points that the note brings out are:

- \* We can only get away from the recurrent problems of overshoot and shortfall by moving to the historic method.
- \* If we do move to the historic method, we have an acceptable and defensible position on the future uprating of pensions.
- \* If we do not take back the overshoot from the November 1982 uprating, we should ensure that at the November 1983 uprating pensioners and others are not worse off under the historic method than they would be under the forecast method.
- \* It should be possible to accommodate the change to the historic method within the overall public expenditure figures, with perhaps no more cost to the Contingency Reserve than if we kept to the forecast method.
- \* Given that accommodation within the overall public expenditure figures, there ought not to be any backwash on to the Government's overall economic strategy and market confidence in that strategy.

The other factor of course is the position in Parliament. I know that the Chief Whip is anxious about the position. We would not want to get into a situation where we had made significant concessions to enable the primary legislation to get through and then lose all or part of that legislation. In that case we would lose out both ways

### UPRATING OF PENSIONS AND OTHER BENEFITS

## Present arrangements

- 1. Pensions and other benefits are currently uprated by the forecast method. In fact, this is not an accurate description, since the uprating is intended to reflect the rise in prices over the previous 12 months not the rise over the following 12 months. Because of the time needed to carry out the uprating, the estimate of price rises over the previous 12 months which determines the amount of the uprating is partly based on the actual price rise and partly on the expected price rise over the latter part of the period. Last year's forecast was based on what was known at the March 1982 Budget. The latest date to which we can delay making a forecast is mid-June, ie using the May RPI.
- 2. Initially, therefore, the element of forecast in the current method of uprating means that the uprating can be too high (overshoot) or too low (shortfall). Overshoots and shortfalls both produce difficulties for the Government of the day. There is no way of entirely resolving these difficulties. In only two years (1977 and 1979) since the forecast method began has the Government got it right.

## Historic method

- 3. By contrast, the historic method avoids the controversy and uncertainty that are inherent in the forecast method. Pensioners know that the uprating reflects the actual price rises. The Government can budget more accurately for the cost of the uprating: no allowance has to be made for possible overshoot or shortfall.
- 4. There are two points to be borne in mind if we revert to the ferceast method:
  - \* For operational reasons, we should (at present) have to use the May to May RPI figures which come out in June. We shall therefore have to convince pensioners that the certainty of the historic method makes it worthwhile not being able to take account of price rises between May and November in that year's uprating. The obvious answer here is that the increases would, of course, be reflected in the following year's uprating.
  - \* We need to ensure that in the year of the changeover, pensioners do not get less than they would have got under the forecast method. We do not want to be accused of saving money at their expense, even though of course they would be "compensated" in the following year when the uprating reflected price rises between May and November.
  - 5. If we reverted to the historic method in 1983 we should be able to avoid any danger of pensioners losing out by leaving the 2.7 per cent overshoot on the 1982 uprating. This would provide a substantial cushion against rising prices between May and November, sufficient, on present forecasts, to leave pensioners and other beneficiaries with overall bonus. Pre-budget estimates suggest that the May May

Novem

Inflation rate will be between  $4\frac{1}{2}$  per cent and  $5\frac{1}{2}$  per cent while the November - November rate will be between 6 per cent and 7 per cent. If, conservatively, we take the difference as 1 per cent, this would leave a bonus of 1.7 per cent.

## Implications of reverting to the historic method

6. For pensioners and other beneficiaries. The effect on the 1983 uprating depends on how much of the overshoot would remain a bonus. The amount by which November to November price rises exceed May to May price rises will reduce that bonus. The following table shows the comparative effects on the 1983 uprating of retirement pension and child benefit. There would be similar effects on other benefits, although for supplementary benefit the overshoot was only 2 per cent not 2.7 per cent.

## Pension Rate

Nov	vember 1982 rate	£32.85
(ie	vember 1983 rate with 3 per cent uprating MISC 88 recommendation - 5 per cent cice rise, 2 per cent adjustment, 7 per cent bonus)	£33.85
(ie No	vember 1983 rate with 4 per cent uprating e MISC 88 recommendation, but November - ovember price rise is 6 per cent, not per cent)	34.15
(ie	vember 1983 rate with 5 per cent uprating make no adjustment, revert to historic ethod, May to May price rise is 5 per cent)	£34.50
Ch	ild Benefit Rate	-> 34.80
Nov	vember 1982 rate	£05.85
Nov	vember 1983 rate with 3 per cent uprating	£06.05
Nov	vember 1983 rate with 4 per cent uprating	£06.10
Nov	vember 1983 rate with 5 per cent uprating	£06.15
	vember 1983 rate at April 1979 value stored, assuming 5 per cent price rise	
Nov	vember to November	£06.40

## Note

To restore the April 1979 rate of child benefit would require a rate of £6.40, assuming prices rise by 5 per cent between November 1982 and November 1983. The extra cost of increasing child benefit from £6.15 to £6.40 would be £45 million in 1983/84 and £130 million in 1984/85. If, however, prices between November 1982 and November 1983 go up by 6 per cent as assumed in paragraph 5 above we should require a rate of £6.45. The extra cost of increasing the rate to £6.45 would be £55 million in 1983/84 and £155 million in 1984/85.

- . For public expenditure. The appendix shows that the most likely outcome is that the changeover, including no adjustment for overshoot, could be accommodated within overall public expenditure totals and without making any extra call on the Contingency Reserve other than that needed under the forecast method.
  - 8. For longer term public expenditure, it is irrelevant whether we use the historic or forecast method since, over a period of years, both are intended to achieve the same objective. If we are to make any savings from the uprating of benefits, this requires a political decision. We do not limit our freedom of manoeuvre by moving to the historic method. Indeed, the historic method has the advantage of avoiding fortuitous gains through overshoot.
- 9. For the Government's economic strategy. There is no reason why the change should have any effect, provided the overall public expenditure totals are maintained.
  - 10. If it is argued the change means the Government are concerned by rising prices, the answer is that the effect of this would have been seen in the forecast method anyway. The reversion to the historic method was not made for that reason, or to save money but simply because it was a more satisfactory method of uprating.
  - 11. For social security policy. The change will mean that the Government has a defensible long-term position on uprating policy. For example, we could say:

"We have legislated so that pensions and other benefits go up in line with the known movement of prices. This means we have no more worries about overshoot and shortfall, as we now have under the forecast method of uprating introduced by the previous Government. With the backing of a satisfactory method of uprating we shall continue during the next Parliament to protect the value of pensions and other benefits subject only to overriding economic circumstances - a qualification which must apply to any Government policy in any area."

- 12. For National Insurance Contributions. If there were no adjustment (the last contributions review assumed, in effect, a 1.7 per cent adjustment) that would add nearly ½ per cent to the contribution rate. But under the forecast method, if November to November prices went up by 6 per cent, not 5 per cent, more than half of that increase would be needed anyway.
- 13. For public service pensions. As things stand, these go up in line with the additional (earnings related) component of the retirement pension. The Social Services Select Committee recommended full adjustment of 2.7 per cent.
- 14. If we revert to the historic method, but do not provide any cushion by allowing the overshoot to continue, public service pensioners would be worse off than under the forecast method if, as assumed, November to November price rises are 1 per cent higher than May to May. They could be left in a neutral position, ie not worse off, if 1 per cent of the overshoot were left.

15. A one-off adjustment of the public service pension uprating, whether of 2.7 per cent or 1.7 per cent, could be simply provided for in the Uprating Bill we should need for reverting to the historic method.

# FFECT ON PUBLIC EXPENDITURE

Add	1983/84 (part year)	1984/85 (full year)
1. Cost of 5 per cent uprating of all benefits in November 1983 instead of 3 per cent uprating (ie not making a 2 per cent adjustment; 0.7 per cent is already a bonus)		+ 596
<ol> <li>Cost of restoring balance of 5 per cent abatement of unemployment benefit (ie 2.3 per cent, after allowing for 2.7 per cent overshoot)</li> </ol>	+ 10	+ 27
3. Cost of increasing capital limit for single payment of supplementary benefit from £300 to £500	+ 1	+ 3 %
Deduct ) Is Mis mn	+ 226	+ 626
4. Package of benefit improvements arising from MISC 88 (details overleaf)	- 35	- 101
5. Possible Budget concessions (details overleaf)	72	- 200
6. Extra cost of 1983 uprating under forecast method if November to November price rises exceed May to May prices by 10 per cent	<b>-</b> 107	<b>-</b> 298
7. Partial adjustment (1.7 per cent) of public service	- 19	- 53
pensions	**************************************	Name of the last o
41	- 233	- 652
	~ 7	- 26

## Notes

1. The full year position in 1984/85 would be similar in subsequent years, after adjustment for the appropriate public expenditure assumptions.

E . Top

2.	MISC 88 package of benefit improvements	1983/84	1984/85
	Restore 5 per cent abatement of unemployment benefit	21.8	59.5
	Supplementary benefit single payments limit (£300 to £500) and price protection	1.1	3.2
	Supplementary benefit capital cut-off (£2,500 to £3,000) and price protection	2.2	7.9
	War Pensioners Mobility Supplement	0.2	1.8
	2 per cent real increase in Mobility Allowance	2.0	6.0
	Real increases in Therapeutic Earnings Limit for incapacity benefit	0.1	0.3
	Remove the invalidity trap $(1)$	7.4	22.6
			<del></del>
		34.8	101.3
		**********	-

## Notes

- (1) Cost in 1984/85 would be met from unallocated housing benefit savings.
- (2) Treasury would have to find £12.7 million new money for 1984/85.

(35 rounded) (101 rounded)

3. Possible Budget concessions

(1)	Restore April 1974 value of child benefit	70	195
(2)	Real increase in one parent benefit in line with percentage	2	5
	increase in child benefit		
		72	200

Both improvements require new money to the amounts shown which Treasury would have to find.

### CONFIDENTIAL



FROM: C D HARRISON

DATE: 11 FEBRUARY 1983

PS/CHANCELLOR <

cc PS/Chief Secretary
PS/Financial Secretary
PS/Minister of State (R)
PS/Minister of State (C)
Mr Pestell
Mr Culpin

## EMPTY PREMISES RATING

The Economic Secretary has seen the papers on the rating of empty premises, and shares the Chancellor's concern entirely. He has commented that:-

"This whole system reeks to me of a punishment invented for a crime which was becoming obsolete, penalising those for whom it was never intended - a familiar story."

C D HARRISON

Re 11/2 MR CULPIN

2 CHIEF SECRETARY

FROM: P C DIGGLE DATE: 11.2.83

cc Chancellor PS/FST PS/EST PS/MST(C) PS/MST(R) Mr Pestell Mr Moore Mr Lovell PS/IR Mr Ridley

# EMPTY PROPERTY RATING

You are to meet Mr King and Mr Jenkin to discuss Mr Jenkin's letter of 31 January. A meeting has been arranged for 23 February but may be brought forward to allow time for any decision to be announced in the budget.

- This point was remitted by MISC79 (the second item of the meeting of 22 December). The committee had initially rejected furtherrelief of empty property in the summer of 1982, along with various other measures such as industrial derating. following pressure from, among others, the CBI, Mr Jenkin felt compelled to raise it again. The Chancellor has also suggested that any concession might form part of the industrial package in the Budget.
- I understand from Mr Jenkin's officials that this is very much his own personal crusade. They have advised him that the They see the stories of de-roofing case for relief is not strong. of factories as a symptom of recession. They believe that the problem is likely to solve itself over the next year or so.

#### BACKGROUND

4. There is no reason in principle why empty property should not attract rates. While vacant properties do not need the full range of local services, they may still (at least potentially) benefit from the police and fire services, and probably others as well. There is also a case for continuing to tax ownership of property as a disincentive to allowing it to remain vacant.

- 5. In general, rateable values do not fall if the property is empty (there are exceptions like steel mills). Rating valuation reflects the actual physical condition of the property, neglecting any minor works which might be required to make it habitable. In general only major structural impediments to occupation can lower the rateable value.
- 6. This is why some owners have resorted to deroofing their factories. It seems rather unlikely that anyone would resort to so drastic a step unless it was intended to demolish the factory later. Deroofing deteriorates the property quickly and generally makes it difficult and expensive to make it usable again. We believe there are probably less irrevocable ways of lowering rateable value. Boarding up windows would not be enough, but contravening the fire regulations might, for instance.

### HISTORY

- 7. Until 1981, local authorities were obliged to exempt non-domestic properties from rates for the first three months after their occupants had left. After that local authorities were free to levy rates at any level up to 100%. The RSG was distributed on the assumption that local authorities levied the maximum rate, to provide an incentive to maximise rate income. In addition, following the Centre Point scandal of 1975, there was a commercial property surcharge.
- 8. The rating of empty property was reviewed in 1980 because of pressure very similar to that Mr Jenkin is concerned about now. Ministers decided then that owners of empty property should still be expected to pay some rates, for the reasons in paragraph 4. But the rules were made a bit more generous.
- 9. A new regime was introduced from 1981-82. It prevails now. It involves:
  - (i) a three month grace period (as before);
  - (ii) a 50% ceiling on rates on empty nondomestic property;

- (iii) local discretion about the actual rate
   levied on empty property (as before);
- (iv) RSG distributed on the assumption that all local authorities charge the statutory maximum (ii) but neglecting (i) because of the difficulty of forecasting.
- 10. When the new arrangements were introduced, in 1981-82, no extra money was injected into the RSG to compensate local authorities. It was just one of the many factors taken into account in deciding the level of AEG. In effect, it imposed a slight further squeeze because a bit less of the grant paid to local authorities was spending money.

### THE PROPOSAL

- 11. Mr Jenkin's letter does not ask for a particular package of measures. He just says that he would like any relief to apply from 1983-84.
- 12. I understand from his officials that he will probably most want to lower statutory maximum for empty property rates (ii). He may well want to extend the grace period (i) too, perhaps to as long as a year from vacation.
- 13. Any relief will cost money. Somebody will have to pay for it: either the national taxpayer or the local ratepayer or (just possibly) local councils, who might spend a bit less on services. In effect the relief would be a subsidy to owners of unoccupied property. The case for relief is an industrial policy one. The local government finance arguments are all against it.
- 14. If any relief is to be given, there are four points to consider:
  - (a) which relief;
  - (b) who should pay for it;
  - (c) the scope of relief;
  - (d) when it should be introduced.

- 15. If the case for more relief is felt pressing, there are arguments for both kinds(a) extending the grace period (i) or lowering the limit (ii). Since in fact we don't compensate local authorities for their loss of rate income during the grace period, it is tempting to suggest going for that. But we could hardly get away without some compensation, especially if the extension were significant. It might be difficult to avoid conceding a specific grant, perhaps explicitly additional to 'normal' AEG.
- 16. Extending the grace period would also encourage evasion. Unscrupulous owners could reoccupy property so as to qualify for a further grace period each time. There is an anti avoidance mechanism: a statutory minimum reoccupation period before another grace period can start. But this can only be altered in primary legislation.
- 17. So it would probably be better to go for a lower ceiling (ii). Costs are speculative: on the strength of 1981 data, DOE reckon about £50m for lowering the limit from 50% to 20%. More up to date information should be available in another month or so. Noone seems to know whether/there is more property empty, or less. We would guess more, given the recession, so the cost could be higher than DOE's estimates.
- 18. From the point of view of local government finance, it is desirable that the cost of the relief (b) should not be borne by the central government through RSG. We have no way of knowing which authorities would give more than the statutory relief, so the deadweight cost of the scheme could not be eliminated from the distribution of any extra grant. So some local authorities would get a bonus. The leakage should be reflected in lower rates (in 1984-85) but some would no doubt be used to finance extra current expenditure in 1983-84.
- 19. It should be possible to restrict the scope (c) and therefore the cost (b) of any concession by prescribing different /maximum /rates for industry and commerce. It might even be possible to focus the relief precisely if the need could be demonstrated. Unfortunately no information on the distribution of empty properties among types of hereditament seems to exist, but complaint is loudest from industry. Some local authorities already give preferential treatment to empty factories.

- 20. The relief might also be explicitly temporary. There are sound rating policy reasons for not damaging the tax base too far (paragraph 4). Part of the relief (say back to the 1981-82 level) might be unwound when the economy picks up.
- 21. It would be easiest to make local authorities pay for the relief by redistributing the RSG, as was done in 1981-82 (paragraph 9). That would be fine for 1984-85 (d), but it is already too late for 1983-84. The RSG settlement has already been announced; and local authorities will have set their rates by the time of the budget. They will not be able to raise supplementary rates to meet any extra cost, so introducing any new relief without new money would mean cuts in services or drawing on balances. That would be a difficult line to maintain. Mr-King will be writing to make this point before the meeting.

### LINE TO TAKE

# 22. You might argue:

- (i) the case for relief seems weak (cf paragraph 4); and about a half of local authorities give discretionary relief anyway;
- (ii) giving relief in 1983-84 would either penalise local authorities or risk higher public expenditure (paragraph 14);
- (iii) if any relief were to begin in 1984-85, it could be reflected in the blockgrant, but there should be no additional AEG. (No one would ever be able to prove that AEG had not been increased);
- (iv) a lower ceiling say 25% would be better than extending the grace period because of the risk of evasion (paragraph 16);
- (v) any relief should be explicitly temporary, until the economy picks up;

# CONFIDENTIAL

(vi) it would be best to limit relief to the
 classes of property most in need - presumably
 manufacturing industry.

Phigle

P C DIGGLE

RI

FROM: F CASSELL

DATE: 11 February 1983

1. MR MIDDLETON Em //2

CHANCELLOR OF THE EXCHEQUER

cc Mr Byatt
Mr Moore
Mr Kemp
Mr Barber
Mr Griffiths

Mr Powell

Copies attached for:

Chief Secretary Financial Secretary Economic Secretary Minister of State (C) Minister of State (R) Sir D Wass Jagu with this aduce. The Mr Burns analysis is in fine with that submitted by the Burns and myself last year. And PS/Cystoms haved the schehal 16 day similar. These

Buyord that we cannot be some how great the downside nok is or what a companying

LOWER OIL PRICES: POSSIBLE FISCAL ACTION changes there might be in the OI working nate. Last years expenses shows that programs about neverus made in these

This note discusses how policy might respond if there were a sharp fall in the oil price during 1983-84 (which had not been assumed in the Budget forecast). This question is closely bound up with what happens to the exchange rate, since this will affect both the impact of the lower oil price on Government revenues and also its effects on inflation etc. The first part of the note looks at the implications of a lower oil price for fiscal policy. The second part (paras 8-12), by FP, reviews the powers currently available for adjusting indirect taxes by Order.

2. As recent papers have stressed, the link between the oil price and the exchange rate is highly uncertain and must become increasingly so as the scale of the movement in the oil price increases. Assuming the Government holds to its money supply policy, the relationships built into the Treasury model suggest that a fall in the oil price would be associated with only a modest fall in the exchange rate, and hence with a significant decline in revenues from the North Sea. On this assumption, a fall of, say, \$5 a barrel in the oil price would increase the PSBR by around £1½ billion in the first year. Because of the lag in payments of North Sea taxes, the effect on 1983-84 would be less than this. It would also, of course, depend on when the fall took place. For example:-

270/2

Cucumstances can go dorong in both duechous. There is a case fina hunce provedine requestre on hydrocasono which you must whole to consider. But it comes be gargerous to creete the presumption that this is noteosantly the right response to a face to prices (or the reverse). And there is always the risk of appearing to be some certain about a further face in the ort price than one lave led people to

Date of Fall in Oil Price	Effect on PSBR		
	1983-84	1984-85	£bn
1 April 1983	+£1	+£1 <del>3</del>	
1 July	+£ <sup>3</sup> / <sub>4</sub>	+£1 <del>1</del>	
1 October	+£\frac{1}{4}	+£1 <del>½</del>	
1 January 1984		+£1 <del>1</del>	

- 3. The increase in the PSBR, however, would be associated with other changes notably lower inflation and a sharp improvement in the finances of non-oil companies that would reduce the private sector's demand for credit. So, unlike most increases in the PSBR, this one should not put any immediate upward pressure on money supply or interest rates.
- 4. There would thus be no immediate need on economic or financial grounds to take fiscal action to restore the PSBR. The situation could be different if the fall in the oil price unsettled sterling. However, the need then would probably be for monetary action in particular higher interest rates rather than fiscal.
- 5. On a rather longer view the lower oil price could call for fiscal action. This is because, while it would help inflation and output in the short term, it would in time be likely to lead to higher inflation, partly as a consequence of higher activity in the economy. It would make the path of inflation more unstable, and also raise real interest rates. There would, therefore, as was argued in last year's papers on "Fiscal Implications of Lower Oil Prices", be a case for raising taxes or cutting public expenditure if the lower oil price looked likely to persist. (This case would be increased further if the lower oil price were to necessitate an easing of the North Sea fiscal regime.)
- 6. The appropriate fiscal response would depend on whether the objective was to neutralise the effects of the oil price change or to reinforce its desirable effects on company incomes and inflation. If the former, higher indirect taxes would be the appropriate measure; these could be varied, inversely with the oil price, to smooth the path of inflation. If, however, it were sought to consolidate the further fall in inflation brought about by the lower oil price

income tax increases or lower public expenditure would be more appropriate. Since changes in these within a financial year are extremely difficult, action would have to be deferred until the following Budget - which might be desirable in any case since it would give more time for an assessment of whether the lower oil price was likely to stay.

7. If early fiscal action were needed - as argued above this is unlikely to be the case - it would have to take the form of higher indirect taxes. As explained in paragraphs 8-12 below, the present regulator powers seem fully adequate to produce revenues on the scale needed to make good any PSBR loss resulting from lower oil prices in the coming year. They may not, however, do so in the most economically efficient way. It might be desirable to load more of the increases on to road fuel and, given their improved finances, for companies to bear directly more of the additional tax burden. The case for offsetting lower oil prices by higher taxes on petrol etc turns on whether the lower oil prices are expected to be If (as current thinking seems to suggest) a sharp fall "permanent". in oil prices in 1983 would make a strong rebound in the later 1980s more likely, there is much to be said for stabilising the retail cost of petrol, and hence consumer spending patterns, by raising duties now and lowering them when the oil price rises again. therefore be worth considering seeking an increase in the powers to vary the regulator for hydrocarbon oils by up to 20 per cent instead of the present 10 per cent. On the whole, however, the economic arguments would favour diffusing an increase in indirect taxes over as wide a field as possible. For this reason VAT may be more appropriate than excise duties. There would also be a case for spreading the tax increase between persons and companies. In theory NIS could be a sort of regulator for companies, but in practice it is difficult to operate it flexibly and it would be even more difficult to present in advance a case for doing so that did not arouse suspicion and hostility from industry.

## Regulator Powers

- 8. Under the present regulator powers:
  - (i) the VAT rate may be changed by up to 25 per cent either way ie the current rate of 15 per cent could be increased to a maximum of 18.75 per cent and decreased to 11.25 per cent.

#### CONFIDENTIAL

- (ii) the excise duties may be varied, selectively or acrossthe-board, by up to 10 per cent;
- (iii) the regulators are activated by Treasury Orders.

The attached table shows the full year revenue effects of the maximum changes under regulator powers for each of the main excise duties and for VAT. The figures are based on pre-Budget prices but, for the purposes of this analysis, that does not make any significant difference. Fully used from the beginning of the financial year, the excise duty regulator could raise about £1 billion of revenue in 1983-84 and the VAT regulator about £2½ billion.

- 9. If the decision were taken early enough, and it was still practicable, changes would be made by amendment to the Finance Bill rather than by use of the regulator powers. For changes later in the year the table shows that maximum use of the regulator powers can bring a very considerable yield. A qualification to this is that, because VAT is collected quarterly, an in-year operation on the VAT regulator does not lead to a straightforward proportional first year yield the yield would depend on the time of the change and, for example, if it were as late as end-December there would in practice be very little additional yield in the first year. But for the excise duties the regulator would take immediate effect. Even with this reservation on the yield from VAT, it can be seen from the table that changes in the year could be considerable and they could of course be consolidated, or increased, in the following Finance Bill.
- 10. The question has been raised above as to whether powers should be taken to increase the 10 per cent maximum for hydrocarbon oils. Such an increase could be presented and justified in the context of uncertainty about oil prices. Provided the present powers were retained to alter rates of duty separately and by different amounts, that would leave open the option of a large regulator increase on petrol alone if that were wished.

## National Insurance Surcharge

11. There is no NIS regulator. Changes are made either in a Finance Bill to take effect from the following August or in primary

legislation in November/December to take effect from the following April.

12. A power to change the rate, or to abolish NIS, by Order would avoid the need for primary legislation during the financial year. But it would not deal with the administrative problem that it takes up to 4 months to implement an NIS change by orthodox methods. The change can be operated more quickly only by a scheme, such as that introduced in the recent NIS Act, to make special deductions from NIS/NIC payments combined. It might be possible to have an enabling power for such schemes, with the necessary percentages provided in the Order, but even then it would take 2-3 months to implement. Given that primary legislation for NIS changes is very simple it would seem sufficient to rely on that, unless it were thought that the advantage of reducing the potential burden on the time of the House outweighed the disadvantage of signalling a probability of further early NIS changes.

# Conclusion

- 13. Though a sharp fall in the oil price would increase the PSBR it should not in itself call for early fiscal action because it would not put the monetary objectives under any pressure. If, however, action were needed during 1983-84, the existing regulator powers to vary indirect taxes seem adequate, though there is a case for considering increasing the powers to vary the regulator on hydrocarbon oils.
- 14. In sum, the balance of argument seems to be for keeping any public expressions of intent about fiscal action very general, as in last year's Budget speech.

F CASSELL

# REGULATOR POWERS FULL YEAR REVENUE EFFECTS

# EXCISE DUTIES

DACIDE DUTTED	a19-24-27 00				
Typical price	Change in price due to 10% Regulator P	Yield from Regulator 1982/83	Yield from Regulator 1983/84 £m	Yield from Regulator .1984/85 £m	Change in Retail Price Index(Assumed AII = 328.5) %
Group <sup>(1)</sup>	1				
A Tobacco 108p Full (20 king size Regulato cigarettes) 10% or specific	or 10.0	315	325	335	0.4
tax regulator only	6.3	200	210	215	less than
B Beer 60p (1 pint of beer)	1.6	<b>1</b> 45	<b>1</b> 50	155	0.1
Spirits 690p (bottle of whisky off licence)	49.9	45	50	55	0.1
Wine 225p (EEC Table wine per 70 cl bottle)	8.6 )				
(Harvey's Bristol 320p Cream per bottle)	11.1	35	40	45	Less than 0.1
(Cockburn's Special Reserve per bottle) 470p	13.1 )	_			
C Road Fuel	-				
(Gallon of 4-star) 173p	8.1(2)	3,65	380	400	0.2
(Gallon of Derv) 170p	6.0(3)	85	90	95	nil
C Rebated Oil 104p (Gallon of Regular kerosene)	0.1	20	20	25	neg
(Gallon of fuel oil) 57p	0.35				9/2

# NOTES:

- (1) Under the provisions of the 1982 Finance Act the taxes on each of the items in a group may now be changed by different proportions. The maximum changes are illustrated here.
- (2) The business user who deducts VAT will in effect pay only 7.1p making his new price 180.1p
- (3) For the business user; that is, excluding VAT. The private motorist would pay an extra 6.9p

  VAT(1)

Total Revenue Yield from 25% Regulator

1982/83	1983/84	1984/85	Change in RPI
£m	£m	£m	
2275	2500	2750	1.8

The figures quoted are exclusive of Central Government.

C

CHANCELLOR

EST Stare, your concer - see below.

MOM "/2

FROM: ROBERT CULPIN

DATE: 11.2.83

cc Chief Secretary
Finan. Secretary
Economic Secretary
MST(R)
MST(C)

Sir D Wass Sir A Rawlinson Mr Middleton Mr Bailey Mr Byatt

Mr Wilding Mr Kemp Mr Lovell

Mr Moore Mr Mountfield

Mr Pestell Mrs Diggle Mr Ridley Mr Harris

PS/Inland Revenue

# EMPTY PROPERTY RATING

You have said that you would like to discuss empty property rates on Monday. The Chief Secretary is to see Mr Jenkin and Mr King about this soon. The attached brief by Mrs Diggle sets out the background and options.

# The Immediate Problem

- 2. I take it that the main worry about empty property rates is that people are said to be whizzing round the country tearing the roofs off buildings, simply to avoid paying rates. This sounds a complete and utter nonsense.
- 3. The logic is this.
  - (i) Empty property attracts rates, unusable property doesn't.
  - (ii) Idle buildings are usually "empty" with roofs, "unusable" without.
  - (iii) Owners can therefore escape rates by taking the roofs off their buildings.

4. However, while one can argue about the values to be put on them, (i) and (ii) seem sensible rules. (iii) is in a sense a price which has to be paid for them. It does not follow that (iii) is the main <u>cause</u> of deroofing.

# First Principles

- 5. Empty property is a valuable asset which local authorities must protect through the police, fire and other services. Rates are levied:
  - a. to help pay for those services, and
  - to give owners an incentive to put property
     to use, or to sell it, or to demolish it in any case, to prevent its becoming derelict.

Unusable property, on the other hand, is not an asset which should be taxed at all.

- 6. If this distinction is valid, there has to be a rule to determine what is empty and what is unusable. As I understand it, the Revenue's answer is that anything needing minor repairs is empty; anything needing major repairs is unusable. That seems reasonable enough.
- 7. It follows that if you want to make empty property unusable, you can so damage it that it requires major repairs. In that sense, owners have an incentive to rip off their roofs. But they will only do so if they have no economic use, or prospect of use, for their buildings. Otherwise they would do better to earn income from the buildings, or keep them ready to earn income, and pay rates.

# Evidence

8. We are short of facts. Local authorities have discretion over empty property rates. But we do not know how many are charging the maximum - 50% of the non-domestic rate - and how many are charging something less. We think about half are charging less,

but we are not sure. Nor do we know how many buildings are losing their roofs, or why. I doubt if anyone is certain.

- 9. For what it is worth, the message we are getting from the DOE, the DOI and the Revenue is that people are only taking the roofs off buildings they are going to demolish anyway. They are demolishing them, in the main, because they are old and past it. This is what one would expect in the depth of a severe recession. It is not helped by the fact that business rates are too high.
- 10. The speculative and anecdotal evidence, such as it is, thus argues for being fairly thick skinned about the present complaints.

# The RSG

11. LG's concerns point in the same direction. If we restrict local authorities' right to levy empty property rates in 1983-84, that would deny them income on which they are reckoning. They could not make good the loss by levying supplementary rates. So they would demand extra RSG. This might not be the end of the world, as the sums involved appear to be relatively small. But to increase the rate of government support for local authorities would run counter to government policy. Moreover, some authorities would probably get more in extra grant than they would lose in income; so their spending would rise.

# What can be done?

- 12. That said, there is nothing sacrosanct about the present rules. It is one thing to say that rates should be levied on empty property. It is another to say that they should be levied at a maximum of 50%, as now. The figure could just as well be 40%, or 30% or 60% or 70%.
- 13. It is only right to have another look at the figure in the light of the recession. More companies than before must be faced with idle property, no uses, and no takers. They must presumably answer the following question: is it better to keep the property viable, and pay the rates and maintenance

bills to do so, or to write it off and save the cash? The higher are empty property rates, the more buildings will tend to be written off. At least in a few cases, this may give rise to short sighted decisions.

14. It may be, therefore, that something should be done, and be done for 1983-84. But it may still not be worth the price of increasing the rate of government support to local authorities: better that they make do with less income (possibly burning up some of their balances). I suggest, therefore, that the Treasury's objective should be to go for whatever reduction from 50% Mr King is prepared to defend without increasing the RSG.

15. For 1984-85, we can afford to be more relaxed about a further reduction, if that seems sensible. No one knows what the RSG will be. So when the time comes, we can always say that it is higher than it would otherwise have been to compensate for a reduction, or further reduction, in empty property rates.

Re

ROBERT CULPIN



THE BOARD ROOM INLAND REVENUE SOMERSET HOUSE

11 February 1983

# CHANCELLOR OF THE EXCHEQUER

BUDGET: INCOME TAX OPTIONS

Mr Blythe's note today discusses the main income tax issues outstanding for the Budget. This note seeks to bring out the main questions on which you may wish to focus at next Tuesday's meeting (with cross-references to Mr Blythe's submission and the attached annexes).

# Income tax thresholds (paragraph 3 and ff of Blythe's note and Annex 1)

- 1. Does an  $8\frac{1}{2}$  per cent increase give acceptable results? (Danger points: interaction with NIC at around  $1\frac{1}{2}$  times average earnings; threshold as a percentage of average earnings compared with 1978-79).
- 2. Is 10 per cent over indexation out of range (meeting yardstick of tax threshold as percentage of average earnings)? Or 11 per cent (ensuring that no married man faces a bigger combined tax and NIC bill on 6 April 1983)?

Mr Robson Mr French Sir Lawrence Airey Mr Isaac Mr Blythe Mr Painter Mr Spence Mr Calder PS/IR

c Chief Secretary
Financial Secretary
Economic Secretary
Minister of State (R)
Minister of State (C)
Sir Douglas Wass
Mr Middleton
Mr Moore
Mr Kempt

3. To ensure that <u>no one</u> pays a bigger combined tax and NIC bill after 6 April 1983, would need <u>either</u> 17 per cent above indexation <u>or</u> a reduction in the basic rate. Can we rule these out?

# Higher rate tax (Blythe paragraph 8 and ffand Annex 2)

- 1. Should the higher rate thresholds and bands increase in line with the main personal tax allowances?

  (Danger points: higher rate taxpayers get bigger increase in post-tax incomes than basic rate taxpayers and though to a lesser extent bigger reductions in tax).
  - 2. If not, what smaller increase is acceptable?

# Investment income surcharge (Blythe paragraph 13 and f-and Annex 3

- Should there be any more than strict indexation? Or the same increase as the personal allowances?
- a reduction in rate or an increase in thresholds? (Effects on collection costs, basic rate taxpayers, the elderly).

# \*Age allowance (Blythe paragraph 18 and ff and Annex 4)

Should it increase by the same <u>percentage</u> as the main tax thresholds, or the same absolute <u>amount</u>? (Uncertain justification for age allowance itself, general question of burden on working population, perhaps also long-term implications for taxation of husband and wife).

Should we more than index - or abolish - the income limit for age allowance? (Staff savings and much broader simplification, costs, distributional implications.)

CLCH

A J G ISAAC

\* You asked about a combination of

I) hading the age allowance increase to the equivalent cath amount of the increase is main personal allowances

2) aboution of the income limit.

These are outlined in Annex 4 (newly arrived).

(1) (assuming 81/290+ index in on basic austraces)

source from (fully) £40m (PSBR 1923)4, 1984/5) staff saving 130 (comp 230 with full index'n)

core of £ 110m (full yr) [65m (PSBR 198314, 1984/5)

Staff saving 100 in 198314, 250 everbally

Compined package wer: £20m & PSBR (£45m fullyr) save so stoff; rising to 150 (compared to full 8'690 on allowance)

but increase in allowance threshold helps pooler aged abolition of limit helps better- of aged.

CR.

CHANCELLOR OF THE EXCHEQUER

PERSONAL TAX: BUDGET OPTIONS

From: R'A BLYTHE

INLAND REVENUE POLICY DIVISION SOMERSET HOUSE

11 February 1983

1. This note summarises the main options that you are considering both on general threshold increases and (more particularly) on higher rate thresholds, the investment income surcharge and age allowance, together with a brief exposition of the pros and cons. The tables and annexes attached provide supporting detail.

PLGMi

Mr Isaac is sending you a separate note more in the form of an annotated agenda.

# Main Packages

We are now focussing on the following three main options:-

c. Chief Secretary Financial Secretary Economic Secretary Minister of State (R) Minister of State (C) Mr Ridley Mr Harris Mr French Sir Douglas Wass Mr Burns

Mr Middleton Mr Kemp Mr Monger

Mr Cassel Mr Moore

Mr Hall

Mr Evans Mr Robson

Mr Martin

Mr Aaronson

Chairman

Mr Green

Mr Isaac

Mr Gracey

Mr Blythe

Mr Painter

Mr Walton

Mr Houghton

Mr Spence

Mr Calder

Mr Haigh

Mrs Penneck

PS/IR

Annex 4 to follow

Indexation	Revenue Costs		PSBR	Costs	Provisional Manpower Saving		
	1983/84	Full Year	1983/84	1984/85	1983/84	1984/85	
+ 6%	810	1,030	700	730	70	190	
+ 8½% <b>†</b>	1,170	1,490	1,010	1,060	140	370	
+ 10%	1,320	1,680	1,140	1,200	180	450	

4. All these improve thresholds in real terms over 1978/79 and hit the following additional targets:-

Indexation + 6% would re-establish clear water, but not by much, between the tax threshold and the basic pension for widows and single women under 65 (assuming pensions increase by 6½% less 2%

Indexation + 8½% would i.reduce or match average rates of tax
+ NIC for 1982/83 for all contracted-in
who are still paying tax (assuming
earnings growth of 6½% between
1982/83 and 1983/84) (see Tables 1 and
2).

ii.reduce average rates of tax compared to 1978/79 for married men on % average earnings or above (about 2/3 of earning married men) (see Table 3).

claw back in November 1983).

iii.give married men a tax reduction of
 just over £2 per week.

Indexation + 10% would i.restore allowances to the same percentage of average earnings as in  $\frac{1978/79}{}$  and  $\frac{1979/80}{}$ .

This package includes the extra £10 on the married man's allowance as agreed at your meeting on 3 February.

- ii.reduce the increase over 1982/83 in the average rate of tax + NIC for those contracted-out at around one to one and a half average earnings (see Tables 1 and 2).
- 5. More generally, it follows of course that the more generous the package, the more favourable the comparison with the recent past that emerges on all the criteria identified, including the poverty and unemployment traps, and the more staff-savings are achieved.
- 6. Equally obviously, the constraints are cost and the political concern about "over-generosity".
- 7. The attached Annex 1 explains and illustrates the NIC problem which arises even under the more generous options over the income range towards the top of the basic rate band for both the contracted-in and the contracted-out.

# Higher Rate Thresholds

- 8. The options are either:
  - i. to increase the higher rate thresholds by the same percentage as the main allowances,

or

- ii. to increase them by something less.
- 9. The arguments in favour of an across-the-board increase are that:
  - it maintains the broad and simple principle that tax reductions when they can be made should apply throughout the income range (the obverse of the "broadest shoulders etc" when the tax burden has to be increased).
  - failure to do so adds to the steepness in the marginal rate progression at the higher levels of income (which in the UK is already steeper than in most other countries).

- failure to do so would be seen as a retraction from the thrust of the changes made in 1979.
- it represents, compared with indexation, less than one-tenth of total full year revenue costs of any of the main options.
- it achieves a quarter to a third of the full year staff savings.
- 10. Against this, the concern is that to carry the same percentage increase through to the higher rate thresholds inescapably means that in both cash and proportionate terms higher rate payers gain more than all or most basic rate payers.
- 11. We have done some calculations (see Annex 2) to try to find out whether a lower level of increase to the higher rate thresholds would enable sustainable claim to be made to counter criticism of "too much benefit to the well-off". Our conclusion is that a restriction to indexation or just above it would make possible a claim of sorts comparing higher rate payers to those on average earnings, but that the presentational advantage would be very limited.
- 12. For all these reasons, and in particular for the staff savings, our recommendation is to make an across-the-board increase.

# Investment Income Surcharge

- 13. Apart from matching an increase in the threshold to that in the main allowances, two options have been identified:
  - i. to reduce the rate from 15 to 10 per cent\*,

<sup>\*</sup> The costings and staffing effects have been calculated from the base of simple indexation of the threshold - it would of course be possible to reduce the rate on top of increasing the threshold by indexation + 6, 8½ or 10 per cent. The costings are atforecast 1983/84 income levels and depend critically on the future path of interest rates.

- ii. to increase the threshold to £11,000 at the same cost as i.
- 14. Either option would go some way towards meeting the pressure for abolition, at a full year revenue cost of £m85 (PBSR cost 1983/84 negligible and 1984/85 £m35).
- 15. In favour of the rate reduction, it would clearly be perceived as a step towards abolition (cf NIS). On the other hand, it would not reduce the IIS paying population or save any staff 200 staff would be collecting £m165 instead of £m250.
- 16. In favour of the substantial threshold increase, it would give more benefit than a rate reduction to the lower range of investment incomes and in particular to the elderly (which would help towards the "fairness balance" of the Budget), and, if Ministers wished to make their intentions clear, could be positively presented as a move towards abolition in the same way as a rate reduction. It would also reduce the IIS paying population by more than a half and save eventually 110 staff 90 staff would be collecting £m165 instead of (as now) 200 collecting £m250.
- 17. Our strong preference between the two options is for the substantial threshold increase. It has important presentational advantages and would mean that the same amount of IIS would be collected at less than half the costs of the rate reduction option.

# Age Allowance

- 18. On the level of the age allowance itself, there are basically two options:
  - i. to increase the age allowance by the same percentage as the main personal allowance;
  - ii. to increase it only by the same cash amount.

- 19. A separate, but related option (pointing in the opposite direction) is to remove the age allowance income limit altogether.
- 20. These are discussed in detail in Annex 4.
- 21. The arguments in favour of restricting the increase in the age allowance itself (now regarded by Ministers as less justified, at least in its present form) are that it would cut down on what has arguably become too big a lead over the main allowances, that the restriction could assist on a possible transition eventually to independent taxation with transferable allowances and that it would save a full year revenue cost of £m60 (1983/84 PSBR £m40) compared with an increase equal to (say) indexation plus 8½ per cent.
- 22. Against this there are of course the political difficulties of singling out the aged for relatively unfavourable treatment, but the generous increase even if restricted to the cash uplift in the main allowance does offer an opportunity for action if Ministers wish to take it.
- 23. On the income limit, there is strong case in principle for removal. It would be a significant simplification in the system and yield substantial staff savings eventually about 250, but would cost £m110 in a full year (1983/84 and 1984/85 PSBR cost £m65) on top of indexation plus 8½ per cent. Thus this option has broadly the same revenue costs as the IIS options considered above and staff savings of the same order as abolition of IIS.
  - 24. It would however benefit much of the same population affected by action on IIS, and if a choice has to be made IIS looks to be the stronger candidate. Relaxing the age allowance régime would be inconsistent with the view that it is already over-generous.

K

R A BLYTHE

x The income limit - and tex offices failure to apply it properly - is one of the major cause of complaint from the elderly, and of PCA cases \_

7.5

8.2

# PERCENTAGE INCREASE IN NET INCOMES BETWEEN 1982-83 AND 1983-84

Single

8.3

Indexation +10.0%

7.1

		J					
Multiples of Average Earnings (1983-84 Est)	1/4	1/2	<sup>2</sup> /3	1 %	1½	2	3
£/pw	43.07	86.15	114.87	172.30	258.45	344.60	516.90
(1) AFTER TAX							
Indexation	6.3	6.4	6.4	6.4	6.4	6.3	6.3
Indexation + 6.0% Indexation + 8.5%	7.7 8.3	7.2 7.5	7.0 7.3	6.9	6.7 6.9	7.4	7.7 8.2
Indexation + 8.5% Indexation +10.0%	8.6	7.7	7.3	7.1 7.1	6.9	7 • 8 8 • <b>0</b>	8.6
b.							
(2) AFTER TAX AND	NIC (CO	TRACTED.	-IN)				
Indexation	6.0	6.0	6.0	6.0	6.0	6.0	6.1
Indexation + 6.0% Indexation + 8.5%	7.5 8.2	6.9 7.3	6.7 7.0	6.5	6.4		7.6 8.1
Indexation +10.0%	8.5	7.5	7.2	6.7	6.6	7.8	8.5
							20
(3) AFTER TAX AND	NIC (CO	NTRACTED-	-OUT)		23		*
Indexation	5.8	5.7	5.6	5.6	5.6	5.7	5.9
Indexation + 6.0% Indexation + 8.5%	7.3 8.0	6.5 6.9	6.3	6.0 6.3	5.9 6.1	6.8	7.3 7.9
Indexaction + 0.5%	0.0	7 1	6.7	6.3	6.1	7.2	7 * <del>9</del>

- Notes: 1. Earnings are assumed to increase by 6½% between 1982-83 and 1983-84.
  - The box encloses those cases where the average rate of tax (or of tax plus NIC) <u>increases</u> between 1982-83 and 1983-84.

6.7

6.4

6.1



# PERCENTAGE INCREASE IN NET INCOMES BETWEEN 1982-83 AND 1983-84

# Married

Multiples of Average Earnings (1983-84 Est) £/pw	1/2 86.15	<sup>2</sup> /3 114.86	Average	1½ 258.45	2 344.60	3 516.90	5 861.50
(1) AFTER TAX							
Indexation	6.3	6.4	6.4	6.4	6.3	6.3	6.3
Indexation + 6% Indexation +8.5% Indexation + 10%	7.5 8.0 8.2	7.3 7.7 7.9	7.0 7.3 7.4	6.9 7.1 7.1	7.4 7.9 8.1	7.8 8.4 8.8	8.1 8.8 9.3
(2) AFTER TAX AND						12	<b>196</b> 0

Indexation	6.0	6.0	6.0	6.0	6.0	6.1	6.2
Indexation + 6% Indexation +8.5%	7.2 7.8	7.0 7.4	6.7 7.0	6.5 6.7	7.2 7.7	7.7 8.3	8.0 8.7
Indexation + 10%	8.0	7.7	7.2	6.8	8.0	8.7	9.2

# (3) AFTER TAX AND NIC (CONTRACTED-OUT)

Indexation	5.6	5.6	5.6	5.6	5.7	5.9	6.0
Indexation + 6%	6.9	6.6	6.3	6.1	6.9	7.4	7.8
Indexation +8.5%	7.4	7.0	6.6	6.3	7.3	8.0	8.6
Indexation + 10%	7.7	7.2	6.7	6.4	7.6	8.4	9.0

### Notes: 1. Earnings are assumed to increase by 6½% between 1982-83 and 1983-84.

The box encloses those cases where the average rate of tax (or of tax plus NIC) increases between 1982-83 and 1983-84. 2.

	le men an	d women	and earning wives				Married men					
Multiple of average earnings	4	1/2	<sup>2</sup> /3	34	1	1½	12	<sup>2</sup> /3	3/4	1	1½	2
1978-79 1979-80 1980-81 1981-82 1982-83	4.9 4.9 6.3 8.6 7.7	17.3 16.6 18.1 19.3 18.8	21.2 20.0 21.1 22.0 21.6	22.5 21.1 22.1 22.9 22.6	25.2 23.3 24.1 24.7 24.4	27.8 25.5 26.0 26.4 26.3	9.9 9.9 11.5 13.3 12.6	15.7 14.9 16.1 17.5 16.9	17.6 16.6 17.7 18.9 18.4	21.5 19.9 20.7 21.7 21.3	25.3 23.3 23.8 24.4 24.2	27.4 25.0 25.7 27.2 26.6
1983-84 Indexation	7.8	18.9	21.7	22.6	24.5	26.3	12.7	17.0	18.5	21.3	24.2	26.7
Indexation + 6% Indexation + 8.5% Indexation + 10%	6.6 6.1 5.8	18.3 18.0 17.9	$\frac{21.2}{21.0}$ $\frac{20.9}{20.9}$	$\frac{22.2}{22.0}$ $\frac{21.9}{21.9}$	$\frac{24.2}{24.0}$	$\frac{26.1}{26.0}$ $\overline{26.0}$	11.8 11.3 11.1	16.3 16.0 15.9	17.8 17. <b>5</b> 17.4	$\frac{20.9}{20.6}$	$\frac{23.9}{23.8}$ $\frac{23.7}{23.7}$	$\frac{25.9}{25.6}$

- 1. Average earnings are for full time adult men in GB for all occupations and assume an increase in average earnings of 6.5% between 1982-83 and 1983-84
- 2. Husbands and earning wives are treated separately (thus the effect of the wife's earnings election is ignored).
- 3. Single women and earning wives a significant proportion of the latter work part-time have lower earnings on average than married men. The left-hand half of the table, therefore, shows lower multiples of average earnings (which are for full-time men) than the right-hand half. About half of single men and women and earning wives as a group earn less than ½ average earnings for full-time men.
- 4. Calculations of tax assume that only basic personal allowances are due.
- 5. Tases where average rates in 1983-84 are the same as or below 1978-79 are under-lined.

#### COMPARISONS INVOLVING BOTH TAX AND NIC

1. A possible presentational difficulty exists with all three main packages considered in the note. As a result of the increase from April 1983 in the Upper Earnings Level (UEL) for NIC from £220 to £235 per week, tax and NIC due in 1983-84 will be greater in cash terms than in 1982-83 at given levels of earnings within/shown in table 1 below. This was referred to in Mr Spence's note of 7 February which showed that the point would emerge clearly from the tables normally put out on Budget Day in the Press Notice describing the Budget proposals.

#### The attached

- 2. /table shows that increasing the package does not significantly narrow the earnings band affected (which broadly runs from the UEL to the top of the 1982-83 basic rate band) but does reduce the cash loss.
- 3. This is a <u>static</u> comparison and it results primarily from the (necessary) increase from one year to the next in the UEL and not from next year's increase in the NIC rate. Nevertheless, the Opposition may be expected to get what they can out of it. On a <u>dynamic</u> basis, which allows for growth in earnings between the two years, the 8½% package will ensure that none of the <u>contracted-in</u> pay a higher average rate of tax and NIC in 1983-84 than in 1982-83.
- 4. To avoid the maximum static loss of 29p for the married contracted-out under the 8½% package by means of a further threshold increase would require just over £50 more on the married allowance and a package of about 11% over indexation). In the same way, to eliminate the loss of 63p for the single contracted-in under the 8½% package would, however, require an extra £110 on the single allowance (giving a package of about 15% over indexation) and an even greater increase would be needed for the single contracted-out.

<sup>(1)</sup> see footnote (1) to attached table.

# RANGE OF EARNINGS WHERE PAYMENTS OF TAX PLUC NIC INCREASE BETWEEN 1982-83 AND 1983-84

# (Figures in brackets show maximum weekly cash loss)

		Single
	Contracted-in	Contracted-out
Indexation + 6%	£225 - £285 (86p)	£182 - £289 (£1.27)
Indexation + 8½%	£228 - £283 (63p)	£220 - £287 (£1.04)
Indexation + 10%	£229 - £281 (52p)	£222 - £286 (93p)
15		9
120		Married
	Contracted-in	Contracted-out
Indexation + 6%	£232 - £295 (29p)	£225 - £300 (70p)
Indexation + 8½% (1)	*	£230 - £297 (29p) (1)
Indexation + 10%	*	£233 - £295 (18p)

<sup>(\*)</sup> No losses, but gains of only  $llp^{(1)}$  per week between £235 and £293 per week under indexation +  $8\frac{1}{2}$ %; and gains of 23p per week between the same earnings levels under indexation + 10%.

<sup>(1)</sup> The package of indexation + 8½% considered here has £10 higher married man's allowance than the package in Mr Spence's note of 7 February 1982. The losses (gains) are 5p-6p lower (higher) than the corresponding figures in that note.

# Higher rates: Possible options for reducing the 'gain' from the Budget for the high paid compared with the lower paid.

- 1. If higher rate thresholds are increased by the same % over indexation as the main allowances, then:
  - (a) on a dynamic comparison, the highest paid will get a bigger percentage increase in net income after tax than most basic rate payers
  - (b) on a static comparison higher rate payers will get a bigger <u>percentage reduction in tax</u> than <u>most</u> basic rate payers.
    - the higher rate payer will of course also get a bigger cash reduction in his tax bill than basic rate payers, but this is arithmetically inevitable unless there is a swingeing reduction in higher rates thresholds.
- 2. Effects of holding down higher rate threshold increases.

Assume an  $8\frac{1}{2}$ % increase in main allowances (and  $6\frac{1}{2}$ % increases growth between 1982/3 and 1983/4);

- (a) on the <u>dynamic comparison</u> (ie % increase in net income after tax);
  - (i) for people on ½ average earnings to 'gain' more than any higher rate payer, it would be necessary to hold higher rate thresholds and bands down to about 4% over indexation;
  - (ii) for people on average earnings to 'gain' more than any higher rate payer, higher rate thresholds would have to be held to about 12% over indexation;
  - (iii) for people towards the top of the basic rate band to gain more than any higher rate payer, higher rate thresholds would have to be held to below indexation.

- (b) on the 'static' comparison (ie percentage reduction
   in tax bills);
  - (i) people on ½ average earnings will get a bigger percentage reduction than any higher rate payer even if higher rate thresholds go up by 8½% over indexation (eg a 21.9% reduction for the married man on £4,000 compared with a 7.5% for the £20,000 man and 6.2% for the £40,000 man);
  - (ii) for married men on average earnings to gain more than any higher rate payer higher rate thresholds would have to be held to about 2% over indexation;
  - (iii) for people near the top of the basic rate band to gain more than any higher rate payer, higher rate thresholds would have to be held well below indexation (and perhaps below 1982/3 levels).

#### Conclusion

- (a) A few higher rate payers will 'gain' over some basic rate payers - on either point of comparison - even if higher rate thresholds are held down to indexation;
- (b) for people on <u>average earnings</u> to 'gain' over all higher rate payers, on either point of comparison higher rate thresholds would have to be held to about 1% or 2% over indexation;
- (c) for people on half-average earnings to gain, around 4% or less on higher rate thresholds would do the trick on the dynamic comparison. But it is a narrow target area. And they do much better than higher rate payers on the static % reduction in tax comparison with 8½% on higher rate thresholds.
- So (d) Paying the price of holding down higher rate thresholds would yield a very limited presentational return (particularly as on the tax/NIC comparison the highest paid 'gain' more than the lowest paid on any point of comparison.

\*- 42 \*\*

# IIS - 10% rate reduction on £11,000 equivalent cost threshold increases

This note looks at the effects of a rate reduction to 10% or a threshold increase to £11,000 (which would cost about the same). For illustration, we assume an 8½% increase over indexation for the main personal tax package.

## The base points

If the 15% rate is unchanged:

	Indexation	Indexation + 82%	
threshold	£6,600 (£6,250 for 82/3)	£7,100 (+ £500 over indexation)	
yield	£m250	£m235	
numbers paying	230,000	205,000	
staff	200	180	

The full year cost of  $8\frac{1}{2}$ % would be £m15. The PSBR cost of  $8\frac{1}{2}$ % would be negligible in 1983/4, and £m5 in 1984/5.

Increase of 6% or 10% would produce  $\underline{\text{very}}$  small variations from the figures for  $8\frac{1}{2}$ %.

# Effects of a rate reduction to 10% or a threshold increase to £11,000

The <u>full year cost</u> of each option would be about £m85 <u>assuming</u> the 10% rate was combined with indexed thresholds. The <u>PSBR cost</u> would be negligible in 1983/4, £m35 in 1984/5. In summary the effects would be:

	10% rate	Threshold increase			
threshold	£6,600	£11,000			
yield	£m165	£m165			
numbers paying	230,000(as for indexat	ion) 100,000			
staff required	200 (as for indexation	90 (110 saving over indexation)			
NB If the 10% r	ate was on top of an 8½	% increase in thresholds			
the full year cost would be about £m100 - equivalent to a £12,500					
threshold (doubl	e 1982/3 levels)				

1 =

## Distributional Effects - who would benefit

At present, nearly half of people paying IIS are basic rate payers. For the elderly (half of the IIS population) the ratio of basic rate to higher rate is 55:45; for the under 65s it is 35% basic rate to 65% higher rate. (See background note on p.3)

- So (i) a 10% rate would give the greatest benefit to those with the biggest investment incomes usually higher rate payers and would leave 105,000 basic rate payers liable to IIS
  - (ii) an £11,000 threshold would give the greatest benefit to those with smaller investment incomes, and would take most basic rate payers out of IIS entirely.

#### Cost Effectiveness of IIS after the change

With a rate reduction we would have the (present) 200 staff collecting £m165 tax. So IIS would become more staff intensive. The cost of collection would increase by one-third - from the present £m1.25 to £m0.82 per staff unit. By contrast, with an £11,000 threshold, we would need only 90 staff to collect £m165 tax. This would reduce the cost of collection by more than one-third from £1.25 to about £1.80 per staff unit. So this collection cost would be more than halved, compared with the rate reduction option.

# Rate reduction or threshold increase? - Pros and Cons

Either option would of course significantly lighten the tax burden. Either could be a step towards abolition — and could be publicly signalled as such if desired. It is a matter of judgement which would be taken as the more convincing signal by those who are pressing for abolition.

## Advantages of rate reduction (compared with threshold increase)

- (a) a 5% reduction in rate would probably have a sharper impact.
- (b) it would give the greatest benefit to those at the top of the investment income scale (<u>if</u> that is the desired effect).

# Advantages of a threshold increase

- (a) It would make IIS more cost-effective in sharp contrast with a rate reduction.
- (b) It would give the greater benefit to those with smaller incomes (<u>if</u> that is the desired effect) and would take out of IIS a large number of basic rate payers.

  Presentationally this should be a positive point (particularly as the majority of those taken out would be elderly the group whose 'penalisation' by IIS is the main focus of criticism).

#### Background Note:

IIS PAYERS BY MARGINAL RATES, 1982/83

Number of tax units in thousands

	All persons	Over 65	Under 65
All IIS payers	250	125	125
Basic rate IIS payers	115	70	45
Higher rate IIS payers	135 "	55	80
of which, 40%	25	15	10
45%	40	20	20
50%	25	10	15
55%	15	5	10
60%	30	5	25

 $\frac{\rm NB}{\rm T}$  These figures are for 1982/83, whereas the figures in the rest of the note are for the (smaller) IIS population for 1983/84.

1/611/2

1. MR HOPKINSON

2. CHANCELLOR OF THE EXCHEQUER

FROM: S A GODBER

DATE: 11 February 1983

cc Chief Secretary
Financial Secretary
Economic Secretary
Minister of State (C)
Minister of State (R)
Sir A Rawlinson
Mr Middleton
Mr Monck
Mr Pestell

Mr Pirie Mr Culpin Mr Ridley

Mr Harris

Mr Bridgeman - RFS

#### IMPROVEMENT GRANTS

Before your meeting on Monday to discuss the possibility of a construction package, you might like to have a further note on the improvement grant proposals you will be discussing in the light of Mr French's minute of 9 February.

- 2. The Chief Secretary (in his minute to you of 4 February) has identified further changes to the scope of improvement grants as a possible fruitful area for action in a construction package. The changes were originally proposed by DOE Ministers at the end of last year to coincide with the publication of the English House Conditions Survey. There are three elements:
  - (i) making houses built between 1919 and 1945 eligible for repairs grant.
  - (ii) increasing eligible expense limits on improvement and repairs grants by 15%.
  - (iii) increasing rateable value limits from the current levels of £400 in Greater London and £225 elsewhere to £475 in Greater London and £300 elsewhere.
- 3. In other words, the point raised by Mr French would be dealt with if you decided to adopt all DOE Ministers' proposals on improvement

4,

grants.

- 4. You will, however, have noted the Chief Secretary's preference for enveloping if anything is to be done on housing. If you also wish to make some further concession on improvement grants, you might find it helpful to have some idea of DOE Ministers' likely preferences within the three changes listed above although, you would presumably want to consult them at some stage.
- 5. Mr Stanley pressed hardest for the inclusion of inter-war houses within repairs grants (item(i)). This is consistent with the emphasis of your last budget package on repairs and a direct response to the evidence of the English House Condition Survey of a large increase in unfitness and heavy repair costs amongst inter-war houses. There is also a strong case for increasing eligible expense limits as building costs have increased by some 15% since the existing limits were set in 1980.
- 6. Although the case which Mr French makes for an increase in rateable value limits is valid, it is more than anything a comment on the influence of an arbitrary cut off point for any grant or tax concession. There will always be houses which are just outside the eligible expense limit and individuals who will be encouraged to manipulate circumstances in order to achieve a benefit. nothing new about this: rateable values have not changed since the existing limits were introduced. To make this change would, therefore, simply mean making the improvement grant scheme more generous without the same underlying theme - the repair of those houses most in need on which you based your earlier budget package. There is a general question whether there should be rateable value limits at all or whether local authorities should have discretion to give grants whenever they identify housing need. This is something, however, which might better be examined in the context of the general review of improvement policy which we are about to start with DOE.

S A GODBER

PLEASE ATTACH HANKER IK TO MR BRYTHES SUBMISSION OF THE.

11 TH FEBRUARY.

SUBTRET! PERSONAL TAX: BUDGET OPTIONS

Chief Secretary Financial Secretary Economic Secretary Minister of State (R) Minister of State (C) Mr Ridley Mr Harris Mr French Sir Douglas Wass Mr. Burns Mr Middleton Mr Kemp Mr Monger Mr Cassel Mr Moore Mr Hall Mr Evans Mr Robson

> Mr Martin Mr Aaronson

Chairman
Mr Green
Mr Isaac
Mr Gracey
Mr Blythe
Mr Painter
Mr Walton
Mr Houghton
Mr Spence
Mr Calder
Mr Haigh
Mrs Penneck
PS/IR

And 4 to

follow

# Age Allowance - the level of the allowance and abolition of the income limit.

- t. This note looks at two possible variants from the base point of increasing age allowance and the income limit by the same percentage as the main allowances.
- Z These variants are:
  - (i) increasing age allowance by less than the main allowances
  - (ii) abolishing the income limit.

# The case for holding down increases in age allowance.

- 3 Ministers have come to the view that age allowance is excessively generous for a number of reasons:
  - (a) it is doubtful whether a special relief for <u>all</u> over-65s can now be justified - many are hale and hearty and have <u>lower</u> living expenses than younger people (no travel to work expenses, free bus passes etc)
  - (b) in any event, the present lead of age allowance over the main allowances is excessive (it is 30% plus).
- the radical options would be to confine the allowance to the over-75s, or to abolish it altogether. These are not realistic options for the time being. So Ministers have concluded the only angle of approach in the short term is to hold the increase in age allowance below the increase for the main allowances, when opportunity offers.
- A reduction in the generosity of age allowance would also have advantages on the <u>taxation of husband and wife</u>. The elderly as a group would gain considerably more than any other group from the introduction of ITTA, so their present advantages over younger people would be further increased. Reducing the age allowance (in relative terms) between now and the introduction of ITTA would limit the gains to the elderly. It would also help with the

transitional problems with the group where one partner is over 65 and the other is under 65 - the main group of losers among the elderly. The smaller the lead of age allowance over the main allowances, the smaller the number of 'losers' in this group, and the smaller the amount of their losses. If age allowance is held down, the number of losers in this group will be reduced, and those who lose will have smaller losses.

## The effect of holding down age allowance

6. The main option here seems to be to hold the age allowance down to the same <u>cash</u> increase over 1982/83 as for the main allowances. Taking the 8½% package for illustration this would give about a 5% increase over indexation:

aged single would increase by £100 over indexation (£70 less than the full 8½%, an extra 40p per week tax)

aged married would increase by £170 over indexation (£110 less than the full 8½%, an extra 63p per week)

- 7. This would slightly reduce the advantage for the elderly, (though still leave them with a substantial increase in thresholds in real terms). Apart from this the other main advantage is the cost savings. Compared with an 8½% increase, it would save £m60 in a full year and £m40 PSBR (1983/84 and 1984/85) a saving of about two-fifths of the cost of the full 8½% over indexation.
- & The potential disadvantages would be:
  - (a) political there would be objections to the elderly doing less well from the budget than other taxpayers, even though the elderly would still have
    - a big cash reduction in tax bills
    - a reduction in average rates of tax (and, of course, no addition to NIC)

- more 'clear water' between pension and tax threshold than in 1982/83 and a smaller proportion of their pensions going in tax;

# (b) number of elderly taxpayers:

there would be about 100,000 more elderly taxpayers than with a full  $8\frac{1}{2}$ % increase, though the number would still be 150,000 fewer than with bare indexation;

(c) staff requirement:

the Revenue would forego a staff saving of 130 - the staff saving over indexation would be 130 (still significant) compared with the 230 staff saving from the full 83%

The broad pattern of advantages and disadvantages would be the same if this restriction on age allowance was combined with  $6\frac{1}{2}$ % or 10% packages. We will provide detailed figures on this if required.

# 10 Other variants

- (a) It would be possible to achieve a smaller restriction by giving the same cash increase over indexation as for the main allowances. This would give about 6½% over indexation on an 8½% package, compared with the 5% increase discussed above. We could provide further details of this modest variant if required;
- (b) At the other extreme, it would be possible to hold age allowance increases down to bare indexation. Politically this would be more difficult inter alia, the increase in tax thresholds would be less than the increase in pensions received in 1983/84, and this would be represented as an increase in the tax burden on pensioners. Compared with the more limited options the revenue saving would be greater, but the staff requirement would be correspondingly higher. Overall, this does not seem a promising line of approach.

# The Age Allowance Income Limit

- if There are a number of arguments for abolishing the income limit:
  - (a) in principle, it is difficult to justify having any income limit on age allowance. If the relief is justified at all, it should be available at all income levels;
  - b) it would be a valuable simplification the complexities of the marginal band for incomes just above the limit gives considerable <u>problems</u> to the public and to the Revenue.
  - (c) it would give a substantial staff saving about 250 eventually, and about 100 in 1983/84.

#### On the other hand:

- (a) the <u>cost</u> of abolition would be substantial. The full year cost of abolition would be £m110 an extra £m65 and £m75 respectively on PSBR for 1983/84 and 1984/85;
- (b) the argument in principle for abolishing the income limit is not compelling, if it is accepted that age allowance itself is an unsatisfactory relief.
- Beyond this, there is the question of priorities. The political difficulties of holding back on age allowance ("penalising the ordinary pensioner") could be increased if the income limit was increased at the same time (because it would be seen as benefitting the rich). So to some extent action on the income limit is a competing priority with action on the age allowance itself. Action on the income limit would also be a competing priority with action on IIS. The elderly who benefitted from a substantial reduction in the IIS burden would also benefit from abolition of the income limit. The two changes in the same budget could provoke criticisms that the 'rich elderly' were being treated too generously. There seems a strong case

for saying that action on IIS should rate a higher priority than action on the aged income limit, if they are seen as competing priorities.

### Conclusion

- on the level of age allowance there seem to be strong arguments for action to restrict the increase in age allowance, and narrow the gap between this and the main allowances. In the context of a general package in the range 6% 10% holding the increase down to the same cash increase as the ordinary allowances would be a modest restriction. It might be politically acceptable, though this is for Ministers to judge. Political considerations apart, part of the price to be paid is the staff savings foregone, to be balanced against the revenue saving.
- (ii) On the income limit, there seems a reasonable case for action, but not a compelling one. If it is regarded as a competing priority with action on IIS, it does not seem a promising candidate for this year.



FROM: E KWIECINSKI DATE: 9 February 1983

PS/CHANCELLOR

Chief Secretary Economic Secretary Minister of State (R) Minister of State (C) Mr Ridley Mr Harris Mr French Sir D Wass Mr Burns Mr Middleton Mr Kemp Mr Monger Mr Cassell Mr Moore Mr Hall Mr Evans Mr Robson Mr Martin Mr Aaronson Mr Spence - IR

PERSONAL TAXATION: AN 81% PACKAGE OVER INDEXATION

The Financial Secretary has seen Mr Spence's note of 7 February.

He has commented that  $8\frac{1}{2}\%$  is the very minimum needed to look respectable.

₩. E-KWIECINSKI

PS/IR



FROM: PS/Minister of State (C)

DATE: 14 February 1983

MR MOORE

PS/Chancellor CC PS/Chief Secretary PS/Financial Secretary PS/Economic Secretary PS/Minister of State (R) Sir Douglas Wass Mr Burns Mr Middleton Mr Kemp Mr Monger Mr Cassell Mr Evans Mr Hall Mr Robson Mr Monck Mr Aaronson Mr Ridley Mr French Mr Harris PS/Inland Revenue

Mr Blythe Mr Spence

PERSONAL TAXATION: APPROACH TO THE 1983 BUDGET
The Minister of State (C) has seen Mr Spence's minute of 7 February.

The Minister wonders whether we ought also to look at some typical examples of how personal tax changes will affect home buyers — who will face extra tax as a result of code numbers not being adjusted when mortgages came down last month (and in addition, will not the changeover to MIRAS add to the confusion?).

The Minister would be grateful if he could be provided with a clear idea of the overall effect of all these changes in some typical cases.

Ros Dunn

MRS R M DUNN



From: F '. I feld Date: 15 February 1953

cc -



Chancellor of Exchequer

Sir Douglas Wass

Sir Anthony Rawlinson

Mr Wilding

Mr Bailey

Mr Kemp

Mr Burgner

Mr Pestell

Mr Hart

Mr Stibbard

Mr Hall

#### TREASURY SELECT COMMITTEE

Mr Kemp, Mr Hart, Mr Stibbard and I gave evidence to the TCSC yesterday about this year's PEWP.

- 2. The Committee did not get through their questions; they will send us a further list of written questions on which they want urgent replies, so that they can publish their report as soon as possible. They hope for a debate before the Budget, which the Leader of the House half-promised at the Business Statement last week.
- The questioning was not very penetrating. The bit that makes the newspapers today is their criticism of underspending on capital account. We tried to say that this was a complex phenomenon, not wholly within Government's control, for which there were a variety of causes. But they seized on the Prime Minister's letter to the local authorities. The Government was excused of ignoring past recommendations from the TCSC that the proportion of capital expenditure should be increased. All this was pretty predictable, and I do not think we said anything new or dangerous.
- 4. There was less interest in the question of 'volume' than we had expected; some criticism of the alleged unrealism of the inflation assumptions; and the usual bit from Mr Howell about public sector manpower.
- 5. We were also criticised for publishing the expenditure figures exparately from those for tax. I said that the Committee could not have it both ways. They had asked us for an Autumn Statement, giving a preview of both sides of the account; we had done so. They had asked us to accelerate the PEWP; we had done so. They would now have to wait for the Budget.

- They also quizzed us about the question of cyclically-adjusted PSBR and pub\_c expenditure. We stuck to the line of last year's EPR article. I said we could not mesure the increase in eg unemployment benefit caused by the cycle unless we knew the neutral baseline. Mr Kemp added that, as the Chancellor had said, the text of any PSBR was what could be financed without increasing interest rates.
- 7. They made relatively little out of the Sunday Times article, which claimed that the reduction in this year's planning total was "all done by mirrors". We insisted that there was shortfall in last year's PEWP (not separately identified) as well as in this year, and that we had done nothing new. They seemed to accept this.

R

P Mountfield



SECRET

FROM: CHIEF SECRETARY
DATE: 15 February 1983

CALTARY TO THE PERSON

cc. PPS SIR A Rowlinson Mr monger

PRIME MINISTER

You asked me recently whether we might give up our proposal to make an adjustment to this year's social security uprating on account of last year's overshoot and instead return to the historical method of uprating.

- 2. I have discussed this idea with the Chancellor. We have considerable reservations about it.
- 3. First, reversion to the historical method is unlikely to be less controversial than making the adjustment, and could be more so. If the historic method produced an uprating equal to that which would have been produced by the forecast method less the adjustment, then it would appear that the Government, having calculated that it would fail to carry the adjustment, was just trying to achieve the same result by different means. What matters to the pensioner is the level of the uprating, not how it was calculated. By using a different method of calculation, the Government would appear devious as well as mean.
- 4. I deal with the possible outcomes for the uprating below. But it looks now as though the May inflation figure, on which a historical uprating would logically be based, could well be the lowest of the year. The Government would be accused of having chosen this month, of all possible months, as the basis for the uprating, purely in order to save what it would otherwise have saved by the adjustment. We would stir up an entirely new argument about the merits of the alternative uprating methods; and our change of tactics would be taken as an admission that inflations on the way up again, not only through 1983 but afterwards.

- 5. We could only escape the accusation of meanness if it were clear that the uprating which would be produced by historical method were higher than that produced by the forecast method less the adjustment. But that of course would mean additional public expenditure.
- 6. In practice, there may not turn out to be much in it either way. On present prospects, the May inflation rate will be in the range 3½%-5%, with perhaps the most likely outcome giving an uprating of 4%-4½%. The Budget forecast of inflation in the twelve months to November is likely to be in the range 5-7%, with 6% as the most likely figure, giving an uprating after the adjustment of 4%. There is a range of possible outcomes but a risk of additional expenditure. If the historical method upratin were 1% higher than the forecast method, it would mean additional public expenditure of about £100 million in 1983-84 and about £300 million in a full year.
- 7. We shall not know which method would be more expensive until June, when the May inflation rate is known. But there is a real risk that sums of the order of £300 million in a full year could be at stake, and this uncertainty about public expenditure could be damaging at Budget time. Under the forecast method of course the uprating is fixed at Budget time on the basis of the Budget forecast, so that the effect on public expenditure is known.
- 8. We do not underestimate the difficulties of getting the adjustment. But they should be reduced by the benefit improvements which we have in mind. The Chancellor expects to announce a caring package in the Budget which will include several attractive, though inexpensive, measures to help the sick and disabled. There should also be a big increase in child benefit which will restore it to its real level when we entered office.
- 9. A last point is that a return to the historical basis would strengthen indexation by making the link between benefits and prices more certain and automatic. It would be difficult, if

not impossible, to avoid giving full price protection in the necessary legislation to all benefits, including those not covered by the present pledge of full price protection. Specific primary legislation would be needed in every year if we wished to increase benefits by less than the full amount of the historic inflation rate. Moreover, it would be much more difficult to carry through de-indexation in a new Parliament if we had just legislated to confirm indexation in the last year of the previous Parliament.

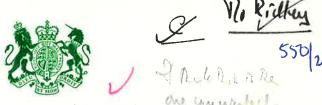
10. The balance of argument is clearly a matter of judgement. But we prefer to keep to the announced policy because the alternative could be equally or more controversial, would risk increasing public expenditure, and would strengthen indexation.

JSI. Cien

LEON BRITTAN
15 February 1983

[ Approved

ly Chief Jeinho



Government Chief Whip

12 Downing Street, London SW1

> Mr French

16 February 1983.

Sui Steffenting

CENTRAL COUNCIL MEETING, LONDON SATURDAY 26TH MARCH 1983

I enclose a copy of the Motion on Economic Policy which has been selected for debate from 2.15 - 3.15 on Saturday 26th March.

I have been asked to invite you to reply in a speech of not more than 15 minutes.

I should be grateful if you would confirm as soon as possible that you are able to do this.

Musting Mulan

The Rt Hon Sir Geoffrey Howe, QC, MP, Chancellor of the Exchequer.

# ECONOMIC POLICY AND TAXATION SOUTH EAST ESSEX CONSERVATIVE ASSOCIATION

"That this conference recognises that despite continuing world wide recession the Government has brought down the level of inflation and has not reneged on measures for which it was elected, based on a policy of paying our way without printing money, and further repudiates opposition policies advocating action which would lead to heavy borrowing with extra taxation and do nothing for long-term employment prospects."





FROM: MISS M O'MARA DATE: 16 February 1983

MR BAILEY

cc: Mr Kemp

Mr Moore

Mr Lovell (o.r)
Mr Mountfield
Mr Chivers

PS/Inland Revenue

#### DEPARTMENT OF INDUSTRY BUDGET REPRESENTATIONS

Following this morning's meeting on the enterprise package, the Chancellor would be grateful if, as part of the briefing for his meeting with the Secretary of State for Industry on Friday, you could supply him with a check-list indicating where we now stand on the various tax and expenditure proposals which Mr Jenkin has canvassed in his letters of 6 and 12 January.

Man

MISS M O'MARA



FROM: MISS J M SWIFT

DATE: 16 February 1983

pup

MR STUBBINGTON

FPS
Financial Secretary
Economic Secretary
Minister of State (C)
Minister of State (R)
Mr Kemp
Mr French
Mr T Burns
Mr Harris
Mr Allen
Mr Hall
Mr Williams

PARLIAMENTARY QUESTIONS: FIRST ORDER, THURSDAY 24 FEBRUARY 1983

The Chief Secretary is content with the allocation attached to your minute of 14 February.

MISS J M SWIFT

Miss Deyes



# PERSONAL COVERING BUDGET SECRET





Treasury Chambers, Parliament Street, SWIP 3AG 01-233 3000

Michael Scholar, Esq 10 Downing Street LONDON SW1 17 February 1983

Dens Michael,

BUDGET

I promised last night to let you see some material showing where we now are on Budget work. I accordingly enclose a set of records of the weekly "stock-taking" meetings, together with a copy of the score card which was discussed at this week's one. Budget B on the score card shows where we are now heading, though much of course depends on what surprises the forecasters have for us next week.

We plan to send you a minute on 22 February, for discussion on 23 February. And we are priming our incendiary device on Mortgages.

Juns ever,

J O KERR Principal Private Secretary

PERSONAL COVERING BUDGET SECRET

R COSES (inde	ered bess)	e-							DATE: 11_FEBRUARY 1988 TABLE A
R COSES (indexed base) £m		BU	DGET A	BUDO	et b	BUDGE	TC		
0		or Open	1983-84	1984-85	1983-84	1984-85	1983-84	1984-85	Comment
Specific Duties	Overall	F	10	10	9 10	10	10	10	Character 1 Cl
	Petrol	,o		-	-		50	50	Cigarettes and Cider
Industria	NTO	_	*				<b>J</b> 0	70	Possible petrol
Industry	NIS Oil	r	200	300	200	300	200	300	1% NIS from August, private sector only
	Oil	F	90	140	90	140	90	140	Oil - Package B ) Note: Mr Lawson looking
		0	=		•	de	15	( 30)	Oil - PRT reliefs ) for £200m in total ) 1983-84
	CT	0	Table 1	-	130	180	130	180	Cockfield on CT or Reduce CT rate by 2% etc
	CT	0	-		1.=	••	•	100	ACT/DTR options
Persons	R/W	0	700	730	990	1040	1140		740 (01)
	СВ	0	[ 90]	[ 250]	[ 90]	[ 250]	[ 90]	1200	R/W + 6-81/2-10%
	IIS	0	_	.=0	-	[ 2,0]	5	[ 250]	CB (P/Ex charged to the Reserve)
D. 1							,	35	Reduce IIS to 10%
Packages/Risks	Misc	0	400	550	400	550	400	550	(say) see separate notes
			1400	1730	1820	2220	2040	2525	848
3 .							2040	2535	
Fiscal Adjustmen	ts	0	2000	3000	2000	3000	2000	3000	Depending on forecast.
PSBR		0	8000	7500	8000	7500	8000	7500	Depending on decisions.
									×
REVENUE COSTS OF	BUDGETS £m						-		
Indexed		•	4						
			1530	2130	2015	2805	2255	3290 )	
Non-indexed			1760	2585	2345	3260	2485	3745 )	These might appear in Table 1 of the FSBR
Note that the second									
Direct Split - Re	evenue cost	8							· ·
Budget		20						-	
Persons			1020	1315	1360	1735	1570	2085	
Businesses			510	815	655	1070	685	1205	·
As above			1530	2130	2045	4000			8
			1,7,70	2150	2015	2805	2255	3290	Indexed revenue costs as above
Budget plus Autum	<u>n</u>				-12				30
Persons			1020	1315	1360	1076	45.00		¥
Businesses			1210	1615	1455	1735 1870	1570	2085	
-<							1485	2005	
As above plus	Autump		2230	2930	2815	3605	3055	4090	Tudayad managara
					-	THE REPORT OF THE PARTY OF		-	Indexed revenue costs as above plus 1% NIS from April (£700m 1983-84,
			*				·		£800= 1984-85)

#### CONFIDENTIAL



FROM: A M W BATTISHILL

INLAND REVENUE
POLICY DIVISION
SOMERSET HOUSE
17 February 1983

1. MR GREEN FITT

2. MINISTER OF STATE (REVENUE)

3. CHANCELLOR OF THE EXCHEQUER

### CORPORATION TAX RATES AND SMALL COMPANIES

- 1. At the meeting yesterday you effectively narrowed the choice on corporation tax rate changes to two broad options, depending on whether you can afford to reduce the main rate from 52% to 50%. We were asked to consider whether these options could be improved still further at small extra cost.
- I attach a short table which offers some further
  possibilities. They are all minor variants of options 6 and 17.
   None costs significantly more than these two basic cases.

## Option 6 variants

3. Option 6 is basically a small companies package. It cuts the small companies rate from 40% to 38%; but leaves the main rate unchanged at 52%. The profits limit for the small companies rate goes up from £90,000 to £100,000. The upper limit goes up from

cc Chief Secretary
Financial Secretary
Economic Secretary
Minister of State (C)
Sir Douglas Wass
Mr Middleton
Mr Kemp
Mr Moore

Mr Moore Mr Robson Mr French Mr Ridley Sir Lawrence Airey
Mr Green
Mr Battishill
Mr Lawrance
Mr Painter
Mr McConnachie
Mr S W Jones
PS/IR

£225,000 to £400,000. The marginal rate drops from 60% to 56.2/3%.

Cost: £m35 in 1983-84; £m60 in 1984-85.

- 4. We have identified three possible variants of option 6. The only difference in each case is in the width of the marginal profits band and thus in the marginal rate.
- 5. Their features are as follows:

Option 6.a. This simply increases the width of the marginal band by another £50,000. With a run-out point of £450,000 the marginal rate is brought down to 56%. The extra cost over option 6. is trivial.

Cost: £m37 in 1983-84; £m65 in 1984-85.

Option 6.b. Compared with Option 6., this increases the width of the marginal band by another £100,000 profits. The run-out point is then £500,000. The marginal rate comes down to  $55\frac{1}{2}$ %.

Cost: £m40 in 1983-84; £m70 in 1984-85.

Option 6.c. This brings the marginal rate down to 55% exactly; but provides an awkward run-out point of £566,666.

Cost: £m42 in 1983-84; £m75 in 1984-85.

6. There is little to choose in terms of cost between Option 6. and its three variants. If you want to make a real impact on the marginal rate, Option 6.b. looks attractive. It brings the marginal rate down from 60% to 55½% (more than 10 points since the Government took office), and produces nicely rounded profits limits of £100,000 and £500,000. If you are unable to cut the main 52% rate this option would give some help to all companies with profits

up to £½ million. But by roughly trebling the width of the marginal band (to get the marginal rate down) it might perhaps double the number of companies with profits within it. In "poverty trap" terms you would be widening the trap but making it noticeably shallower. The difference between the main rate and the marginal rate would be 3½ percentage points.

#### Option 17 variants

7. Option 17 is the package which benefits all companies paying corporation tax. The 52% rate and the 40% rate are both cut by 2 percentage points to 50% and 38% respectively. The small profits limits are raised to £100,000 and £250,000 respectively. The marginal rate comes out at 58%.

Cost: £m155 in 1983-84; £m310 in 1984-85.

- 8. We have identified three possible variants of Option 17. In each case the variation is in the upper profits limit, and so in the marginal rate.
- 9. These are as follows:

Option 17.a. This raises the top of the marginal band to £300,000 and produces a marginal rate of 56%.

Cost: £m157 in 1983-84; £m315 in 1984-85.

Option 17.b. This raises the top of the marginal band to £340,000 and reduces the marginal rate to 55%.

Cost: £m160 in 1983-84; £m320 in 1984-85.

Option 17.c. This raises the top of the marginal band to £400,000, and reduces the marginal rate to 54%.

Cost: £m162 in 1983-84; £m325 in 1984-85.

The additional cost compared with Option 17 is small. The difference between the least (Option 17) and most expensive (Option 17.c.) is only £m7 in 1983-84 and £m15 in 1984-85.

10. Because the 40% and the 52% rates are each reduced, these options enable the marginal rate to be reduced more sharply without pushing up the upper profits limit so much. But by the same token if the 52% rate comes down to 50% the marginal rate needs to come down by more if the gap between the two is to be narrowed significantly. On this basis, if it can be afforded, Option 17.c. looks attractive.

#### ACT carry back

11. The cost of a 6 year carry back is independent of changes in the rates of corporation tax. Because of lack of data it is not an easy change to cost. But we have looked again at the range of £m50 to £m100 for 1984-85 to see if this can be refined. Our best central estimate is £m70. The cost in 1983-84 would be small.



#### A M W BATTISHILL

We have in each option made the lower profits limit £100,000: it is a good round lique, and there seems no need to raise it buther, in addition to reducing the small companies rate itself.

[My 17.2.83]

							*		
	CT rate	Small Companies	·Lower · profits	Upper profits	Marginal rate	Cos	st £m		
P.		rate	limit	limit		1983/84	1984/85	Comments	
			£000	£000					
OPTION 6 VARIANTS	52%	38%	100	400	56⅔,%	35	60	The option 6 variants all benefit companies with taxable profits between zero and the appropriate upper limit. The maximum benefit compared with the present system occurs at profits of £225,000 and is shown below for each variant.	
6a	52%	38%	100	450	56%	37	65	Maximum benfit £9000	
6b	52%	38%	100	500	55 <del>}</del> %	40	70	" " £9625	
6c	52%	38%	100	566	55%	42	75	" " £10,250	
OPTION 17	50%	38%	100	250	58%	155	310	The option 17 variants all benefit any company with	
		×	е	ā	3	12	s 8	taxable profits, because both the main rate and the small companies rate have been reduced and the profit limits increased.	
17a	50%	38%	100	300	56%	157	315	,	
17b	50%	38%	100	340	55%	160	320		
17c	50%	38%	100	400	54%	162	325		
P			*				+		
	17			32					
				393				W	
081				(20)			2		







# The House-Builders Federation

82, New Cavendish Street, London W1M 8AD Telephone 01-580 5588 . Telex 265763.

The Rt Hon Sir Geoffrey How	MPPG	DEAGLEY MOL		PSITA		
Chancellor of the Exchequer H M Treasury	REC'O.	1		PPS		
Whitehall London SW1	ACTION	CHOST		Mr MURHAT		
JRH/GM			7 Feb	ruary 1983		
San Chancell	if,		*	1		
BUDGET MEMORANDUM 1983	SIONATURE	İ	1//			
SUPPLEMENTARY SUBMISSION	REF No.					

Since submitting our full 1983 Budget Memorandum on 24 January, we have become aware of a significant anomaly in levying stamp duty on houses sold under shared ownership arrangements. The anomaly has two aspects, though both are closely related.

1. At a narrow level, the current rules mean that a person buying a very small share (e.g. 25 percent) of a house costing under £25,000 will be liable for a larger amount of stamp duty than someone buying a large share (e.g. 75 percent) if each purchaser chooses to pay stamp duty on a lease basis.

As this is such an obviously unsatisfactory situation, I assume that it is already receiving your attention.

2. A much wider concern must be that, under both the transfer and the lease bases, the current rules work directly against the stated objectives of shared ownership.


The primary objective of shared ownership is to provide a form of home ownership to people with insufficient current income to purchase an adequate dwelling at full market value. Since the initial introduction of the scheme, it has been extended in several ways and has proved a very successful new form of house purchase. The most recent initiative, Do It Yourself Shared Ownership (DIYSO), has been enthusiastically supported by housebuilders.

In addition to having relatively low incomes, families or individuals purchasing a house on a shared ownership basis are also likely to have minimal savings. For someone only able to purchase 25 percent or 50 percent of a house in London or the South East (where average house prices are well in excess of £25,000), it would invariably be impossible to afford to pay stamp duty on a transfer basis. However, by choosing a lease basis for payment, it is likely that the burden of stamp duty will be almost, if not equally great. In other words, a person's

inability to afford the full purchase price is accepted as a legitimate reason for purchase on a shared ownership basis. However, it is not acceptable when it comes to levying stamp duty.

It seems likely that these problems were not foreseen when the stamp duty rules for shared ownership were first devised and that the adverse consequences of these rules are therefore unintended. It is also possible that the market potential of shared ownership was initially underrated. However, now that the scheme is being expanded and the number of transactions is growing, it is essential that these anomalies be addressed immediately. If they are not, the inevitable consequences will be that the overall success of shared ownership will be reduced and the potential of new initiatives, such as DIYSO, will be blunted.

J R Humber Director



CHANCELLOR

The first word to the following the first of the first word to the first of the first of the first word to the first of the first word to the first of 
On Saturday night's Concorde I mentioned calculations of speaking pace for Budget Speeches. On the attached sheet I have added a column showing words/minute (and correcting for the error in the number of words in Mr Maudling's 64 speech). Averaging across speeches listed I obtain the following ranking

	Words/Minute
Howe	164
Amory	163
Callaghan	160
Selwyn Lloyd	160
Healey	152
Jenkins	151
Cripps	150
Maudling	149
Barber	146
Disraeli	144
Macmillan	143
Gladstone	123

2. Of course the figures are based on samples of other Chancellors' speeches but that is unlikely to make a huge difference. Most Chancellors are reasonably consistent, in speech at least!

J

ngth and Duration of Budget Speeches

Listed below are some of the longest and shortest Budget speeches made since 1853.

CHANCELLOR	APPROX NO OF WORDS	DURAT	ION words/	
Sir Geoffrey Howe 9 March 1982 10 March 1981 26 March 1980 12 June 1979	18,200 14,500 19,000 11,500	1 hr 45 1 hr 30 2 hr 1 hr 10	minute 173 161 158 164	average
Denis Healey 11 April 1978 26 March 1974	9,500 20,500	1 hr 2 hr 20	158 146	152
Anthony Barber 6 March 1973 30 March 1971	18,000 15,500	2 hr 1 hr 50	1 <mark>5</mark> 0 141	146
Roy Jenkins 14 April 1970 19 March 1968	17,000 20,000	1 hr 55 2 hr 10	148 154	151
James Callaghan 3 May 1966 6 April 1965	13,000 22,000	1 hr 20 2 hr 20	163 157	160
Reginald Maudling 14 April 1964 3 April 1963	13,000 17,000	1 hr 30 1 hr 50	144 155	149
Selwyn Lloyd 9 April 1962 17 April 1961	14,000 13,000	1 hr 30 1 hr 20	156 163	160
Derick Heathcoat Amory 4 April 1960  Harold Macmillan	13,000	1 hr 20	163	163
17 April 1956	15,000	1 hr 45	143	143
Sir Stafford Cripps 18 April 1950	18,000	2 hrs	150	150
Benjamin Disraeli 4 April 1867	6,500	45 min	144	144
Sir William Gladstone 18 April 1853	35,000	4 hr 45	123	123

3

Paris



## NOTE OF A MEETING HELD IN NO 11 DOWNING STREET AT 11.30AM ON FRIDAY 18 FEBRUARY 1983

#### Those Present:

Chancellor of the Exchequer Financial Secretary

Mr Middleton

Mr Bailey

Mr Kemp

Mr Moore

Mr Battishill - Inland Revenue

Secretary of State for Industry

Mr Gill

Mr Liesner

#### DEPARTMENT OF INDUSTRY'S BUDGET REPRESENTATIONS

Opening the meeting, the <u>Chancellor</u> explained that at this stage the shape of the Budget was still unclear. He referred in particular to the uncertainty created by the recent exchange rate developments and the cut in North Sea oil prices. The final balance between measures to help industry and measures to help individuals in the Budget had not yet been struck but the Secretary of State for Industry would recall the recent Cabinet discussion of the subject. The Chancellor certainly acknowledged the need for the Budget to contain a significant commercial component.

- 2. The Chancellor stressed the importance of looking at the second or full year costs of any measures proposed. Thus the PSBR cost of total abolition of the NIS for the private sector would be £900 million in 1984-85. This demonstrated why he did not feel able to go beyond a per cent cut in his 1983 Budget. The Secretary of State for Industry acknowledged the constraints under which the Chancellor was operating but emphasised the importance of cutting the NIS by at least ½ per cent.
- 3. The <u>Chancellor</u> noted that the industrial lobby had mounted no significant pressure for action on Corporation Tax. The responses which the Government had received on its Green Paper had been essentially conservative,





displaying a predisposition to retain the existing system. However, in the next Parliament, he would like the Government to address itself to the whole range of Corporation Tax incentives and the balance between taxes on capital and taxes on labour. The Secretary of State said that some pressure was building up for Corporation Tax relief from those engaged in inward investment in fields such as software where no substantial capital investment was involved and where liability for Corporation Tax payments thus fell due relatively quickly. He himself would press only for additional relief for small firms. The Chancellor explained that Treasury Ministers had not yet reached final conclusions but at the least they would want to revalorise the lower and upper limits. He and they were considering reducing the small companies' rate to 38 per cent in order to bring the marginal rate down to around 55 per cent. also pondering a reduction in the main rate of Corporation Tax but this would be expensive. The Secretary of State said that ideally he would prefer a smoother progression which would avoid high marginal rates for those firms which expanded and thus lost their small company status. However, he acknowledged the costs involved in moving to a slice system and for the present he would give much higher priority to action on the NIS than to reductions in Corporation Tax. The Financial Secretary added that in response to representations on the Green Paper, Ministers were also considering extending the carry back of ACT and reversing the order of set-off of DTR and ACT which might be linked with action on The Chancellor confirmed that he was not proposing to introduce a system of capital allowances for the refurbishment of industria and commercial buildings, as advocated by Mr Heseltine in his letter of 6 January.

4. On oil, the <u>Secretary of State</u> said that he was not enquiring about the details of the measures the Chancellor had in mind but he stressed the present down turn in the offshore oil industry. On car tax, he referred to his letter of 16 February. He accepted the broad thrust of the report by Treasury and DOI officials but he found it difficult to defend the taxation of such a key industry. He pointed out that if the Chancellor were looking for measures to aid the West Midlands in his



. \_ ....



Budget, a reduction of  $2\frac{1}{2}$  per cent in the car tax would be a suitable The Chancellor pointed out that the tax could scarcely candidate. be repressing demand which currently stood at record levels. attention to the high degree of import penetration in this sector. A 2½ per cent reduction in car tax would cost £160 million in a full year and would generate a maximum additional demand of 25,000 cars a year, of which 15,000 would be imported. Thus the measure would have a gross cost of over £60,000 per job. The Government had already and he would not want to suggest removed HP controls from cars any indication of action on car tax, given the costs involved. Although final decisions had not yet been taken, he thought it likely that he would be revalorising other motoring taxes across the board. However, he accepted the proposals of the Secretary of State for Transport for a reduction of around 10 per cent in VED on lighter lorries. Mr Jenkin welcomed this.

- 5. On the taxation of company car benefits, the <u>Financial Secretary</u> said that he believed that many of the representations from the industry were exaggerated. Nevertheless, he had it in mind to increase the charges for 1984-85 by less than the 20 per cent of recent years. This was an area which he believed warranted investigation in the next Parliament. The <u>Chancellor</u> confirmed that the Budget would include an extension of the transitional period for capital allowances for rented teletext TVs and for British films.
- 6. On share option and incentive schemes, the Financial Secretary said that Treasury Ministers had already agreed that the limit on profit sharing schemes should be £1,250 or 10 per cent of salary, subject to a £5,000 maximum. This would be of particular benefit to higher paid employees. The savings-related share option scheme monthly limit would be raised to £75 which represented an increase over and above revalorisation. Finally, it had been agreed that the instalment period for tax payment on share options should be extended from 3 to 5 years. The effect of all this would be to reduce the marginal rate of tax slightly.





Ministers had also investigated some further concessions. It would be possible to return to the 1972 relief, limited to small unquoted companies, but the dividing line would be difficult to defend and the relief would require some awkward protective provisions. being considered whether the share option gain might be charged to CGT, rather than income tax, but given that CGT was now indexed, this looked The most promising option appeared to be to continue the present income tax charge on the exercise of the option but to charge only a proportion of the gain, say 75 per cent. The Secretary of State for Industry urged the Chancellor to consider charging only 50 per cent of the gain to income tax, thus reducing the top rate of tax effectively to 30 per cent. It was noted that for those currently paying lower rates of tax, the effective rate would be reduced below 30 per cent. The Chancellor said that Treasury Ministers would be giving further thought to the package on employee shareholding and stock options but he stressed the need to avoid introducing measures that appeared so ambitious that industry would fear that they were bound to be repealed by a Government of a different political complexion.

- 7. The <u>Financial Secretary</u> outlined the major improvements which the Chancellor would be announcing in the Business Start-Up Scheme.

  This was to be renamed the Business Expansion Scheme and would provide tax relief for new equity investment in all unquoted companies, other than those quoted on the USM. The annual limit for investment would be raised from £20,000 to £40,000, although the 30 per cent limit on an individual shareholding qualifying for relief would remain. The limitation of tax relief to only 50 per cent of the company's issued ordinary share capital would be dropped completely. The <u>Chancellor</u> stressed the importance of preserving the confidentiality of this aspect of his Budget proposals.
- 8. On the other text proposals, the Chancellor explained that he had in mind a package of CTT changes. Treasury Ministers had agreed to issue a consultative document on stamp duty reform at Budget time but were not proposing any changes in that area. The Secretary of State for Industry stated his opposition to any





increase in the mortgage interest relief threshold. The Chancellor said he would welcome support on this issue. He confirmed that the draft 1981 legislation on agency workers would not be reintroduced. The Financial Secretary noted that he was attempting to clarify the position on the frontier between schedules D and E and that he was considering whether anything more should be done to commend the use of "net of tax" pay tables. The Chancellor explained that Treasury Ministers had rejected the proposal to introduce enterprise bonds. VAT thresholds were to be revalorised. Ministers were considering embarking on low key consultation about the possibility of introducing annual VAT accounting.

9.

Secretary said that he would investigate the position on scientific research allowances. Ministers were still considering the possibility of extending interest relief to employee buy-outs. Mr Battishill noted that Ministers had rejected the Secretary of State's proposal to make relief available for business formation and other legal costs.

The Financial Secretary agreed that there was a case for extending CGT rollover relief but pointed out that this was relevant to decisions on the IIS and could probably not be introduced in 1983-84.

He had rejected the possibility of loss relief carry back for new companies. Finally, the Chancellor drew the Secretary of State's

attention to the consultative document which had been issued on the tax

treatment on zero and deep-discounted stock.

On the Secretary of State's other minor tax proposals, the Financial

10. The Chancellor referred to the letter which he had received from Mr MacGregor on the Loan Guarantee Scheme. He had broadly accepted Mr MacGregor's proposals and would be replying that day. However, he thought it important that news of the extension of the scheme should be reserved for the Budget. The Secretary of State for Industry said that he understood that the Chancellor had it in mind to announce a £200 million 3 year innovation package in the Budget. The Chancellor confirmed this. The package would contain provision for expenditure on SEFIS, which could be given a West Midlands slant, as could the





provision for science parks, for which funds would have to be found within the £200 million total. The <u>Secretary of State</u> said that he was planning to take on an additional industrial adviser who would be charged with promoting innovation. Here too the focus could be placed on assistance to the West Midlands. A note was handed to the Secretary of State detailing the Chancellor's proposals for the innovation package. This provision had been made without prejudice to future decisions to be taken on Alvey, following discussion in the Health of Industry Group at the beginning of March.

- 11. At this point, the Secretary of State left the meeting for another engagement.
- At the close of the meeting, there was a brief discussion of the 12. handling of the second report of the Working Group on Petrochemicals. It was agreed that this was not a matter for the Budget but Mr Gill explained that his Secretary of State felt that it was a subject which should be considered by Ministers collectively. doubted whether sufficient material had yet been amassed to make a Ministerial discussion worthwhile. The Chancellor said that he was therefore proposing that a full study should be undertaken by outside Mr Gill suggested that there might in fact be sufficient resources within the DOI's Industrial Development Unit to undertake this The Chancellor proposed that officials should discuss this possibility. The temms of reference of the study and the method of proceeding should then be approved jointly by the Secretary of State for Industry and himself.
- 13. The meeting closed at 12.55pm.

Mom

MISS M O'MARA

Distribution:

Treasury Ministers and officials present
Chief Secretary
Minister of State (R)
Sir D Wass
Mr Ridley
Mr Harris
BUDGET CONFIDENTIAL

\*

## COVERING

#### BUDGET SECRET

FROM: E P KEMP 21 February 1983

CHANCELLOR OF THE EXCHEQUER

cc Chief Secretary Sir Douglas Wass Mr Norgrove Mr Evans

## BUDGET - MINUTE TO THE PRIME MINISTER

I attach a draft based on the analysis set out in my minute to you of Friday. I am still clearing one or two bits and pieces of this - notably the reference to the forecast - with those responsible.

2. The draft is pretty rough and can probably be shortened. And as I say one or two points need clearing with others. I will let you have amendments etc very quickly.

E P KEMP

## BOTTO STATE OF THE 
To make a standard on all two one or broading the formal process of the standard of the standa

The Court of the C

1/1/2

---



DRAFT MINUTE FOR THE CHANCELLOR OF THE EXCHEQUER TO SEND TO:

PRIME MINISTER

#### BUDGET ARITHMETIC

I thought it would be useful is before this arternoon's meeting

I let you have a brief note as to how the Budget arithmetic is

beginning to shape up. On Social Security matters.

As you know, a enulage that in '

2. My preliminary thinking is that the Budget should go along the following main lines:

- a. L Specific duties to be fully revalorised, though with possibly some exception eg in the area of petrol and derv.
- b. For industry there should be a further ½ per cent
  NIS cut from August, some concessions (which I am
  still discussing with Nigel Lawson) on the North
  Sea oil regime, and some movement on Corporation
  Tax. On this last I certainly want to do something
  that will help small firms and the so-called "Corporation
  Tax poverty trap", but I would like to go further and
  reduce the main rate from 52 to 50 per cent.
- e. For individuals I want to take a big step in the Thirty of the parties of the shortfall on thresholds of two years as I propose 8½ percentage points, over the discussion of 5.4 per cent, for all bands and rates.

  Subject to Norman Fowler's views I propose that also hope to child benefit should also increase substantially,

child benefit should also increase substantially,
taking its level higher than it has been
since 1970:

It tout to its have if the 197

The second secon 

#### BUDGET SECRET

d.

( dur use inspensed)

[ himseling the free forms.

I would also expect to put together a series of lesser measures in the enterprise and small firms, technology and innovation, construction, and cering and charities fields, which even in total are relatively inexpensive but which have economic and presentational appeal.

At the lower end of the possible ranges the PSBR cost of the sound in 1983-84 is of the order of £1.6 billion. At the higher end, and if one includes something for unemployment measures (which we are discussing later this week), [some move on Mortgage Interest Relief coiling], and something further on oil tax, the nosts come to around £1.9 billion.in 1984.

The comparable costs for 1984-85 are about £1.9 billion at the lame and £2.4 billion at the upper ends

4. These figures have to be seen against our present estimate of "fiscal adjustments" - that is, room for manoeuvre - of £2 billion for 1982-85 and between £2.5 and £3 billion for 1984-85.

5. The attached summary tables show the position in figures.

This has the makings of an attractive and effective package of the sould consider a limit of the sould have but the mai next the measures of the sould have but the mai next the measures of the law count that the measures and persons if one takes into account the measures and mand the sean at patholically almost exactly equally between announced in the Autumn. And these packages can be presented to within a continued reduction in planned borrowing.

3. But there are two serious risks which overhand this picture. The first concerns the forecast. This is under constant review, but I understand that the Treasure's latest figures - which may

( and its books so)

to the dong cost experted Naws shows thousand It his weeks tracoust normus ow Did he nitry for manuerne of would be driven to the lower ctiques in pan 3 above, and might of needs any have to pare some of The measures desired in pan 2 above not reart because we must be able to 8how

To sales a common to the first term of the sales and the s

comments of the companion of the contract of t

#### BUDGET SECRET

yet change and which I have yet to consider - show that the fiscal adjustments for each year may be a little less than we had thought, [perhaps to the extent of say £2 billion in each year]. If this were so - and I emphasise that the figures can change and in any case I still want to consider them - we should I think be forced to go for the bottom end of the sort of range of possibilities which I have just mentioned, or - which would not be to your liking or to mine - do a little less over the statutory minimum on personal tax thresholds. But we could live with the position.

8. The other serious risk is the one we are to discuss this afternoon, manely the question of the social security overprovision. The amount at stake here, as we know, amounts to some £180 million in 1983-84 and £530 million in 1984-85.—

if we do not only have to leave untouched the full over-provision but also give some of the concessions that some of our colleagues have in mind £250 million in 1983-84 and £725 million in 1984-85.

Solviet have to constitute all action to cheal with the over-provision, and also to converte provision, some of the surelevant attractive conservations with we have been considerly, with Normal Fowler, the Figure of providing would take to provide the providence of the figure of the figure.

on our arithmetic. Assuming fiscal adjustment does have to be revised downwards in the way suggested, it is clear that we should have to cut into some of the measures we are particularly attached to to 1987 84, and we could still be left with a derisory necessary, and will be left with a derisory or mil fiscal adjustment in 1984-85. Moreover, the public expenditure position, particularly for 1984-85, would be particularly difficult.

7. In shuft:

security over-provision in the manner the Chief Secretary proposes, we have the makings of an attractive Budget, within prudent fiscal and monetary policies, which would be welcomed,

in my view, both by individuals and businesses.

and the state of the control of the state of

43 - 1 - 1 - 1 - 1 - 1

the second of th

of this turns against us - and assuming the Chief Secretary

we are down towards the lower and of the Budgets I have in mind, which means that some attractive measures. would have to fall, or we would do something less than

( or ever love) would otherwise be the case on the thresholds.

> were If we decide other than as proposed by the Chief Secretary on the social security provision, but the forecast holds up, then the position is not very different from (b) - we could accommodate the cost but some attractive measures would have to fall out and, what is more, the balance of the Budget as between persons and businesses would be perceived by business as not being in its favour.

in addition we were to drop action on the Chief Secretary does not secure his position on the social security over-provision, then we may be faced with a most unattractive Budget; a relatively small amount of reliefs etc, with (certainly with the second year) the social security beneficiaries taking a very large part, leaving relatively little for other personal claims and for industry.

of It storious That, whether we protect by the Me Chief Sourching only a by Numa Fowler, we really must act and difficulties of what is proposed on the over-provision. But as you will see to give way could have serious consequences for my Budget and its general shape even if the foregast does and very serious consequences indeed if it does not. These are further reasons for holding our position.

> a Lover By Antenie is to be Chief Scene tough mile, because of dudge it easier to win that way in the Hund. But who to key pail is to BUDGET SECRET But win we must: Pat is Me

Key point



10, DOWNING STREET, WHITEHALL S.W.1

Sean by Me Seamon.

With the Private Secretary's

Compliments

Jill. P1-tell Si A Rous That has is available have if hay won't to see it.



## 10 DOWNING STREET

From the Private Secretary

21 February 1983

Dear David

### UP-RATING OF PENSIONS AND OTHER BENEFITS

The Prime Minister held a discussion this afternoon of the matters set out in your Secretary of State's minute of 11 February, and the Chief Secretary's minute of 15 February. In addition to your Secretary of State, the Home Secretary, Chancellor of the Exchequer, Chancellor of the Duchy of Lancaster, the Chief Secretary, and Mr. Gregson, Cabinet Office, were also present.

The Prime Minister explained the background to the discussion. She saw considerable attraction in the longer-run in moving from the forecast to the historic method of up-rating. Such a move would enable the Government to by-pass continuing political difficulty in years to come stemming from over-shoots and under-shoots. She would prefer the historic method to be based, if possible, on the June RPI figure which would become available in July; but she recognised that this would depend upon how quickly the pension, and so on, books could be produced.

The Chancellor said that it would be most important for his Budget arithmetic to secure the savings which were shown in the Public Expenditure White Paper on account of recovery of last year's over-shoot. Your Secretary of State's proposal was designed to be neutral on this point, on the basis that the November RPI figure, whatever it was, minus the 2 per cent adjustment was likely to be roughly equal to the May RPI figure, whatever that proved to be. From the pensioners' point of view, therefore, the cash increase would be the same whatever method of up-rating was chosen.

In discussion it was argued that a return to the historic method would make the handling of the social security up-rating much easier in political terms not only this year but in the future. Only twice since the forecast method had been adopted had forecasts proved correct. The Opposition would have difficulty in attacking the Government for making this move, given the circumstances in which the Labour Government moved from the historical to the forecast method. The attraction of making the change now

/was that it

was that it would be a very expensive change to make when inflation was falling; the present situation, in which the change could be made without cost to Government or would not easily recur. Furthermore, a move to the historic method on the basis proposed might well seem to the Government supporters to produce a deal generous to the pensioners in relation to what Expenditure White Paper had led them to expect. Against this it was argued that a move to the historic method involved a greater risk of a more expensive uprating than otherwise would occur. The cost of every additional one per centage point would be £100 million in the first year and £300 million in a full year. It would not be possible to choose this course in preference to various improvements in other social security benefits, since some of these improvements were in any event inescapable: restoration of the 5 per cent abatement of unemployment benefit now seemed unavoidable; nor did it seem likely that the increase in child benefit could be kept down to 3 per cent. addition to these financial arguments, a political case could also be made: since the Government would not be giving up the savings it had scored for recovery of over-shoot, its critics would direct all their fire against the move to the historic method. They would charge the Government with being devious as well as mean. Finally, the change would be taken as a signal that the Government believed inflation would rise rapidly.

Summing up the discussion, the Prime Minister said that it was agreed that the Government should seize this opportunity of returning to the historic method of uprating, which was methodologically far more satisfactory. She would wish to consider further how public service pensioners should be treated, but her initial conclusion was that they, too, should She would raise the be switched to the historic method. matter orally at Cabinet on 3 March. Knowledge of the decision should be restricted to as few people as possible: Prime Minister asked your Secretary of State to consider whether the timetable made it necessary for legislation to be prepared in the meantime.

I am sending copies of this letter to John Kerr (HM Treasury), John Gieve (Chief Secretary's Office) and Peter Gregson (Cabinet Office). I should be grateful if you and they would ensure that it is neither copied nor circulated outside your Private Offices; and that it is seen by only those specifically authorised by your Ministers to do so.

Vores sincerely, Michael Scholar

David J. Clark, Esq., Department of Health and Social Security.

million PSBR COSTS		1983-84 BUDGI	T B 1984-85
Specific Duties:	Cigarettes and Cider	10	10 4
	Petrol and Derv	30	30
Industry:	NIS 1% from August	200	300 <
	Oil "Package B" (but see also "packages")	90	140 🧲
	CT Option 6 - Option 17	35- 140	60- 270
×	ACT Option	••	0- 70 }
Ik	DTR Option	-	0- 40 ?
Persons:	8 <del>1</del> % over R/W	1010	1060 🧲
· ·	CB (Public Expenditure)	[ 90]	[ 250]
Packages:	See separate note	200-435	275-500
		1575-1915	1875-2420
		programmed.	E1242470144
Fiscal Adjustment	but see covering	2000	3000-2500
With PSBR, of	) minute	8000	7500-7000
		100 mm 1 mm	
REVENUE COSTS	æ		
Indexed ) As i	n Table 1	1860-2280	2640-3350
Non-indexed) of F	SBR (approximate)	2090 <b>- 25</b> 11 <b>0</b>	3090-3800
Direct Split (	Revenue costs, indexed) :-	3	
Budget			
Persons		1290-1390	1760-1880
Business	*	570- 890	880-1470
A	ls above	1860-2280	2640-3350
Budget plus Autum	<b>1011</b>		
Persons	er W	1290-1390	1760-1880
Business		920-1240	1280-1870
,	As above plus 2% NIS (£350-£400)	2210-2630	3040-3750
			P11171144

## DATE: 21 FEBRUARY 1983

## "PACKAGES" SUMMARY

## £million

	Annex	1983-84	1984-85
Enterprise and Small Firms (Note 1)	A	67	205
Technology and Innovation	В	44	84
Construction	С	85	25
Caring and Charities	D	30	60
Miscellaneous (including "Fairness")	E	-	( 40 )
Mortgage Interest Relief (to £35,000)	up to	100	125
Employment	up to	120	120 X?
Oil Tax - additional to settled package	up to	100	100 🗶
Child Benefit - in main Progress Report		90	250 ?
		316-636	<del></del> 584 <b>-</b> 929
Less Public Expenditure element already allowed for in forecast (say) (Note 2)		(100-150)	(200-250)
Less Reduction to adjust to PSBR costs (Note 2)	say)	( 20- 50)	(100-180)
In Progress Report (	say)	200-435	275-500
Gross Public Expenditure elements		224-344	229-449

#### Notes:

- 1. No provision is made for anything on electricity prices for big users or tax reliefs on NIS for the self-employed, on grounds that these are unlikely to proceed.
- 2. Adjustments still under review.
- 3. Due to further refinement some of these figures differ from those in Summary of 18 February. Yet further changes remain possible.

		20	
*			
			*
7			
			g make between the falls on the
1			, been encounted to proper the
	0.0.1		

BUDGET - CONFIDENTIAL DATE: 21 February 1983

BUDGET PACKAGES

[Note: items marked \* are public expenditure]

Δ	LL FIRMS, ENTERPRISE AND WIDER SHARI	E OWNERSHI	IP	TABLE A
- 11		1983-84	 1984-85	Full Year
Set	tled			
1.	Business Expansion Scheme	nil	75	<b>7</b> 5
2.	Loan Guarantee Scheme*	5	5	-
3.	Wider share ownership	20	35	40-45
4.	Capital Gains Tax (a) monetary limits (b) retirement relief	nil nil	under 1 under 1	under 1-2
5.	VAT registration thresholds	5	10	10
6.	De minimis limit for assessment of apportioned income	under 1	under 1	under
7.	Acceptance credits	1-2	1-2	1-2
is .	Revenue cost Public expenditure cost	27 5	122 5	-
	TOTAL PACKAGE COST	32	127	129-13
Sti	ll outstanding	23	55	
8.	Capital Transfer Tax (22.2.83 mtg)	34	70	90
9.	Zero/deep-discounted stock (FST to minute Chancellor)	na	na	na
10.	Net of tax pay tables (FST	na	na	na
11.	Schedule D/E issues (dealing)	na	na	na
12.	Relief for interest, employee buy-outs (IR submission 18.2.83 to FST)	under 1	2	,5
13.	Close companies - ACT limit on loans (depends on mortgage interest relief ceiling)	under 1	under 1	under 1
14.	Tax treatment of interest paid by companies to non-residents (comments on consultative document by 22.2.83)	under 1	under 1	10
15.	Other wider share ownership	nil	5	5–10
16.	Tax relief for self-employed NICs (CST/FST/EST against) - pm on	i <b>ly</b> 50	100	100]
	OUTSTANDING ITEMS COST (excluding GRAND TOTAL No 16)	35 67	78 205	110-115 239-249

DATE: 18 February 1983

#### BUDGET PACKAGES

TECHNOLOGY AND INNOVATION	[Note: items marked	i * are publi	c expenditure]
Settled	1983-84	1984~85	1985-86
<ol> <li>Extension of transitional period for capital allowances - films</li> </ol>	nil	nil	30
2. Extension of transitional period for capital allowances - teletext TVs	nil	10	15
3. SEFIS*	20	_ 40	40
4. Information technology*	7	10	13
5. Innovation linked investment*	5	15	20
6. Advisory services*	12	9	9
7. Science Parks (see note)		=	-
Revenue costs Public expenditure costs	nil 44	10 74	45 82
TOTAL PACKAGE COSTS	44	84	127

Note: The total public expenditure cost over three years is £200 million; any science park cost is to be accommodated within this total.

The cost of the whole package over three years is £255 million.

DATE: 18 February 1983

TABLE C

BUDGET - CONFIDENTIAL

DATE: 21 February 1983

#### BUDGET PACKAGES

CONSTRUCTION	[Note: items ma	rked * are publ	ic expendit	ure]
	1983-84	1984-85	Full Year	r
Settled			g Îp	
1. Enveloping*	50	nil	: <del>-</del> :	
2. Improvement grants*	35	nil	-	
3. Increase in proportion of office space qualifying for industrial building allowance	e nil	10	25	
4. Extension of hotel allowance to self catering	nil	up to 5	up to 10	-
5. DLT - extension of own-use deferment	nil	under l	5	
6. Small Workshop Scheme - averaging for converted premises	ng under 1	under l	under 1	
Revenue costs	nil	15	40	
Public expenditure co	osts 85	nil 🔪 🧓	+	
TOTAL PACKAGE COSTS	85	15	40	
Still outstanding				
7. Stock relief: householders part exchange (IR submission pending)	under l	10	10	ζ.
Tourism items				
8. Section 4 grants	nil	nil	nil	
Notes GRAND TOTAL	85	25	50	

- (1) The mortgage interest relief item previously listed in the construction package is now listed separately.
- (2) Item 8 on Section 4 grants would involve expenditure of £3 million each year, but with offsetting savings from Tourist Boards.

## **BUDGET - CONFIDENTIAL**

DATE:21 February 1983

# BUDGET - CONFIDENTIAL

TABLE D

BUDGET CONFIDENTIAL

DATE: 21 February 1983

BUDGET PACKAGES

CARING AND CHARITIES	[Note: items	s marked * are	public expenditure]
	1983-84	1984-85	Full year
Settled		ä	
1. Extension of widows bereavement allowance	20-25	25-30	25-30
2. Real increase in mobility allowance*	2	6	
3. Real increase in therapeutic earnings limit*	0.1	0.3	- *
4. Abolition of £250,000 limit for CTT exemption -gifts to charities	under l	under l	under l
5. Deeds of covenant; increase in ceiling for higher rate relief to £5,000	nil	3	3
6. New war pensioners mobility supplement*	-0.1	ı	-
7. Supplementary benefit capital disregards*	3.5	10	÷
8. Tax relief for staff seconded by companies to voluntary bodies under 1 under 1 under 1			
9. Removal of invalidity trap*	7.5	23	<b>(2)</b>
Revenue costs Public expenditure costs	20 <b>-</b> 25 13	28-33 40	28-33
Public expenditure costs after offsetting savings	nil	11	jen s
TOTAL PACKAGE COSTS	20-25	39-44	28-33
Still outstanding			
10. Real increase in housing benefit) childrens' needs allowance * se		15	. <del></del>
ll. Grants to bodies involved in voluntary service for elderly*	<b>te</b> 2	2	
GRAND TOTAL	27-32	56-61	28-33

Note: Decision on items 10 and 11 to be taken after meeting with Secretary of State for Social Services.

BUDGET - CONFIDENTIAL

DATE: 21 February 198

واللازاوا - ساعات تاماطات نطف

# BUDGET - CONFIDENTIAL DATE: 21 February 1983

BUDGET PACKAGES

TABLE E

MISCELLANEOUS	(INCLUDING	FAIRNESS	IN	TAXATION)	

1	a a	Note: All figures are <u>yields</u> unless otherwise specified			
	**************************************	1983-84	1984-85	Full Year	
Set	tled				
1.	Fringe benefits - scholarships	1-10	1–10	1–10	
2.	Fringe benefits - car and Value land car fuel scales	nil	35–40	35-40	
3.	Fringe benefits - "Marks & Spencer' device	nil	nil	1	
4.	Beneficial loans - official rate COST:	nil	1-2	1-2	
5•	Life assurance: chargeable events: secondhand bonds	under 1	under 1	under 1	
6.	CGT: non-resident trusts	under 1	under 1	under 1	
	TOTAL PACKAGE YIELD	2–11	36-49	37- 50	
Sti	ll outstanding		9		
7.	Group relief: avoidance (BL)	nil	10	10	
8.	DLT: disposals by non-residents	1	2	2	
9.	Taxation of international business.	under 1	under 1	100	
Not	e: MST(R) recommends proceeding with items 7-9				
10.	Fringe benefits; double £25,000 device (depends on mortgage interest relief ceiling)	nil	under 1	under 1 ?	
11.	Directors PAYE tax (decision in context of Keith and package as a whole).	nil	10	10	
12.	TSBs to be treated as bodies corporate (inclusion depends on Budget arithmetic) COST:	10	20	20	
13.	Company cars: capital allowances (FST dealing)	nil	nil	nil	
14.	Company cars: easement of potential double charge	l nil	nil	nil	

15. /...

BU	DGET	CONF	LDENTLAL

2				
BUDGET - CONFID	ENTIAL	1983-84	1984-85	Full year
15. Stamp duty - select package (awa Chancellor's decis	iting	5	5	5
16. VAT exemption for w accepted in lieu o (Customs to advise	f tax	na	na	na na
17. Agricultural rental treated as earned (FST dealing)	income to be income	na	na	na
OUTSTANDING ITEMS Y GRAND YIELD TOTAL	IELD	14 (COST) 3-12 (COST)		97 134–147
Taken as		nil	(40) yield	-

# BUDGET - CONFIDENTIAL

La CIAL C

1816



1. Regulativa allows

1. 25% e.7ks way on UAT ii 10060 eile way, a'la carte, m excisedulies

Hopeller i. would produce up to £2.5 13 ii would partuce up to £18

2. A Fuller #5 tall in the on Price ( below The #29 Ruls

in he function ) would raise

THE PSBR by 1983/4 1984/5 Date of Fall

£18 £1.758 1/4/83 to753 t1.5B 1/7/83

FO-328 FIRB 1/10/83 £1.253 1/1/84.

#### BUDGET SECRET



CH/EX REF NO  $\frac{13(83)}{9}$  COPY NO  $\frac{2}{3}$  OF  $\frac{3}{3}$  COPIES

Treasury Chambers, Parliament Street, SWIP 3AG 01-233 3000

PRIME MINISTER

#### BUDGET ARITHMETIC

A brief note on the Budget arithmetic may be useful before today's meeting on social security matters.

- 2. As you know, I envisage that in the Budget:-
  - (a) Most specific duties would be fully revalorised.
  - (b) For industry there should be a further ½ per cent NIS cut from August, some concessions (which I am still discussing with Nigel Lawson) on the North Sea oil regime, and some movement on Corporation Tax.
  - (c) For individuals I envisage a major increase in the thresholds perhaps 8½ percentage points, over Rooker-Wise (5.4 per cent), for all bands and rates. I also hope to increase child benefit substantially hopefully taking it back to its level in April 1979
  - (d) I am also putting together a series of lesser measures to assist enterprise and small firms, technology and innovation, construction, and charities - including a major (but not inexpensive) simplification of the Business Start-Up Scheme.
- 3. The PSBR cost of the Budget measures in 1983-84 is of the order of £1.6 billion to £1.9 billion. The comparable costs for 1984-85 are about £1.9 billion to £2.4 billion.

/These



- 4. These figures have to be seen against our present estimate which may contract of "fiscal adjustments" that is, room for manoeuvre of £2 billion for 1983-84 and between £2.5 and £3 billion for 1984-85. If this week's forecast narrows the room for manoeuvre (and it looks likely to do so), I would be driven to the lower figures in paragraph 3 above, and might if necessary have to pare down some of the measures described in paragraph 2 above not least because we must be able to show a reasonable "fiscal adjustment" remaining for 1984-85. But I would hope that the main measures would stand, for they constitute an effective package, split almost exactly equally between businesses and persons (taking into account measures announced in the Autumn), and would be seen as politically helpful while also continuing our prudent monetary and fiscal policies. (There would be a continued reduction in planned borrowing.)
  - 5. But overhanging all this is the question of the social security over-provision. The amount at stake here amounts to some £180 million in 1983-84 and £530 million in 1984-85. If we were to have to drop all action to deal with the over-provision, and also to proceed with some of the attractive concessions which we have been considering, with Norman Fowler, the figures would rise to £250 million in 1983-84 and £725 million in 1984-85.
  - 6. You will see that these amounts would have a very serious effect on the Budget arithmetic. If the fiscal adjustment does have to be revised downwards in response to the latest forecasts, some of the key paragraph 2 measures would have to be dropped. Even if no revision proves necessary, following the forecast, we would still be left with a derisory, or negative, fiscal adjustment for 1984-85. Moreover, the public expenditure position, particularly for 1984-85, would be particularly difficult.

#### 7. In short:-

(a) If the forecast turns against us we shall have to keep the cost of our Budget measures to the lower figures in paragraph 3 (or even lower), which means omitting some attractive measures.

Ĩ.

#### BUDGET SECRET



- (b) If in addition we were to drop action on social security over-provision, the result would be a most unattractive Budget: a relatively small amount of reliefs etc, with (certainly in the second year) the social security beneficiaries taking a very large part, leaving relatively little for the rest of the personal sector and for industry.
- 8. It follows that, whether we proceed by the Chief Secretary's route or by Norman Fowler's, we really must act on the over-provision.

  My preference is for the Chief Secretary's route, because I judge it easier to win that way in the House. But win we must: that is the key point.

Morgaret O'Mora

for (G.H.)
21 February 1983
(approved by the Clancellor and Lynial
in Ci, adding)

Sir A Rawlinson
Date: 21 February 1983

CHIEF SECRETARY

School v. Marin i hyri v asyrtet. In commer. cc Chancellor of the Exchequer ---Financial Secretary **Economic Secretary** Minister of State(C) Minister of State(R) Sir Douglas Wass Mr Burns Mr Littler Mr Middleton Mr Bailey Mr Wilding Mr Mountfield Mr H Evans Mr Lovell Mr Monger Mr Burgner Mr Moore Mr Kemp Mr Cassell Mr Hart Mr Kelly Mr Ridley

Mr Harris

#### **BUDGET: PUBLIC EXPENDITURE**

This minute is to give an updated assessment of the public expenditure aspects of the Budget.

- 2. It assumes that the announced policy concerning adjustment of the social security uprating is sustained. You are discussing this today. To hold the policy here is especially important for 1984-85 and later years, where the amounts at stake are over £500m a year, but any weakening would also affect 1983-84 and make necessary a reassessment of what new spending can be afforded in the Budget.
- 3. Since I last reported (my minute of 7 February), things have become tighter. Some new threats have appeared for the Contingency Reserve. On the assumption, which is reasonable, that these will not all materialise, or not fully, I believe that the Budget expenditure decisions so far emerging can still be held, just, within the general framework intended. But there is no room for significant further additions. It would be more comfortable if the Budget public expenditure bill were reduced by dropping one of the bigger items.
- 4. There are powerful reasons for sticking to the intention that Budget decisions to add to public expenditure on certain programmes should be charged to the Contingency Reserve. To be able to say that these additions will thus be contained within the planning total

already announced will minimise damage to discipline within Whitehall, and minimise the political and market risks of criticism that the claim to have public expenditure under control is being eroded less than two months after the White Paper.

- 5. We have been saying that up to £350m of the Reserve for 1983-84 might be committed for Budget measures, of which anything over £100m must be regarded as reducing forecast shortfall and thus be scored against the fiscal adjustment. The current Budget proposals to be charged to the Reserve add to £344m. So we are at present just within the £350m.
- 6. The calculation is as follows. The small "caring" items are omitted from the table because they can be covered, along with the "sweeteners", within the £70m by which we have reduced to £180m net the £250m gross saving from the social security adjustment The other items are:

A 3	£m
Child benefit	90 6640
Employment measures Now Jerons? Whe phroms?	120 (latest estimate;
	revised down)
Construction	85
Innovation	44
Enterprise	5
Motorda	
Every him?	344

- Reserve are increasing. We now have foreseen threats amounting to £735m. There will certainly be some bids not now foreseeable coming forward during the year. In order to have room for £350m from the Budget we now have to rely on some of the foreseen threats disappearing, or taking a form which removes them from the Reserve, or the nationalised industries taking less than the £500m PE thinks it necessary to allow.
- 8. Appendix 1 shows the latest list of threats. Significant changes since the last report are the possible loan to Yugoslavia shifting into 1983-84, and £140m for overseas students grants as a result of a Court judgment as to eligibility. (This however needs further examination as to whether there is a Government decision involved which brings it into the Reserve.)
- 9. The planning total for 1983-84 will also be affected by estimating changes not charged to the Reserve resulting from revised economic assumptions. Happily the net result of these estimating changes looks to be insignificant. Additions resulting from an increase

in the foreseen number of unemployed are offset by decreases in certain demand led services as a result of lower inflation.

10. We should also consider the impact of Budget measures on later years. Apart from the social security adjustment the important item here is child benefit, which has a much bigger full year cost than in 1983-84. The total addition in 1984-85 from the Budget public expenditure decisions listed in paragraph 5 is put at about £450m. This can and will be charged against the £3000m provisional reserve, but reduces the room for manoeuvre in the 1983 Survey.

A K RAWLINSON



## **CONTINGENCY RESERVE 1983-84**

The Contingency Reserve for 1983-84 in the White Paper is set at £1500 million.

2. Apart from the nationalised industries the main threats foreseen at present, apart from Budget measures, are:

T. 3		£ million
Indu (i)	Stry Finance for BL	150
(ii)	Launch aid Various airframe and aero engine projects for which there is currently no PES provision.	50
Defe (iii)	Armed Forces pay To allow for possiblity of acceptance of AFPRB recommendations higher than 3½ per cent. But some underspending is possible on defence budget in 1983-84, so that an amount of this size could be absorbable unless something unexpected happens to the exchange rate or to inflation.	70
Heal		
(iv)	Restoration of DDRB abatement  Left on one side in PES discussion. Could be difficult to resist. Migl be some offsetting savings.	45 nt
(v)	Pharmacists' profits	10
Hom	e Office	
(vi)	Police pay	25
(vii)	Enhanced civil defence planning.	15
Trea	sury	
	Indemnities to Bank of England for support to Mexico and Brazil	135
FCO	•	
(ix)	UK contributions to peace-keeping force in Namibia.  Contingent on events. Probability may be small.	20
(x)	Overseas students fees: Agreed package Court judgment about eligibility.	5 140
(xi)	Loan to Yugoslavia	40
Publi	ic services pay	
(xii)	If increases exceed 3½% but are less than say 4½%, they should be containable, but some small departments may be in difficulty: say	10
Othe	<u>r</u>	
(xiii)	Including territoral consequentials  TOTAL	20 735

- 3. Some of these items may not materialise. But further threats not included above must be mentioned:
  - a) If public services pay increases were more than say 4½%, containment would be difficult generally. Each 1% represents about £50m.
  - b) Failure to hold the decision to recover the overshoot on national insurance benefits would cost £180m if the sweeteners were not conceded, £250m if the sweeteners were conceded as well.
  - c) Nothing is included for petrochemicals, or for energy prices.





Treasury Chambers, Parliament Street, SWIP 3AG 01-233 3000

21 February 1983

The Rt Hon Nigel Lawson, Esq, MP Secretary of State for Energy

Dr. Mgi

NORTH SEA FISCAL REGIME

I have been considering your letter of 4 February.

My proposal on APRT would be to accelerate phase out by commencing the 15% rate from 1 July 1983 and otherwise leaving the timetable as previously discussed (20% 1 January to 30 June 1983, 15% 1 July 1983 to 31 December 1984, 10% 1 January to 31 December 1985, 5% 1 January to 31 December 1986, and nil thereafter). This would produce a total oil tax package (excluding the Consultative Document proposals about which John Wakeham wrote to you on 4 February) costing an average of rather over £200m a year over the next few years. The cost in 1983/84 would be £90m viz £50m APRT plus £40m appraisal relief.

I note you propose advancement by a full year and feel that the minimum cost in 1983/84 should be around £200m. As you appreciate I have to look at what we propose on the North Sea against the background of the overall budget arithmetic and in the light of the priorities we discussed in Cabinet the other week. I think the total amount I have in mind in terms of an immediate improvement to company cash flow is about right. What will be of most interest to the industry - apart of course from the valuable future field concessions - is the average amount of cash flow improvement over the next few years and this, as I have said, would be over £200m a year.

I have also thought further about the commencement date for "new field" status. I explained at the meeting that I do have difficulties about backdating this to 1 April 1982. Although the cost is deferred to the late 1980's it is substantial (some £280m). I am not totally convinced that this would be really justified for fields which are already firmly going ahead. Nevertheless, if it were sufficient to bring us together on the package as a whole, I would be prepared to concede backdating to



1 April 1982 provided you do not press for phasing out of royalties on existing fields and accept the broad pattern of phasing out of APRT I have outlined. (I may need to look at the detailed profile of phase out as my Budget as a whole takes shape in the light of the latest forecasts.)

This would also be on the basis that we can reach agreement on the two subsidiary issues to be settled - the consultative document proposals on which John Wakeham has written to you and which would raise the net cost of the package to £100m and the question of whether "new field" treatment for royalties and PRT oil allowances should extend to onshore and Southern Basin fields. I understand our officials will be putting up a paper shortly on this question.

I I

GEOFFREY HOWE

#### BUDGET CONFIDENTIAL



# NOTE OF A MEETING ON TUESDAY 1 MARCH, 1983 AT 3.00PM IN THE CHANCELLOR'S ROOM HM TREASURY.

Present: Chancellor of the Exchequer Chief Secretary Financial Secretary Economic Secretary Minister of State (C) Minister of State (R) Mr Middleton Mr Cassell Mr Kemp Mr Moore Mr Kerr Mr Robson Mr Green Mr Isaac Mr Blythe Inland Revenue Mr Beighton Mr Taylor-Thompson) Mr Battishill Mr O'Leary

#### MINOR FISCAL ISSUES

The meeting discussed the items set out in Mr Isaac's minute of 25 February ("Fairness in Taxation") and those set out in Mr Kerr's minute of 25 February.

#### 1. Group relief: BL Device

It was agreed that action should be taken to stop this avoidance device.

#### Employer's Scholarships

It was noted that the Department of Education had not yet replied to the Chancellor's letter. It was agreed that it was possible to envisage a fall-back position whereby the run-out date for existing beneficiaries would be put back to September 1984.

#### BUDGET CONFIDENTIAL



## 2. Marks and Spencers Device: Directors 'Houses

It was agreed that action should be taken to stop this device.

#### 3. Double £25,000 device

It was agreed that action should be taken on this only if the mortgage interest relief ceiling were raised.

# 4. Threshold for benefits in kind and the official rate for beneficial loans.

It was agreed that there was no need for change or mention in the Budget speech.

## 5. Car fuel and petrol scales for 1984/5

There was some discussion of the appropriate rise in the scale in 1984/5. It was noted that they were still far from reflecting the real value of the benefit. The Chancellor thought that the lower rate of inflation should be reflected in a lower rise in the scale. He would be grateful if the Inland Revenue could work out a scale based on a 14 to 15 per cent increase. The Chancellor thought that for the longer term it would be worth having a factfinding study to square outside views on the value of these perks.

### 6. Capital allowances on cars

The Chancellor did not think there was a case for any change on this.

# 7. Easement of potential double charge on company cars The Chancellor did not feel that there was a space in the finance bill for this.

# 8. Second-hand bonds Action on this should go ahead as already agreed.





## 9. DLT disposals of development land by non-residents

Mr Beighton explained that the Inland Revenue had been consulting the Law Society and the Royal Society of Chartered Surveyors. While the Law Society had responded helpfully, the latter put up an alternative scheme. There had not yet been time to study it. The <u>Chancellor</u> asked the Minister of State (R) to reconsider in the light of the Chartered Surveyor's comments.

#### 10. CGT: Non-resident trusts

It was agreed that action should be taken to stop this loophole.

#### 11. Taxation of international business

The <u>Chancellor</u> would consider further when he had seen the Minister of State's views on Mr Green and Mr Taylor-Thompson's submission.

- 12. Denial of stock relief to commodity and bullion dealers

  The Chancellor had already agreed to drop this item.
- 13. Denial of stock relief on payments of account

  The Chancellor had already agreed to drop this item.

#### 14. Trustee Savings Bank

It was noted that a virtual undertaking had been given to the TSBs to give them corporate status. Some doubt was expressed about the speed at which the costs would come through. Mr Battishill was asked to look again at the arithmetic, particularly for 1984/5.

15. Mortgage interest relief ceiling
This was under discussion.

#### BUDGET CONFIDENTIAL



16. Job relation mortgage interest relief for the self-employed.

It was agreed that this should be included in the Budget.

#### 17. Interest relief for employee buy-outs

The Chancellor agreed that this item should be included in the small firms and enterprise package, although he noted that he would want to look at the shape of the packages before final inclusion in the Budget.

#### 18. Employee share schemes

The Chancellor thought that it would be sufficient to extend the instalment period from three to five years. He was not attracted by charging only 75 per cent of the gained tax.

#### 19. Capital transfer tax

The minor items were agreed. On the scale and the relieb the Chancellor said he would want to look at that again in the context of the overall shape of the Budget.

#### 20. Net of tax paytables

This is not a matter for legislation. The Inland Revenue would be discussing further with the Financial Secretary what might be included in a Ministerial speech in the Finance Billdebate.

#### 21. Schedule D/Schedule E

The Financial Secretary noted that there was pressure from No 10 for a response. He was not satisfied with the answers come up with so far. And he did not think No 10 would be satisfied. He thought there was a case for a leaflet clarifying the position which was very unclear. The Chancellor noted No 10 should be informed of the problem.

/He would be

#### BUDGET CONFIDENTIAL



He would be grateful if the Financial Secretary could provide a suitable draft.

#### 22. ACT limits on loans

The Chancellor did not see any attraction in changing this limit.

Tax treatment of interest paid by companies to non-residents

The Chancellor awaited the Inland Revenue's submission

reflecting the outcome of consultation.

# 24. Small industrial workshops - extension of 2,500 sq ft limit until March 1985

It was agreed that the deadline should not be extended. The <u>FST</u> withdrew his suggestion that the average for a conversion should be raised to 1,750 sq ft after <u>Mr Battishill</u> explained that the average size of such workshops was 200 sq ft.

## 25. Stock relief: Housebuilders part exchange schemes

It was agreed that stock relief should be extended to houses taken in part exchange by housebuilders along the lines set out in paragraph 6 of Mr McConnachie's minute of 25 February.

#### 26. Stamp duty, selective reform package

The Chancellor said that his inclination was <u>against</u> seeking out selective measures from the stamp duty consultative document for inclusion in the Budget speech. He asked the Inland Revenue to look at a possible workable scheme for a transition from the slab to a slice system.

#### 27. Treatment of rental income

The Chancellor was not enthused by the prospect of a change in the tax treatment of rental income which would throw up / a whole range of

#### BUDGET CONFIDENTIAL



a whole range of problems on the investment income surcharge. Other measures in the tourism package would be looked at subsequently.

#### Director's PAYE Tax

Mr Isaac mentioned that Lord Keith had not made any specific recommendations on this. It was felt that measures should be taken straight away to stop this device.

JR

JILL RUTTER 2 March 1983

Distribution:

Those Present

Sir D Wass

Sir Lawrence Airey - IR





CH/EX REF NO 13(83) 9 COPY NO 3 OF 5 COPIES

Treasury Chambers, Parliament Street, SWIP 3AG 01-233 3000

PRIME MINISTER

#### BUDGET ARITHMETIC

A brief note on the Budget arithmetic may be useful before today's meeting on social security matters.

- 2. As you know, I envisage that in the Budget:-
  - (a) Most specific duties would be fully revalorised.
  - (b) For industry there should be a further ½ per cent NIS cut from August, some concessions (which I am still discussing with Nigel Lawson) on the North Sea oil regime, and some movement on Corporation Tax.
  - (c) For individuals I envisage a major increase in the thresholds perhaps 8½ percentage points, over Rooker-Wise (5.4 per cent), for all bands and rates. I also hope to increase child benefit substantially hopefully taking it back to its level in April 1979
  - (d) I am also putting together a series of lesser measures to assist enterprise and small firms, technology and innovation, oonstruction, and charities - including a major (but not inexpensive) simplification of the Business Start-Up Scheme.
- 3. The PSBR cost of the Budget measures in 1983-84 is of the order of  $\pounds 1.6$  billion, to  $\pounds 1.9$  billion. The comparable costs for 1984-85 are about  $\pounds 1.9$  billion to  $\pounds 2.4$  billion.

/These



- 4. These figures have to be seen against our present estimate which may contract of "fiscal adjustments" that is, room for manoeuvre of £2 billion for 1983-84 and between £2.5 and £3 billion for 1984-85. If this week's forecast narrows the room for manoeuvre (and it looks likely to do so), I would be driven to the lower figures in paragraph 3 above, and might if necessary have to pare down some of the measures described in paragraph 2 above not least because we must be able to show a reasonable "fiscal adjustment" remaining for 1984-85. But I would hope that the main measures would stand, for they constitute an effective package, split almost exactly equally between businesses and persons (taking into account measures announced in the Autumn), and would be seen as politically helpful while also continuing our prudent monetary and fiscal policies. (There would be a continued reduction in planned borrowing.)
- 5. But overhanging all this is the question of the social security over-provision. The amount at stake here amounts to some £180 million in 1983-84 and £530 million in 1984-85. If we were to have to drop all action to deal with the over-provision, and also to proceed with some of the attractive concessions which we have been considering, with Norman Fowler, the figures would rise to £250 million in 1983-84 and £725 million in 1984-85.
- 6. You will see that these amounts would have a very serious effect on the Budget arithmetic. If the fiscal adjustment does have to be revised downwards in response to the latest forecasts, some of the key paragraph 2 measures would have to be dropped. Even if no revision proves necessary, following the forecast, we would still be left with a derisory, or negative, fiscal adjustment for 1984-85. Moreover, the public expenditure position, particularly for 1984-85, would be particularly difficult.

#### 7. In short:-

(a) If the forecast turns against us we shall have to keep the cost of our Budget measures to the lower figures in paragraph 3 (or even lower), which means omitting some attractive measures.

#### BUDGET SECRET



- (b) If in addition we were to drop action on social security over-provision, the result would be a most unattractive Budget: a relatively small amount of reliefs etc, with (certainly in the second year) the social security beneficiaries taking a very large part, leaving relatively little for the rest of the personal sector and for industry.
- 8. It follows that, whether we proceed by the Chief Secretary's route or by Norman Fowler's, we really must act on the over-provision.

  My preference is for the Chief Secretary's route, because I judge it easier to win that way in the House. But win we must: that is the key point.

Margaret O'Mova

for (G.H.)
21 February 1983

(approved by the Clancellor and Kyrick
in his addina)





FROM: MISS M O'MARA DATE: 14 February 1983

cc Mr Kemp
Mr Mackellar
Mr Corcoran
Miss Young
Mr Ridley
Mr Harris

MR FRENCH

## CPC CITY FORUM ON THE BUDGET

The Chancellor has seen your minute of 7 November and is in principle happy to speak to the CPC City Forum but he has noted that the 11 April date you have suggested immediately precedes his speech to the Westminster Chamber of Commerce on 12 April. Perhaps the timing could be reconsidered at the next meeting of the Speech Committee.

Mom

MISS M O'MARA